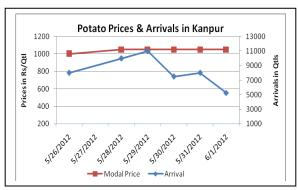
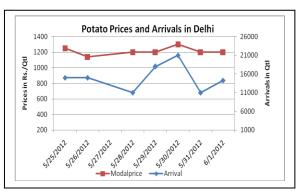
1st June, 2012

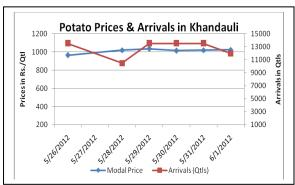
Potato Fundamentals:

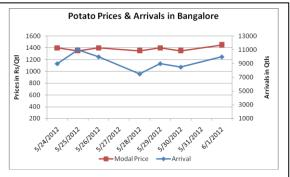
- In Delhi after one week potato from different parts of Himanchal Pradesh and Uttarakhand will be in market
- In Sambhal (U.P) there are 15-16 cold storages from where sugar free potato is highly demanded.
- Indore which produces high quantity of potato doesn't demand from outside because its cold storage is sufficient for them
- As per the trader from Khaundali prices are supposed to rise in next week as because of less supply in market. Demand from Bangalore and Belgaum is not much because their local produced potato is in market.

Potato Prices & Arrivals in Producing & Consumption Centers









(Source: Agriwatch)

Potato Prices & Arrivals in UP Mandis as on 1/6/2012

Mandi	Agra	Khandauli	Aligarh	Sadabad	Shikhohabad	Kanpur	Farrukhabad
Price (in QtI)	800-1000	1000-1050	950- 1000	625-650	-	1000-1100	900-1100
Arrivals (in Qtl)	300	12000	400	6000	-	7500	NA

Potato Prices & Arrivals in UP Mandis as on 30/5/2012

Mandi	Agra	Khandauli	Aligarh	Sadabad	Shikhohabad	Kanpur	Farrukhabad
Price (in Qtl)	950-1050	1000-1030	1000- 1200	625-650	940-1080	1000-1100	980-1100
Arrivals (in Qtl)	600	13500	400	5000	350	8000	NA

(Source: Agriwatch)





Market Intelligence System

Daily Potato Report

1st June, 2012

Potato Futures Prices at MCX as on 1st June 2012

Symbol	Exchange	Delivery Center	Expiry Date	Today's Close Price	Prev Close Price	Net Change	Today's Open Interest	Previous Day Open Interest	Change
									-
POTATO	MCX	Agra	15-Jun-12	1055.7	1060.1	-4.4	11130	12960	1830.00
POTATO	MCX	Agra	14-Jul-12	1102	1096.2	5.8	12180	11940	240.00
POTATOTRWR	MCX	Tarkeshwar	15-Jun-12	925	930	-5	8100	8040	60.00
POTATOTRWR	MCX	Tarkeshwar	14-Jul-12	963	969.7	-3.7	4530	4530	0.00
									-
					Total			37470	1530.00

Potato Futures Prices at NCDEX as on 1st June 2012

Symbol	Exchange	Delivery Center	Expiry Date	Today's Close Price	Prev Close Price	Net Change	Today's Open Interest	Previous Day Open Interest	Change
POTATO	NCDEX	Agra	20-Jun-12	965	978.2	-13.20	3120	3420	-300
POTATO	NCDEX	Agra	20-Jul-12	1045	1048	-3.00	2805	2820	-15
					Total			6240	-315

Technical Analysis - Potato- June Contract at MCX







Potato Prices of Fresh Variety – Mandi vs. Retail as on 31st May 2012

S. No.	Centre Name	Mandi Min Price (Rs/Qtl)	Mandi Max Price (Rs/Qtl)	Mandi Avg. Price (Rs/Qtl)	Arrival (MT.)	Retail Price (Rs/Qtl)
1	AGRA	1035	1175	1110	90	1600
2	AHMEDABAD	800	1150	900	189	1300
3	AMRITSAR	1100	1200	1150	30	1500
4	BARAUT	1100	1200	1150	18	1500
5	CHANDIGARH	900	1100	1000	75	1500
6	CHENNAI	1300	1500	1400	250	2000
7	DELHI	960	1200	1080	1020	1400
9	GANGATOK	1400	1600	1500	4	1700
10	JAIPUR	800	900	855	80	1400
11	LUCKNOW	1000	1200	1100	30	1400
12	NAGPUR	1125	1250	1188	250	1800
13	PUNE	1400	1600	1500	475	1800
14	RANCHI	850	1020	990	210	1300
15	SRINAGAR	1180	1350	1300	90	1800
16	SURAT	900	1100	1000	130	1600
17	TRIVENDRUM	2000	2500	2300	18	2800

(Source: NHB)

Disclaimer

The information contained in this document has been compiled by Agriwatch from sources believed to be reliable, such as NHB, Agmarknet, etc. and directly from traders in mandis. However, users of this data are requested to use the information with due caution and crosscheck with other sources. This document is not, and should not be construed as an offer to sell or buy any commodities. This document may not be reproduced, distributed or published without the express consent of SFAC



