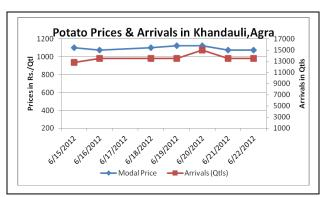
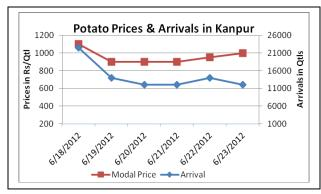
25 June, 2012

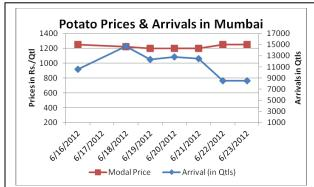
Potato Fundamentals

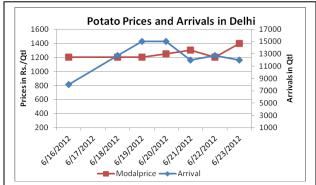
- In Hasan district of Karnataka, delay in rain has withered around 50% of sown area. Farmers were optimistic about this year crop and had purchased seeds around Rs. 1300/Qtl for which they had paid Rs. 600-700/Qtl last year. This is also supporting prices to increase further in UP, W Bengal and Punjab.
- In Agra total release from cold storage is 18-20% till now, last year which was 25-30%. As per the trader, this year the cold storages were filled by 80% only.
- In khaundali (U.P) only 20% potato has released from cold storage. In last few days daily release from cold storages has increased by 10% as prices have increased.
- Last year in Khaundali (U.P) the average release from cold storages at this particular time period was 300-400 trucks/ day, which has decreased to 125 trucks per day.
- In Begusarai (Bihar) this year the production was 15% less compare to last year. Till now 15% of potato is released from the cold storage. In last few days, flow of release from cold storage has increased because of high realization at Rs. 1200/ quintal and is expected to increase further.

Potato Prices & Arrivals in Producing & Consumption Centers









Potato Prices & Arrivals in UP Mandi as on 23/6/2012

Mandi	Agra	Khandauli	Aligarh	Sadabad	Shikhohabad	Kanpur	Farrukhabad
Price (in QtI)	900-1100	1050-1100	900	650-750	1000-1050	800-1200	1000-1050
Arrivals (in Qtl)	400	13500	400	9000	300	12000	3000

Potato Prices & Arrivals in UP Mandi as on 22/6/2012

Mandi	Agra	Khandauli	Aligarh	Sadabad	Shikhohabad	Kanpur	Farrukhabad
Price (in Qtl)	800-1000	1050-1100	900- 950	650-700	960-1080	800-1000	1000-1150
Arrivals (in Qtl)	450	13500	500	8000	300	12000	3750

(Source: AGRIWATCH)





Market Intelligence System

Daily Potato Report

25 June, 2012

Potato Futures Prices at MCX as on 23rd June 2012

Symbol	Exchange	Delivery Center	Expiry Date	Today's Close Price	Prev Close Price	Net Change	Today's Open Interest	Previous Day Open Interest	Change
POTATO	MCX	Agra	14-Jul-12	1171.3	1163.5	7.80	15450	15900	-450.00
			14-Aug-						
POTATO	MCX	Agra	12	1286.3	1270	16.30	21600	20730	870.00
POTATOTRWR	MCX	Tarkeshwar	14-Jul-12	1061.6	1046	15.60	4410	4530	-120.00
			14-Aug-						
POTATOTRWR	MCX	Tarkeshwar	12	1117.9	1098	19.90	3630	3240	390.00
					Total			44400	690.00

Potato Futures Prices at NCDEX as on 23rd June 2012

Symbol	Exchange	Delivery Center	Expiry Date	Today's Close Price	Prev Close Price	Net Change	Today's Open Interest	Previous Day Open Interest	Change
POTATO	NCDEX	Agra	20-Jul-12	1120.2	1118	2.20	4500	4620	-120
POTATO	NCDEX	Agra	17-Aug	1224.9	1209	15.90	3660	3540	120
					Total			8160	0

Technical Analysis - Potato- July Contract at MCX







Market Intelligence System

Daily Potato Report

25 June, 2012

Potato Prices in major markets – Mandi vs. Retail as on 22th June 2012

Centre	Min. Price	Max. Price	Model Price	Arrival	Retail Price
Name	(Rs/QtI)	(Rs/QtI)	(Rs/QtI)	(MT.)	(Rs/QtI)
ABOHAR	850	1040	945	108	1500
AGRA	900	1100	950	190	1500
BANGALORE	1400	1600	1500	342	2200
BARAUT	1200	1300	1250	17	1600
BHOPAL	1150	1250	1200	80	1400
CHANDIGARH	1000	1250	1125	80	1600
CHENNAI	1600	1800	1700	220	2400
DEHRADUN	742	888	853	76	1500
DELHI	1400	1750	1600	777	1900
GANGATOK	1200	1600	1400	2	1700
GUWAHATI	1150	1250	1200	140	1600
HYDERABAD	1200	1400	1300	39	1700
JAIPUR	800	900	855	330	1400
JAMMU	1200	1300	1250	54	1500
KANPUR	900	1100	1000	1650	1500
KOLKATA	1137	1151	1147	433	1300
LUCKNOW	1100	1250	1175	27	1600
MUMBAI	1100	1400	1250	848	1800
NASIK	1300	1600	1520	40	2150
PATNA	1050	1200	1125	48	1500
PUNE	1200	1350	1275	531	1500
RAIPUR	1150	1300	1200	21	1600
RANCHI	1185	1300	1275	218	1500
SHIMLA	1500	1700	1600	20	2000
SRINAGAR	1300	1450	1350	60	1800
SURAT	1200	1300	1250	200	2000
TRIVENDRUM	1800	2000	1900	22	2500

(Source: NHB)

Disclaimer

The information contained in this document has been compiled by Agriwatch from sources believed to be reliable, such as NHB, Agmarknet, etc. and directly from traders in mandis. However, users of this data are requested to use the information with due caution and crosscheck with other sources. This document is not, and should not be construed as an offer to sell or buy any commodities. This document may not be reproduced, distributed or published without the express consent of SFAC



