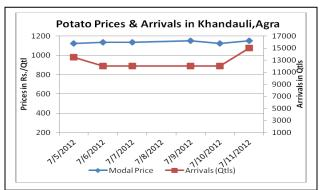
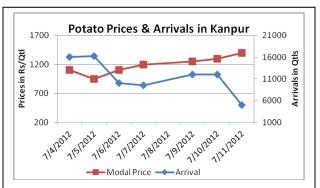
12 July, 2012

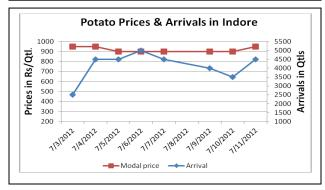
Potato Fundamentals

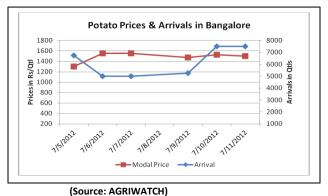
- In Kanpur mandi prices are continuously rising and market is strengthening. So the traders have hoarded the potato in cold storages in hope of increase in prices. Yesterday the total arrival fell from 12000 to 5000 Qtl.
- As per the trader from Indore both arrival and prices may gain further as increased prices of green vegetables will give support. Today arrivals have increased from 3500 to 4500 Qtl and the prices also increased by Rs 50 /qtl.
- Traders in Bangalore mandi expect this year wholesale potato prices could cross Rs. 1800 due to supply demand mismatch. Again, Karnataka has less hope from Hassan crop this year which will further fuel prices. Wholesale prices are already hovering near Rs 1600/Qtl retail prices are near Rs. 2100/Qtl
- As per news reports, Agri Ministry keeping close watch on potato and onion prices and sought total storage information along with stocks of potato with processing industries.

Potato Prices & Arrivals in Producing & Consumption Centers









Potato Prices & Arrivals in UP Mandi as on 11/7/2012

Khandauli Farrukhabad Mandi Sirsa Ganj Kanpur Jalandhar Indore Bangalore 1300-1100-600-1300 1400-1600 1050-1200 1150-1250 950-1100 Price (in Qtl) 1200 1500 15000 1800 4500 5000 800 4500 7500 Arrivals (in Qtl)

Potato Prices & Arrivals in UP Mandi as on 10/7/2012

Mandi	Khandauli Agra	Farrukhabad	Sirsa Ganj	Kanpur	Jalandhar	Indore	Bangalore
Price (in Qtl)	1100-1150	1050-1200	1150-1240	1200-1400	950-1100	600-1200	1350-1700
Arrivals (in Qtl)	12000	1800	4500	12000	800	3500	7500

(Source: AGRIWATCH)





Potato Futures Prices at MCX as on 11th July 2012

								Previous	
				Today's	Prev		Today's	Day	
		Delivery		Close	Close	Net	Open	Open	
Symbol	Exchange	Center	Expiry Date	Price	Price	Change	Interest	Interest	Change
POTATO	MCX	Agra	14-Jul-12	1186	1185	1.00	3270	3600	-330.00
POTATO	MCX	Agra	14-Aug-12	1301	1299.1	1.90	21420	22980	-1560.00
POTATO	MCX	Agra	15-Sep-12	1405.1	1394.9	10.20	17010	17610	-600.00
POTATOTRWR	MCX	Tarkeshwar	14-Jul-12	994	1018.9	-24.90	2130	2160	-30.00
POTATOTRWR	MCX	Tarkeshwar	14-Aug-12	1091.9	1093	-1.10	5760	5790	-30.00
POTATOTRWR	MCX	Tarkeshwar	15-Sep-12	1158.3	1157.1	1.20	13350	12750	600.00
					Total		62940	64890	-1950.00

Potato Futures Prices at NCDEX as on 11th July 2012

Symbol	Exchange	Delivery Center	Expiry Date	Today's Close Price	Prev Close Price	Net Change	Today's Open Interest	Previous Day Open Interest	Change
POTATO	NCDEX	Agra	20-Jul-12	1101	1105	-4.00	1350	1425	-75
POTATO	NCDEX	Agra	17-Aug	1236	1234	2.00	3765	3945	-180
POTATO	NCDEX	Agra	20-Sep	1344.8	1331	13.80	4395	4485	-90
					Total		9510	9855	-345.00

Technical Analysis - Potato- August Contract at MCX







Market Intelligence System

Daily Potato Report

12 July, 2012

Potato Prices in major markets - Mandi vs. Retail as on 11th July 2012

Centre	Min. Price	Max. Price	Model Price	Arrival	Retail Price	
Name	(Rs/QtI)	(Rs/QtI)	(Rs/QtI)	(MT.)	(Rs/QtI)	
AGRA	1050	1170	1110	160	1800	
AHMEDABAD	950	1250	1100	176	1500	
AMRITSAR	850	1000	950	22	1500	
BARAUT	1200	1300	1250	18	1600	
BHOPAL	1100	1300	1200	60	1600	
CHANDIGARH	969	1156	1063	80	1500	
CHENNAI	1600	1800	1700	200	2400	
DEHRADUN	1215	1384	1232	30	2000	
GANGATOK	1400	1800	1600	4	1800	
GUWAHATI	1450	1500	1470	150	1800	
JAIPUR	1000	1100	1060	280	1600	
JAMMU	1100	1200	1150	54	1500	
KANPUR	800	1000	900	1020	1500	
LUCKNOW	1100	1300	1200	35	1600	
NAGPUR	1250	1400	1325	230	1800	
NASIK	1200	1300	1260	50	1500	
PATNA	1150	1250	1200	60	1800	
PUNE	1300	1550	1400	470	1700	
RAIPUR	1200	1400	1340	27	2000	
RANCHI	1260	1380	1365	250	1600	
SHIMLA	1500	1600	1550	21	2400	
SRINAGAR	1000	1200	1100	80	1500	
SRINAGAR	1100	1300	1200	100	1500	
SURAT	1100	1300	1200	210	2200	
TRIVENDRUM	2000	2200	2100	18	2700	

(Source: NHB)

Disclaimer

The information contained in this document has been compiled by Agriwatch from sources believed to be reliable, such as NHB, Agmarknet, etc. and directly from traders in mandis. However, users of this data are requested to use the information with due caution and crosscheck with other sources. This document is not, and should not be construed as an offer to sell or buy any commodities. This document may not be reproduced, distributed or published without the express consent of SFAC



