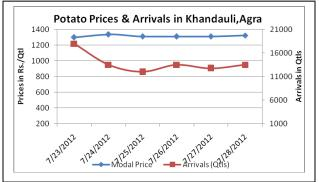
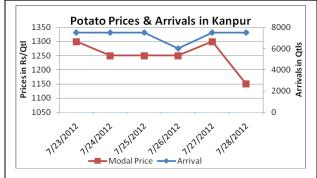
30 July, 2012

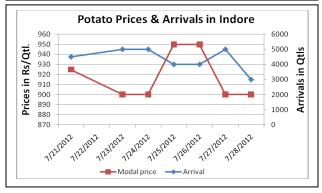
Potato Fundamentals

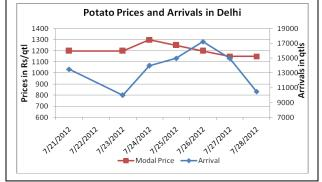
- In Aligarh (U.P), 50 % potato has been released compared to only 30% at this time last year. Prices and release from cold storages are steady for the last 3-4 days. Traders are expecting an increase in both prices and arrivals after 'Janmashtami' festival.
- In Khandauli (U.P), cold storages were filled to 80% of their capacities. Till now 32% is released from cold storages. As per traders, farmers are not releasing their potatoes from cold storages because they are expecting prices to rise above current level of Rs 1800/ quintal.
- In Samastipur (Bihar), till now 30% potato has been released from cold storages whereas last year 10% was released at this time. Prices are likely to increase further because this year release from cold storage is high compared to last year.
- As per a trader, prices in Hathras (U.P) may fall because farmers/traders have stocked potato in cold storages in hopes of high prices in the future but a sudden oversupply due to offloading is possible and may lead to lower prices

Potato Prices & Arrivals in Producing & Consumption Centers









(Source: AGRIWATCH)

Potato Prices & Arrivals in UP Mandi as on 28/7/2012

Mandi	Khandauli	Farrukhabad	Sirsa Ganj	Kanpur	Jalandhar	Indore	Bangalore
Price (in QtI)	1300-1350	1250-1350	1350-1400	1000-1300	800-1000	500-1300	1500-1800
Arrivals (in Qtl)	13500	2000	6750	7500	1000	3000	9000

Potato Prices & Arrivals in UP Mandi as on 27/7/2012

Mandi	Khandauli	Farrukhabad	Sirsa Ganj	Kanpur	Jalandhar	Indore	Bangalore
Price (in QtI)	1300-1325	1150-1250	1300-1400	1200-1400	800-1000	500-1300	1400-1800
Arrivals (in Qtl)	12750	2700	7500	7500	1000	5000	9000

(Source: AGRIWATCH)





Market Intelligence System

Daily Potato Report

30 July, 2012

Potato Futures Prices at MCX as on 28th July 2012

Symbol	Exchange	Expiry Date	Today's Close Price	Previous Close Price	Net Change	Today's Open Interest	Previous Day Open Interest	Change
РОТАТО	MCX	14-Aug-12	1329.7	1330.9	-1.20	12900	13290	-390
РОТАТО	MCX	15-Sep-12	1400.2	1401.6	-1.40	16950	17040	-90
POTATO	MCX	15-Oct-12	1501.8	1502.8	-1.00	5220	5250	-30
POTATOTRWR	MCX	14-Aug-12	1013.8	1007.5	6.30	6600	6630	-30
POTATOTRWR	MCX	15-Sep-12	1130.6	1117	13.60	11340	11850	-510
POTATOTRWR	MCX	16-Oct-12	1218.6	1203	15.60	4290	3360	930
				Total		57300	57420	-120

Potato Futures Prices at NCDEX as on 28th July 2012

Symbol	Exchange	Expiry Date	Today's Close Price	Previous Close Price	Net Change	Today's Open Interest	Previous Day Open Interest	Change
РОТАТО	NCDEX	17-Aug	1268	1260	8.00	1680	1695	-15
РОТАТО	NCDEX	20-Sep	1366	1364	2.00	4095	4035	60
				Total		5775	5730	45

Technical Analysis - Potato- August Contract at MCX







Potato Prices in major markets – Mandi vs. Retail as on 28th July 2012

Centre Name	Min. Price (Rs/Qtl)	Max. Price (Rs/Qtl)	Modal Price (Rs/Qtl)	Arrival (MT.)	Retail Price (Rs/Qtl)
AGRA	1100	1200	1150	150	1800
BHOPAL	1300	1500	1400	80	1600
BHUBANESHWAR	1100	1150	1125	650	1400
CHANDIGARH	900	1200	1050	70	1600
CHENNAI	1800	2000	1900	220	2600
GANGATOK	1400	1800	1600	3	2000
GUWAHATI	1420	1540	1530	140	2000
JAIPUR	950	1050	1005	320	1500
JAMMU	1100	1200	1150	63	1500
LUCKNOW	1150	1300	1225	42	1800
NAGPUR	1375	1525	1450	260	2000
PATNA	1125	1225	1175	30	1800
RAIPUR	1200	1450	1350	23	2000
RANCHI	1270	1340	1318	250	1600
SHIMLA	1900	2100	2000	15	2500
SRINAGAR	1150	1300	1250	70	1500

(Source: NHB)

Disclaimer

The information contained in this document has been compiled by Agriwatch from sources believed to be reliable, such as NHB, Agmarknet, etc. and directly from traders in mandis. However, users of this data are requested to use the information with due caution and crosscheck with other sources. This document is not, and should not be construed as an offer to sell or buy any commodities. This document may not be reproduced, distributed or published without the express consent of SFAC



