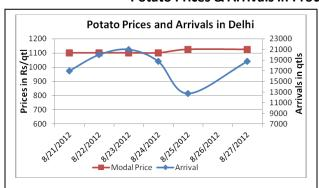
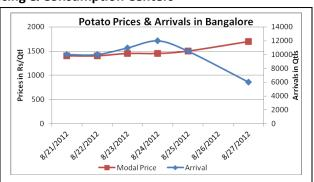
28 August, 2012

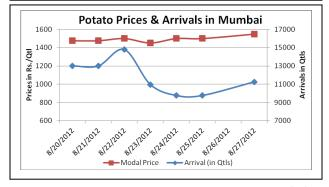
#### **Potato Fundamentals:**

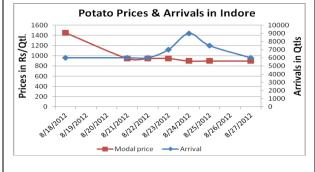
- In West Bengal, approximately 49%-51% potato has been released compared to last year 39% at this time. According to trade sources, released from cold storages have increased because supply outside the state has banned and farmers don't want to take risk of further drop down in prices.
- According to trade sources, the State government of West Bengal has decided to allow the supply of
  potatoes outside the state after October. The reason is that new crop starts coming from November
  month, so scarcity of potato will not be within the state at that time.
- In Indore, locally produced potato is coming in market. According to trade sources, prices are range bounded between Rs 750 to Rs 850 from last few days. Further prices are expected to remain stable for next few days.
- In Bangalore, arrivals are continuously decreasing because supply of Potato from U.P region is not continuous due to heavy rainfall. At present, U.P and Karnataka (Hassan) are the major suppliers of potato to Bangalore.

### Potato Prices & Arrivals in Producing & Consumption Centers









#### Potato Prices & Arrivals in major Mandi as on 27/8/2012

Mandi	Khandauli	Farrukhabad	Sirsa Ganj	Kanpur	Jalandhar	Indore	Bangalore
Price (in Qtl)	1000-1200	1050-1200	1300	1400	700-800	500-1300	1500-1900
Arrivals (in Qtl)	11250	1800	6000	7500	-	6000	6000

### Potato Prices & Arrivals in major Mandi as on 25/8/2012

Mandi	Khandauli	Farrukhabad	Sirsa Ganj	Kanpur	Jalandhar	Indore	Bangalore
Price (in Qtl)	1200-1300	1050-1200	1000-1350	1000-1400	650-850	500-1300	1300-1700
Arrivals (in Qtl)	12000	1800	6000	7500	-	7500	10500

(Source: AGRIWATCH)







## Potato Futures Prices at MCX as on 27<sup>th</sup> August 2012

Symbol	Exchange	Expiry Date	Today's Close Price	Previous Close Price	Net Change	Today's Open Interest	Previous Day Open Interest	Change
POTATO	MCX	15-Sep-12	1157	1181.4	-24.40	9210	11400	-2190
POTATO	MCX	15-Oct-12	1220	1230.5	-10.50	8130	7200	930
POTATOTRWR	MCX	15-Sep-12	948	973.7	-25.70	4890	5400	-510
POTATOTRWR	MCX	16-Oct-12	1030	1043.6	-13.60	3390	3035	355
				Total			27035	-1415

## Potato Futures Prices at NCDEX as on 27<sup>th</sup> August 2012

Symbol	Exchange	Expiry Date	Today's Close Price	Previous Close Price	Net Change	Today's Open Interest	Previous Day Open Interest	Change
РОТАТО	NCDEX	20-Sep	1081.8	1124	-42.20	3810	3150	660
				Total			3150	660

### **Technical Analysis - Potato- September Contract at MCX**



(Source: AGRIWATCH)





# Potato Prices in major markets – Mandi vs. Retail as on 27<sup>th</sup> August 2012

Centre	Variety	Min. Price	Max. Price	Modal Price	Arrival	Retail Price		
Name	,	(Rs/Qtl)	(Rs/QtI)	(Rs/QtI)	(MT.)	(Rs/QtI)		
ABOHAR	POTATO STORE	850	1040	945	115	1500		
AMRITSAR	POTATO STORE	780	840	800	25	1500		
BARAUT	POTATO STORE	1400	1500	1450	12	1900		
BHOPAL	POTATO STORE	1300	1500	1400	80	1600		
CHANDIGARH	POTATO STORE	875	1125	1000	70	1800		
CHENNAI	POTATO FRESH	1600	2000	1800	220	2800		
DELHI	POTATO FRESH	1687	2000	1840	342	2200		
GANGATOK	POTATO STORE	1600	2000	1800	3	2500		
JAIPUR	POTATO STORE	1100	1200	1160	340	1600		
JAMMU	POTATO FRESH	1200	1300	1250	54	1600		
JAMMU	POTATO STORE	1000	1100	1050	45	1400		
LUCKNOW	POTATO STORE	1250	1500	1375	20	1900		
MUMBAI	POTATO FRESH	1400	1600	1500	1248	2200		
NAGPUR	POTATO STORE	1200	1600	1400	300	2000		
PATNA	POTATO STORE	1125	1250	1187	60	1800		
PUNE	POTATO FRESH	1400	1600	1500	392	1800		
RAIPUR	POTATO STORE	1300	1450	1400	28	2000		
RANCHI	POTATO STORE	1250	1315	1280	240	1600		
SHIMLA	POTATO FRESH	2000	2300	2200	22	2500		
SRINAGAR	POTATO FRESH	1100	1300	1200	60	1500		
SRINAGAR	POTATO STORE	1350	1450	1400	50	1800		
TRIVANDRUM	POTATO FRESH	2600	2800	2700	22	3400		

(Source: NHB)

#### Disclaime

The information contained in this document has been compiled by Agriwatch from sources believed to be reliable, such as NHB, Agmarknet, etc. and directly from traders in mandis. However, users of this data are requested to use the information with due caution and crosscheck with other sources. This document is not, and should not be construed as an offer to sell or buy any commodities. This document may not be reproduced, distributed or published without the express consent of SFAC



