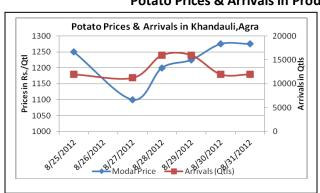
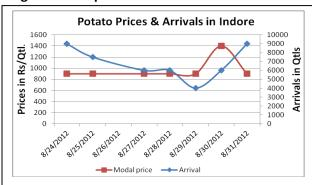
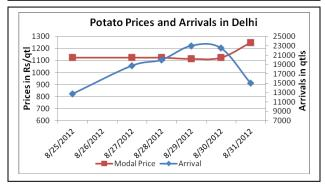
Potato Fundamentals:

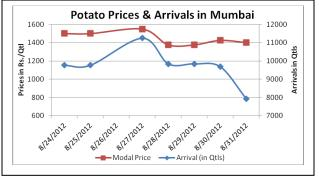
- In Delhi market, average arrivals have decreased to 18750 quintal compared to 21000 quintals in last few days because of lower supply from U.P region as of heavy rainfall. Prices have increase by Rs125/ quintal because of lower arrivals.
- According to trade sources in Burdwan (West Bengal), traders are releasing maximum of their stocked potatoes as their prices are stable from last month so, they are supplying their crop against the State government orders. Prices are expected to increase further after September only.
- In Tarkeshwar (West Bengal), approximately 50%-55% potato has released compared to 40% at same time last year. Average Prices have reduced from Rs 1150 to Rs 1090 in last few days.
- In Ludhiana, local produced potato is available in market and it is consumed within the state only. Prices are hovering in the range of Rs 850 to Rs900 /quintal and are likely to increase in couple of days.

Potato Prices & Arrivals in Producing & Consumption Centers









(Source: AGRIWATCH)

Potato Prices & Arrivals in major Mandi as on 31/8/2012

Mandi	Khandauli	Farrukhabad	Sirsa Ganj	Kanpur	Jalandhar	Indore	Bangalore
Price (in QtI)	1250-1300	1000-1200	1250-1300	1000-1400	700-900	500-1300	1300-1600
Arrivals (in Qtl)	12000	2250	6000	7500	-	9000	7500

Potato Prices & Arrivals in major Mandi as on 30/8/2012

Mandi	Khandauli	Farrukhabad	Sirsa Ganj	Kanpur	Jalandhar	Indore	Bangalore
Price (in QtI)	1250-1300	1000-1200	1350	1200	700-900	1300-1500	1300-1500
Arrivals (in Qtl)	12000	2250	9000	7500	-	6000	7650

(Source: AGRIWATCH)





Potato Futures Prices at MCX as on 31st August 2012

Symbol	Exchange	Expiry Date	Today's Close Price	Previous Close Price	Net Change	Today's Open Interest	Previous Day Open Interest	Change
РОТАТО	MCX	15-Sep-12	1151	1149	2.00	11430	10170	1260
РОТАТО	MCX	15-Oct-12	1207	1208	-1.00	8640	8850	-210
POTATOTRWR	MCX	15-Sep-12	921	926.1	-5.10	4980	4500	480
POTATOTRWR	MCX	16-Oct-12	1018	1009.9	8.10	3210	3120	90
				Total				1620

Potato Futures Prices at NCDEX as on 31st August 2012

Symbol	Exchange	Expiry Date	Today's Close Price	Previous Close Price	Net Change	Today's Open Interest	Previous Day Open Interest	Change
POTATO	NCDEX	20-Sep	1104.8	1075.2	29.60	3030	3075	-45
				Total			3075	-45

Technical Analysis - Potato- September Contract at MCX



(Source: AGRIWATCH)





Potato Prices in major markets – Mandi vs. Retail as on 31st August 2012

Centre Name	Variety	Min. Price (Rs/Qtl)	Max. Price (Rs/Qtl)	Modal Price (Rs/Qtl)	Arrival (MT.)	Retail Price (Rs/QtI)
ABOHAR	POTATO STORE	800	1050	925	112	1800
AHMEDABAD	POTATO STORE	950	1400	1150	241	1700
AMRITSAR	POTATO STORE	800	900	850	25	1500
BANGALORE	POTATO FRESH	1400	1600	1500	612	2200
BARAUT	POTATO STORE	1500	1600	1550	11	2000
BHOPAL	POTATO STORE	1250	1450	1350	80	1600
BHUBANESHWAR	POTATO STORE	1150	1200	1175	600	1450
CHANDIGARH	POTATO STORE	1025	1275	1150	60	1800
CHENNAI	POTATO FRESH	1800	2000	1900	200	2800
DEHRADUN	POTATO FRESH	1542	1670	1625	28	2500
DEHRADUN	POTATO STORE	1272	1319	1300	61	1800
DELHI	POTATO FRESH	1750	2100	1925	1170	2300
GANGATOK	POTATO STORE	1500	2000	1800	2	2500
GUWAHATI	POTATO FRESH	1550	1650	1600	35	2000
GUWAHATI	POTATO STORE	1380	1450	1420	140	1800
JAIPUR	POTATO STORE	1100	1200	1155	280	1600
JAMMU	POTATO FRESH	1200	1300	1250	45	1600
JAMMU	POTATO STORE	1000	1100	1050	27	1400
KOLKATA	POTATO STORE	1140	1160	1150	486	1300
LUCKNOW	POTATO STORE	1100	1450	1325	36	1800
PATNA	POTATO STORE	1125	1250	1187	75	1800
PUNE	POTATO FRESH	1300	1600	1500	657	1800
RAIPUR	POTATO STORE	1300	1450	1400	31	2000
RANCHI	POTATO STORE	1200	1350	1300	250	1500
SHIMLA	POTATO FRESH	1900	2200	2000	25	2500
SRINAGAR	POTATO FRESH	1150	1300	1250	50	1500
SRINAGAR	POTATO STORE	1350	1500	1400	40	1800
SURAT	POTATO STORE	1000	1300	1200	230	2000
TRIVANDRUM	POTATO FRESH	2600	3200	2800	16	3700

(Source: NHB)

Disclaimer

The information contained in this document has been compiled by Agriwatch from sources believed to be reliable, such as NHB, Agmarknet, etc. and directly from traders in mandis. However, users of this data are requested to use the information with due caution and crosscheck with other sources. This document is not, and should not be construed as an offer to sell or buy any commodities. This document may not be reproduced, distributed or published without the express consent of SFAC



