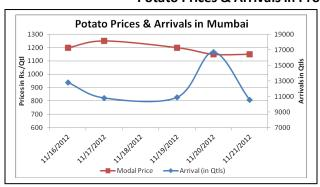
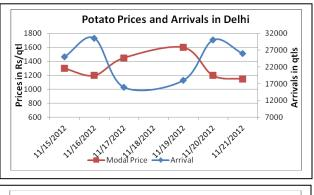
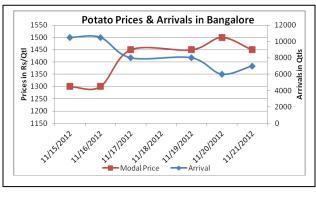
#### **Potato Fundamentals:**

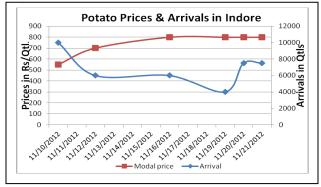
- In Delhi market fresh potato is arriving in market from Punjab region. Meanwhile wholesale prices are in the range of Rs 1100 to Rs 1300 per quintal.
- In Bangalore, potatoes are arriving in market from U.P and local region. Prices are hovering in the range of Rs 1400 to Rs 1500/ quintal.
- According to trade sources, in Bihar fresh potato are expected to arrive in market in a couple of weeks.
- In Kanpur, average wholesale prices are hovering in the range of Rs900 to Rs 1500/ quintal. Prices have increased because of arrival of fresh potatoes from few parts of the U.P region.

# **Potato Prices & Arrivals in Producing & Consumption Centers**









(Source: AGRIWATCH)

### Potato Prices & Arrivals in major Mandi as on 21/11/2012

Mandi	Ludhiana	Khandauli	Farrukhabad	Kanpur	Indore	Ahmedabad	Bangalore
Price (in Qtl)	500-1100	-	700-1000	900-1400	500-1100	750-1300	1400-1500
Arrivals (in Qtl)	2800	-	300	21000	7500	7455	7000

## Potato Prices & Arrivals in major Mandi as on 20/11/2012

Mandi	Ludhiana	Khandauli	Farrukhabad	Kanpur	Indore	Ahmedabad	Bangalore
Price (in QtI)	600-1250	-	1100-1200	850-1500	500-1100	800-1300	1400-1600
Arrivals (in Qtl)	3000	-	200	17600	7500	2570	6000

(Source: Agriwatch)





22 November, 2012

MCX- Potato Futures Analysis: (as on 21<sup>st</sup> Nov 2012)

Symbol	Exchange	Expiry Date	Today's Close Price	Previous Close Price	Net Change	Today's Open Interest	Previous Day Open Interest	Change
POTATO	MCX	15-Mar-13	732.3	737.2	-4.90	14520	14550	-30
POTATO	MCX	15-Apr-13	702.5	703.5	-1.00	10620	10620	0
POTATO	MCX	15-May-12	721.1	725	-3.90	3660	3570	90
				Total				60

(Source: MCX)

# **Daily Price Chart of MCX- Agra March Contract:**



(Source: AGRIWATCH)





Potato Prices in major markets - Mandi vs. Retail as on 21st November 2012

Potato Prices in majo	Ji iliai kets – ivialiui	vs. Retail as Oil 21	MOVEHINEI ZUIZ					
	Min. Price	Max. Price	Avg. Price	Arrivals	Retail Price			
Centre Name	(Rs/QtI)	(Rs/QtI)	(Rs/QtI)	(MT)	(Rs/Qtl)			
AGRA	860	1000	930	74	1500			
AMRITSAR	550	750	650	28	1000			
BANGALORE	1400	1600	1500	360	2000			
BARAUT	1300	1400	1350	16	1800			
BHUBANESHWAR	1200	1300	1250	600	1450			
CHANDIGARH	1000	1500	1250	32	2200			
CHENNAI	1600	1800	1700	160	2400			
DELHI	1160	1240	1200	1524	2000			
GANGATOK	1200	1600	1400	2	1900			
GUWAHATI	1400	1600	1500	60	2000			
GUWAHATI	1100	1200	1150	130	1700			
JAMMU	1600	1700	1650	12	2000			
JAMMU	1000	1300	1200	40	1600			
KOLKATA	1260	1280	1270	459	1500			
LUCKNOW	1000	1200	1100	80	1500			
MUMBAI	1000	1400	1300	1056	2000			
PATNA	1050	1150	1100	60	1700			
PUNE	1300	1600	1500	740	1800			
RAIPUR	1200	1360	1300	24	2000			
RANCHI	1450	1600	1500	100	2000			
RANCHI	1110	1300	1200	220	1500			
SHIMLA	1500	1600	1550	20	1700			
SRINAGAR	1300	1450	1400	30	1800			
SRINAGAR	1450	1600	1550	100	2000			
SURAT	1100	1200	1150	200	1800			
TRIVANDRUM	2000	2600	2400	15	3100			

(Source: NHB)

### Disclaimer

The information contained in this document has been compiled by Agriwatch from sources believed to be reliable, such as NHB, Agmarknet, etc. and directly from traders in mandis. However, users of this data are requested to use the information with due caution and crosscheck with other sources. This document is not, and should not be construed as an offer to sell or buy any commodities. This document may not be reproduced, distributed or published without the express consent of SFAC



