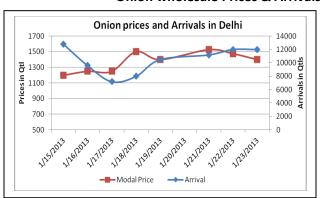
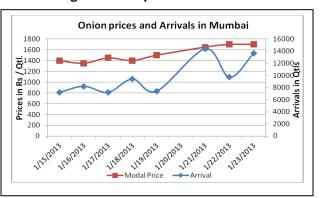
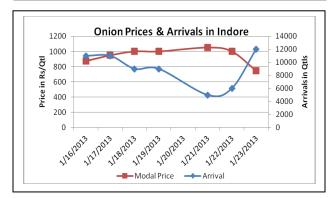
#### **Onion Fundamentals:**

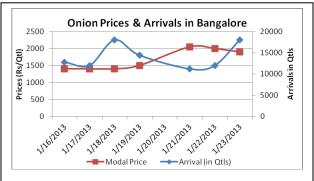
- In Kanpur (U.P), onion is arriving in market from Nashik region which is able to fetch a price of Rs 1800/ quintal. According to trade sources, onion from Bhavnagar (Gujarat) is expected to arrive in market from next week.
- In Pune, onion is coming from different parts of Maharashtra like Solapur, Nasik and Ahmednagar. Arrivals have increased and prices are hovering in the range of Rs 1500 to Rs 1800/ quintal from last 3-4 days.
- In Hubli (Karnataka), onion is coming from local region and Maharashtra region which are contributing approximately 25% and 75% respectively to the total arrival.
- Across the country in major markets, arrivals of onion have increased as market will be closed for next couple of days.

#### **Onion wholesale Prices & Arrivals in Producing & Consumption Centers**









(Source: AGRIWATCH)

### Onion Prices & Arrivals in Major Mandis as on 23/01/2013

Mandi	Lasalgaon	Pimpalgaon	Pune	Mumbai	Indore	Bangalore	Belgaum
Price (in Qtl)	1500-1600	1550-1650	1600-1850	1500-1900	500-1000	1600-2200	800-2000
Arrivals (in Qtl)	16000	16250	8000	13650	12000	18000	5000

## Onion Prices & Arrivals in Major Mandis as on 22/01/2013

Mandi	Lasalgaon	Pimpalgaon	Pune	Mumbai	Indore	Bangalore	Belgaum
Price (in Qtl)	1800-2200	1500-1800	1500-1850	1500-1900	500-1500	1700-2300	Close
Arrivals (in Qtl)	17500	10000	10000	9700	6000	18000	Close

(Source: AGRIWATCH)





# **Market Intelligence System**

# **Daily Onion Report** 24 January, 2013

Onion Prices in major markets – Wholesale vs. Retail as on 23<sup>rd</sup> January 2013

Centre	Wholesale Prices (Rs/ qtl)	Retail Price (Rs/ kg)	Centre	Wholesale Prices (Rs/ qtl)	Retail Price (Rs/kg)
NORTH ZONE			EAST ZONE		
CHANDIGARH	NR	20	PATNA	1600	18
DELHI	1313	23	BHAGALPUR	NR	NR
HISAR	1800	20	RANCHI	NR	20
KARNAL	1600	20	BHUBANESHWAR	2100	24
SHIMLA	1800	22	CUTTACK	1850	21
MANDI	1600	18	SAMBALPUR	1700	20
SRINAGAR	NR	25	KOLKATA	1500	20
JAMMU	1600	20	SILIGURI	1500	20
AMRITSAR	1700	21	NORTH-EAST ZONE		
LUDHIANA	2000	25	ITANAGAR	NR	NR
BATHINDA	NR	NR	GUWAHATI	1800	22
LUCKNOW	1500	20	SHILLONG	2400	26
KANPUR	1800	20	AIZWAL	NR	30
VARANASI	1800	20	DIMAPUR	2300	30
AGRA	1000	15	AGARTALA	2050	24
DEHRADUN	1600	22	SOUTH ZONE		
WEST ZONE			PORT BLAIR	NR	NR
RAIPUR	1300	15	HYDERABAD	1900	21
PANAJI	NR	NR	VIJAYWADA	2000	22
AHMEDABAD	800	12	BENGALURU	2500	27
RAJKOT	1500	17	DHARWAD	2000	21
BHOPAL	1000	12	T.PURAM	4000	43
INDORE	1100	15	ERNAKULAM	4200	43
GWALIOR	NR	NR	KOZHIKODE	4000	46
JABALPUR	1800	20	PUDUCHERRY	2100	22
MUMBAI	1650	27	CHENNAI	1800	23
NAGPUR	990	18	DINDIGUL	1500	17
JAIPUR	1000	18	THIRUCHIRAPALLI	1400	16

(Source: State Civil Supplies Dept)

#### Disclaimer

The information contained in this document has been compiled by Agriwatch from sources believed to be reliable, such as NHB, Agmarknet, etc. and directly from traders in mandis. However, users of this data are requested to use the information with due caution and crosscheck with other sources. This document is not, and should not be construed as an offer to sell or buy any commodities. This document may not be reproduced, distributed or published without the express consent of SFAC



