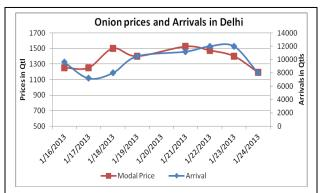
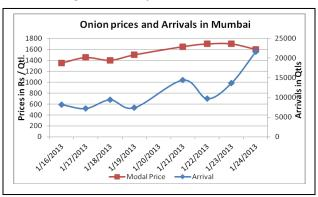
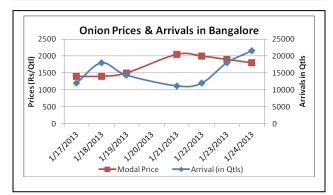
#### **Onion Fundamentals:**

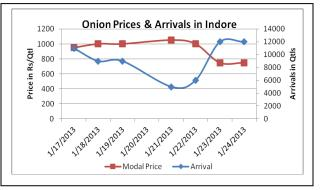
- According to trade sources in Lasalgaon, prices are firm as domestic demand particularly from West Bengal is high. Prices are hovering in the range of Rs 1450 to Rs 1650/ quintal.
- In Hubli (Karnataka), onion is coming from local region and Maharashtra region which are contributing approximately 25% and 75% respectively to the total arrival.
- In Belgaum (Karnataka), Maharashtra region and local region (Bijapur) onion are contributing approximately 50% each to the total arrival.
- In Delhi, arrivals from coming from Bhavnagar, Mahua (Gujarat), Nasik, Khairthal (Haryana).
- In Gujarat onion is coming from Bhavnagar district. 'Red' variety onion is fetching a price of Rs 1040 to Rs 1625/ quintal whereas 'White' variety onion is able to fetch a price of Rs 850 to 1375/ quintal.

# Onion wholesale Prices & Arrivals in Producing & Consumption Centers









### Onion Prices & Arrivals in Major Mandis as on 24/01/2013

Omon Trices a 7	ais iii iviajoi iv	anais as on 2	, 01, 2010				
Mandi	Lasalgaon	Pimpalgaon	Pune	Mumbai	Indore	Bangalore	Belgaum
Price (in Qtl)	1600-1700	1600-1700	1400-1700	1400-1800	500-1000	1600-2000	800-2000
Arrivals (in Qtl)	18000	17500	12500	21600	12000	21600	5000

## Onion Prices & Arrivals in Major Mandis as on 23/01/2013

Mandi	Lasalgaon	Pimpalgaon	Pune	Mumbai	Indore	Bangalore	Belgaum
Price (in Qtl)	1500-1600	1550-1650	1600-1850	1500-1900	500-1000	1600-2200	800-2000
Arrivals (in Qtl)	16000	16250	8000	13650	12000	18000	5000

(Source: AGRIWATCH)





(Source: AGRIWATCH)

Onion Prices in major markets – Wholesale vs. Retail as on 24<sup>th</sup> January 2013

Centre	Wholesale Prices (Rs/ qtl)	Retail Price (Rs/ kg)	Centre	Wholesale Prices (Rs/ qtl)	Retail Price (Rs/ kg)
NORTH ZONE	_		EAST ZONE		
CHANDIGARH	1600	20	PATNA	2950	18
DELHI	1575	26	BHAGALPUR	2000	16
HISAR	1800	20	RANCHI	2100	20
KARNAL	1600	19	BHUBANESHWAR	2500	24
SHIMLA	1800	22	CUTTACK	2000	NR
MANDI	1600	18	SAMBALPUR	NR	22
SRINAGAR	NR	25	KOLKATA	NR	20
JAMMU	NR	NR	SILIGURI	NR	24
AMRITSAR	1700	21	NORTH-EAST ZONE	2100	
LUDHIANA	NR	NR	ITANAGAR	1800	NR
BATHINDA	1200	18	GUWAHATI	1500	22
				1400	
LUCKNOW	1500	20	SHILLONG		26
KANPUR	1800	20	AIZWAL		NR
VARANASI	1800	20	DIMAPUR		30
AGRA	1200	18	AGARTALA		24
DEHRADUN	NR	NR	SOUTH ZONE		
WEST ZONE			PORT BLAIR	2950	34
RAIPUR	1300	15	HYDERABAD	2000	22
PANAJI	NR	NR	VIJAYWADA	2100	23
AHMEDABAD	800	12	BENGALURU	2500	27
RAJKOT	1425	16	DHARWAD	2000	21
BHOPAL	1000	12	T.PURAM	NR	NR
INDORE	1200	16	ERNAKULAM	NR	NR
GWALIOR	1600	20	KOZHIKODE	NR	NR
JABALPUR	1800	20	PUDUCHERRY	2100	22
MUMBAI	1700	28	CHENNAI	1800	23
NAGPUR	990	18	DINDIGUL	1500	17
JAIPUR	1200	20	THIRUCHIRAPALLI	1400	16

(Source: State Civil Supplies Dept)

### Disclaimer

The information contained in this document has been compiled by Agriwatch from sources believed to be reliable, such as NHB, Agmarknet, etc. and directly from traders in mandis. However, users of this data are requested to use the information with due caution and crosscheck with other sources. This document is not, and should not be construed as an offer to sell or buy any commodities. This document may not be reproduced, distributed or published without the express consent of SFAC



