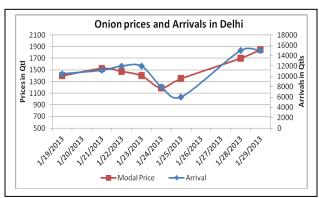
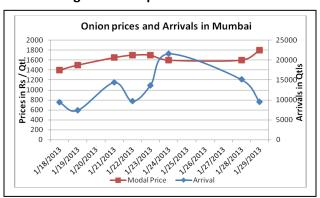
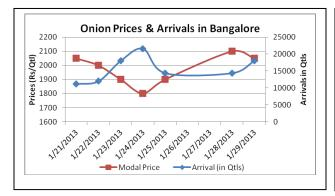
### **Onion Fundamentals:**

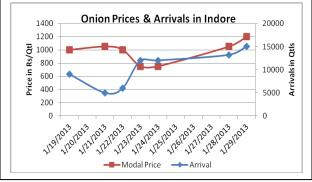
- In Delhi, prices of onion are hovering around Rs 1410/ quintal compared to previous year's Rs 475/ quintal at same time.
- Fresh arrivals from Bhavnagar (Gujarat) region have started arriving in various consuming markets.
- In Guwahati, prices of onion in retail market are hovering in the range of Rs 2200/ quintal which is approximately 25% higher compared to corresponding previous year at Rs 1800/ quintal.
- In Bangalore, 90% of onion is coming from Maharashtra region whereas rest 10% is arriving in market from local region. This year prices are approximately 1.3 times high as compared to previous year at same time.

## **Onion wholesale Prices & Arrivals in Producing & Consumption Centers**









(Source: AGRIWATCH)

## Onion Prices & Arrivals in Major Mandis as on 29/01/2013

Mandi	Lasalgaon	Pimpalgaon	Pune	Mumbai	Indore	Bangalore	Belgaum
Price (in Qtl)	1800-1900	1400-1800	1600-1900	1600-2000	700-1700	1800-2300	Close
Arrivals (in Qtl)	12000	12500	10500	9550	15000	18000	Close

# Onion Prices & Arrivals in Major Mandis as on 28/01/2013

Mandi	Lasalgaon	Pimpalgaon	Pune	Mumbai	Indore	Bangalore	Belgaum
Price (in Qtl)	1700-1900	1600-1700	1600-1900	1300-1900	500-1600	1800-2400	800-2000
Arrivals (in Qtl)	19000	16000	16000	15150	13200	14400	5000

(Source: AGRIWATCH)





# **Market Intelligence System**

Daily Onion Report 30 January, 2013

Onion Prices in major markets – Wholesale vs. Retail as on 29<sup>th</sup> January 2013

Centre	Wholesale Prices (Rs/ qtl)	Retail Price (Rs/ kg)	Centre	Wholesale Prices (Rs/ qtl)	Retail Price (Rs/ kg)
NORTH ZONE			EAST ZONE		
CHANDIGARH	1600	20	KOLKATA	1900	25
DELHI	1400	28	NORTH-EAST ZONE		
SHIMLA	2400	30	GUWAHATI	-	22
MANDI	2000	22	SHILLONG	2400	26
AMRITSAR	20	24	SOUTH ZONE		
LUCKNOW	1500	20	HYDERABAD	2200	24
KANPUR	2200	24	VIJAYWADA	2133	23
VARANASI	1800	20	BENGALURU	2600	28
AGRA	1500	20	DHARWAD	2050	21
WEST ZONE			T.PURAM	4000	43
RAIPUR	1300	15	ERNAKULAM	4100	42
AHMEDABAD	1000	14	KOZHIKODE	4000	46
RAJKOT	1500	17	PUDUCHERRY	2000	22
BHOPAL	1000	12	CHENNAI	1800	23
INDORE	NR	17	DINDIGUL	1500	17
GWALIOR	2600	28	THIRUCHIRAPALLI	1400	16
JABALPUR	1300	15			
MUMBAI	1600	27			
NAGPUR	990	18			

(Source: State Civil Supplies Dept)

#### Disclaimer

The information contained in this document has been compiled by Agriwatch from sources believed to be reliable, such as NHB, Agmarknet, etc. and directly from traders in mandis. However, users of this data are requested to use the information with due caution and crosscheck with other sources. This document is not, and should not be construed as an offer to sell or buy any commodities. This document may not be reproduced, distributed or published without the express consent of SFAC



