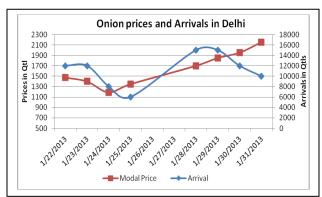
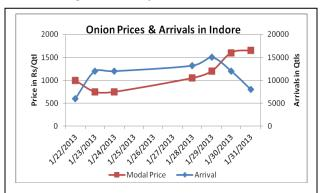
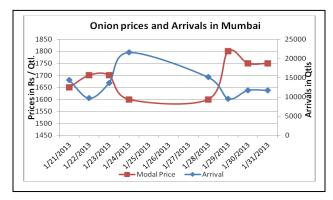
## **Onion Fundamentals:**

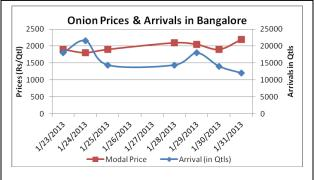
- According to trade sources, prices of onion in Katmandu has increased by Rs 15 compared to previous month and prices are hovering near Rs 45/kg. The reason for increase in prices is due to short supply and soaring prices in India.
- In Maharashtra, prices of onion are hovering around Rs 1450/ quintal compared to previous year's Rs 365 / quintal at same time. Prices are approximately 3 times higher than last year and expected to drop down only after arrival of Rabi crop.
- Fresh arrivals from Bhavnagar (Gujarat) region have started arriving in various consuming markets.
- In Guwahati, prices of onion in retail market are hovering in the range of Rs 2200/ quintal which is approximately 25% higher compared to corresponding previous year at Rs 1800/ quintal.

## Onion wholesale Prices & Arrivals in Producing & Consumption Centers









(Source: AGRIWATCH)

## Onion Prices & Arrivals in Major Mandis as on 31/01/2013

Mandi	Lasalgaon	Pimpalgaon	Pune	Mumbai	Indore	Bangalore	Belgaum
Price (in Qtl)	2000-2400	1900-2300	2000-2500	-	1000-2300	1800-2600	1000- 2300
Arrivals (in Qtl)	11250	13750	18000	-	8000	12000	4000

Onion Prices & Arrivals in Major Mandis as on 30/01/2013

Mandi	Lasalgaon	Pimpalgaon	Pune	Mumbai	Indore	Bangalore	Belgaum	
Price (in Qtl)	1800-2300	1600-2200	1800-2200	1600-1900	1000-2200	1600-2200	1000- 2300	
Arrivals (in Qtl)	15000	11000	13200	11750	12000	14000	4000	

(Source: AGRIWATCH)





Onion Prices in major markets – Wholesale vs. Retail as on 30<sup>th</sup> January 2013

	Onion Prices in major markets – wholesale vs. Retail as on 50 January 2015					
Cambus	Wholesale	Retail	Combina	Wholesale Prices	Retail Price	
Centre	Prices (Rs/			(Rs/ qtl)		
NODEH GOVE	qtl)	kg)			(Rs/kg)	
NORTH ZONE	1.500	20	EAST ZONE	1.500	10	
CHANDIGARH	1600	20	PATNA	1600	18	
DELHI	1750	32	BHAGALPUR	1300	15	
HISAR	1800	20	RANCHI	NR	24	
KARNAL	1900	23	BHUBANESHWAR	NR	NR	
SHIMLA	2400	30	CUTTACK	NR	NR	
MANDI	2000	22	SAMBALPUR	NR	NR	
SRINAGAR	NR	25	KOLKATA	2000	28	
JAMMU	1900	26	SILIGURI	2100	24	
AMRITSAR	NR	24	NORTH-EAST ZONE			
LUDHIANA	2000	25	ITANAGAR	2600	30	
BATHINDA	1400	21	GUWAHATI	NR	NR	
LUCKNOW	1500	20	SHILLONG	2400	26	
KANPUR	2200	24	AIZWAL	NR	30	
VARANASI	1800	20	DIMAPUR	2600	30	
AGRA	1500	20	AGARTALA	2350	27	
DEHRADUN	1600	22	SOUTH ZONE			
WEST ZONE			PORT BLAIR	2950	34	
RAIPUR	1300	15	HYDERABAD	2000	22	
PANAJI	NR	NR	VIJAYWADA	2133	23	
AHMEDABAD	1200	18	BENGALURU	NR	NR	
RAJKOT	1800	20	DHARWAD	NR	NR	
BHOPAL	1000	12	T.PURAM	4000	43	
INDORE	1400	18	ERNAKULAM	3700	40	
GWALIOR	2700	29	KOZHIKODE	4000	46	
JABALPUR	1800	20	PUDUCHERRY	2200	24	
MUMBAI	1750	29	CHENNAI	1800	23	
NAGPUR	1117	21	DINDIGUL	1500	17	
JAIPUR	1200	20	THIRUCHIRAPALLI	1600	18	
JODHPUR	900	12				
KOTA	1000	11				

(Source: State Civil Supplies Dept)

## Disclaimer

The information contained in this document has been compiled by Agriwatch from sources believed to be reliable, such as NHB, Agmarknet, etc. and directly from traders in mandis. However, users of this data are requested to use the information with due caution and crosscheck with other sources. This document is not, and should not be construed as an offer to sell or buy any commodities. This document may not be reproduced, distributed or published without the express consent of SFAC



