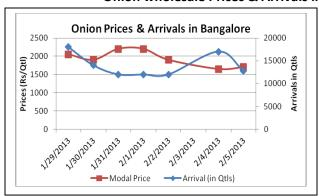
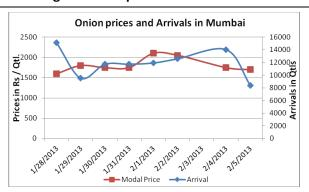
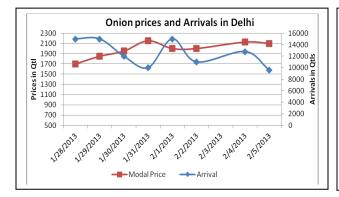
Onion Fundamentals:

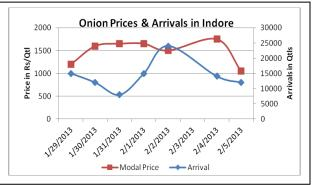
- According to official sources, onion export in the month of January has declined to 83000 tons from December figure of 96000 tons due to higher prices in domestic markets. Indian onion is being traded at \$450 quintal whereas Pakistan onion is being traded at \$280/ quintal.
- According to news sources in Bhubaneswar, State govt. has asked district collectors to take steps
 against the traders to ensure that there should be no hoardings and prices remains below Rs 30/kg.
- In Pimpalgaon (Maharashtra) market, prices of onion have drooped down to Rs 1650/ quintal from Rs 2100/ quintal in last 2-3 days.
- In Eastern India, maximum retail prices were seen in Kolkata, Siliguri, Sambalpur at Rs 2800/ quintal and lowest prices were in Bhagalpur at Rs 1200/ quintal.

Onion wholesale Prices & Arrivals in Producing & Consumption Centers









(Source: AGRIWATCH)

Onion Prices & Arrivals in Major Mandis as on 5/02/2013

Mandi	Lasalgaon	Pimpalgaon	Pune	Mumbai	Indore	Bangalore	Belgaum
Price (in Qtl)	1850-1900	1600-1700	1400-1800	1500-1900	500-1600	1400-2000	1400-2100
Arrivals (in Qtl)	11875	12500	24000	8400	12000	12800	9000

Onion Prices & Arrivals in Major Mandis as on 4/02/2013

Mandi	Lasalgaon	Pimpalgaon	Pune	Mumbai	Indore	Bangalore	Belgaum
Price (in Qtl)	1500-2100	1500-1650	1300-1700	1500-2000	1000-1700	1200-2100	1400-2100
Arrivals (in Qtl)	15625	15000	20000	14050	16500	17001	9000

(Source: AGRIWATCH)





Market Intelligence System

Daily Onion Report 6 February, 2013

Onion Prices in major markets - Wholesale vs. Retail as on 5th Feb 2013

	Jo. markets Wil	J. C. Garage Vo. 11Cto	an as on sur rep 2015		
Centre	Wholesale Prices (Rs/ qtl)	Retail Price (Rs/ kg)	Centre	Wholesale Prices (Rs/ qtl)	Retail Price (Rs/ kg)
NORTH ZONE			EAST ZONE		
CHANDIGARH	1800	22	PATNA	1600	18
DELHI	1550	30	BHAGALPUR	1000	12
HISAR	1800	20	RANCHI	NR	NR
KARNAL	2100	26	BHUBANESHWAR	2250	26
SHIMLA	2400	30	CUTTACK	2300	26
MANDI	2350	28	SAMBALPUR	2400	28
SRINAGAR	NR	NR	KOLKATA	2200	28
JAMMU	2200	30	SILIGURI	2400	28
AMRITSAR	2200	26	NORTH-EAST ZONE	0	0
LUDHIANA	3000	35	ITANAGAR	2600	30
BATHINDA	1400	21	GUWAHATI	NR	24
LUCKNOW	1800	24	SHILLONG	2400	26
KANPUR	2200	24	AIZWAL	NR	30
VARANASI	2200	24	DIMAPUR	2600	30
AGRA	1800	25	AGARTALA	NR	NR
DEHRADUN	NR	NR	SOUTH ZONE	0	0
WEST ZONE			PORT BLAIR	2950	36
RAIPUR	1300	15	HYDERABAD	2200	24
PANAJI	NR	NR	VIJAYWADA	2350	25
AHMEDABAD	1500	22	BENGALURU	2200	24
RAJKOT	1375	15	DHARWAD	2025	21
BHOPAL	2000	22	T.PURAM	4000	43
INDORE	1875	25	ERNAKULAM	3900	41
GWALIOR	2800	30	KOZHIKODE	4000	46
JABALPUR	1800	20	PUDUCHERRY	2200	24
MUMBAI	1750	27	CHENNAI	2000	24
NAGPUR	1300	23	DINDIGUL	NR	NR
JAIPUR	1300	22	THIRUCHIRAPALLI	1700	19
JODHPUR	NR	NR			
KOTA	NR	NR			

(Source: State Civil Supplies Dept)

Disclaimer

The information contained in this document has been compiled by Agriwatch from sources believed to be reliable, such as NHB, Agmarknet, etc. and directly from traders in mandis. However, users of this data are requested to use the information with due caution and crosscheck with other sources. This document is not, and should not be construed as an offer to sell or buy any commodities. This document may not be reproduced, distributed or published without the express consent of SFAC



