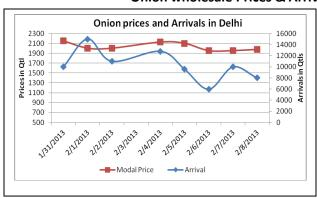
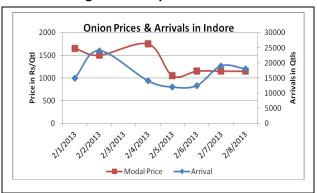
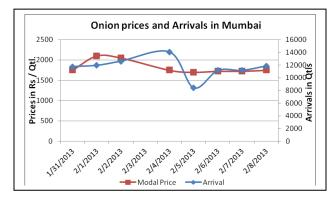
Onion Fundamentals:

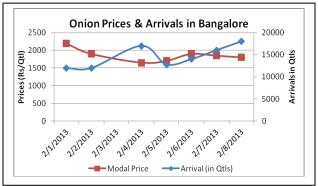
- Though prices have dropped down in Lasalgaon and Pimpalgaon markets but in Delhi prices are still stable because of low arrivals. It is expected that once arrival will increase prices may drop down.
- In Pimpalgaon (Maharashtra) market, prices of onion have drooped down to Rs 1650/ quintal from Rs 2100/ quintal in last 3-4 days.
- In Bhavnagar (Gujarat), arrivals are good and increasing on daily basis. Yesterday arrivals were around 51000 Qtls and prices were in the range of Rs. 850-1500. Currently, 30% of total arrivals in Delhi Mandi is coming from Bhavnagar.
- According to trade sources, onion prices are expected to come down in next few days on improved supply from Gujarat, Rajasthan and Maharashtra.

Onion wholesale Prices & Arrivals in Producing & Consumption Centers









(Source: AGRIWATCH)

Onion Prices & Arrivals in Major Mandis as on 8/02/2013

Mandi	Lasalgaon	Pimpalgaon	Bhavnagar	Mumbai	Indore	Bangalore	Belgaum
Price (in Qtl)	1700-1900	1800-1900	850-1500	1700-1800	500-1800	1600-2000	1600-2000
Arrivals (in Qtl)	11000	15000	51000	11850	18000	18000	6000

Onion Prices & Arrivals in Major Mandis as on 7/02/2013

Mandi	Lasalgaon	Pimpalgaon	Bhavnagar	Mumbai	Indore	Bangalore	Belgaum
Price (in Qtl)	1850-1900	1800-1900	825-1625	1600-1850	500-1800	1600-2100	1600-2000
Arrivals (in Qtl)	12000	15000	37500	11150	19000	16000	6000

(Source: AGRIWATCH)





Onion Prices in major markets - Wholesale vs. Retail as on 8th Feb 2013

Centre	Wholesale Prices (Rs/ qtl)	Retail Price (Rs/ kg)	Centre	Wholesale Prices (Rs/ qtl)	Retail Price (Rs/ kg)
NORTH ZONE			EAST ZONE		
CHANDIGARH	1800	22	PATNA	1600	NR
DELHI	1600	30	BHAGALPUR	2500	32
HISAR	1800	20	RANCHI	NR	28
KARNAL	2150	26	BHUBANESHWAR	2450	28
SHIMLA	2400	30	CUTTACK	2500	30
MANDI	2350	28	SAMBALPUR	2500	28
SRINAGAR	NR	25	KOLKATA	2200	28
JAMMU	1880	26	SILIGURI	2500	30
AMRITSAR	2200	26	NORTH-EAST ZONE	0	0
LUDHIANA	3000	35	ITANAGAR	NR	NR
BATHINDA	1400	21	GUWAHATI	NR	28
LUCKNOW	1800	24	SHILLONG	2400	26
KANPUR	2200	24	AIZWAL	NR	NR
VARANASI	2200	24	DIMAPUR	3000	35
AGRA	2000	25	AGARTALA	2850	32
DEHRADUN	3000	35	SOUTH ZONE	0	0
WEST ZONE			PORT BLAIR	2950	36
RAIPUR	1300	15	HYDERABAD	2400	26
PANAJI	NR	NR	VIJAYWADA	2350	25
AHMEDABAD	1500	22	BENGALURU	2600	28
RAJKOT	1500	17	DHARWAD	2800	29
BHOPAL	2000	22	T.PURAM	4000	43
INDORE	1850	23	ERNAKULAM	3900	41
GWALIOR	2600	28	KOZHIKODE	4000	46
JABALPUR	1300	15	PUDUCHERRY	2200	24
MUMBAI	1700	24	CHENNAI	2200	26
NAGPUR	1300	NR	DINDIGUL	NR	NR
JAIPUR	1300	22	THIRUCHIRAPALLI	1700	19
JODHPUR	NR	NR			
KOTA	1500	20			

(Source: State Civil Supplies Dept)

Disclaimer

The information contained in this document has been compiled by Agriwatch from sources believed to be reliable, such as NHB, Agmarknet, etc. and directly from traders in mandis. However, users of this data are requested to use the information with due caution and crosscheck with other sources. This document is not, and should not be construed as an offer to sell or buy any commodities. This document may not be reproduced, distributed or published without the express consent of SFAC



