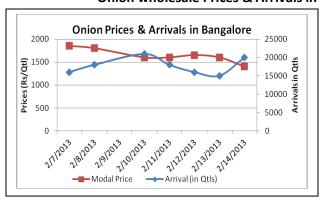
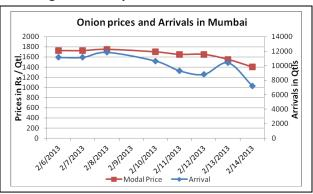
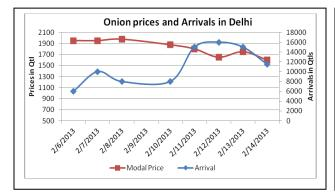
## **Onion Fundamentals:**

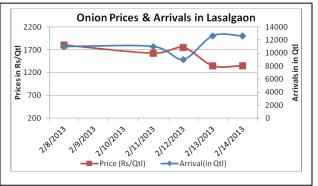
- In Belgaum (Karnataka), onion is coming from Maharashtra and Karnataka region which are contributing approximately 70 and 30% respectively to the total arrival.
- In Delhi Onion is coming from Gujarat and Maharashtra which are contributing approximately 50% each to the total arrival. According to trade sources arrivals have increased by 50-60% in last 3-4 days which has led prices to come down.
- In Solapur, 50% of fresh onion is coming from solapur district only and rest 50% is coming from different districts of Maharashtra region.
- In Eastern India, Maximum retail prices were in Siliguri at Rs 3000/ quintal followed by Kolkata and Cuttack at Rs 2800 and Rs 2500/ quintal respectively.

## Onion wholesale Prices & Arrivals in Producing & Consumption Centers









(Source: AGRIWATCH)

## Onion Prices & Arrivals in Major Mandis as on 13/02/2013

Mandi	Lasalgaon	Pimpalgaon	Bhavnagar	Mumbai	Indore	Bangalore	Belgaum
Price (in Qtl)	1100-1600	1350-1450	800-1050	1200-1600	Close	1200-1600	1400-1600
Arrivals (in Qtl)	12650	8000	34000	7200	Close	20000	6500

Onion Prices & Arrivals in Major Mandis as on 13/02/2013

Mandi	Lasalgaon	Pimpalgaon	Bhavnagar	Mumbai	Indore	Bangalore	Belgaum
Price (in Qtl)	1100-1600	1400-1500	750-1050	800-1300	Close	1400-1800	1400-1600
Arrivals (in Qtl)	12650	12500	35500	10400	Close	15000	6500

(Source: AGRIWATCH)





Onion Prices in major markets - Wholesale vs. Retail as on 14th Feb 2013

Centre	Wholesale Prices (Rs/ qtl)	Retail Price (Rs/ kg)	Centre	Wholesale Prices (Rs/ qtl)	Retail Price (Rs/ kg)
NORTH ZONE			EAST ZONE		
CHANDIGARH	1800	22	PATNA	2300	25
DELHI	1250	28	BHAGALPUR	NR	NR
HISAR	1800	20	RANCHI	NR	28
KARNAL	2500	29	BHUBANESHWAR	2000	24
SHIMLA	2100	25	CUTTACK	2200	25
MANDI	2350	28	SAMBALPUR	2000	24
SRINAGAR	NR	NR	KOLKATA	2200	28
JAMMU	1920	28	SILIGURI	2500	30
AMRITSAR	1900	23	NORTH-EAST ZONE		
LUDHIANA	2000	25	ITANAGAR	2900	35
BATHINDA	1400	21	GUWAHATI	NR	28
LUCKNOW	1600	22	SHILLONG	2400	26
KANPUR	2800	30	AIZWAL	NR	30
VARANASI	2200	24	DIMAPUR	3200	40
AGRA	2000	24	AGARTALA	NR	NR
DEHRADUN	3000	35	SOUTH ZONE		
WEST ZONE			PORT BLAIR	2950	36
RAIPUR	1300	15	HYDERABAD	2200	24
PANAJI	NR	NR	VIJAYWADA	2300	25
AHMEDABAD	1500	22	BENGALURU	1700	19
RAJKOT	1250	14	DHARWAD	2650	28
BHOPAL	2000	22	T.PURAM	4000	43
INDORE	1650	23	ERNAKULAM	3900	41
GWALIOR	2800	30	KOZHIKODE	4000	46
JABALPUR	2600	28	PUDUCHERRY	2400	24
MUMBAI	1550	23	CHENNAI	2200	26
NAGPUR	1200	21	DINDIGUL	NR	NR
JAIPUR	NR	NR	THIRUCHIRAPALLI	1800	20
JODHPUR	1800	25			
KOTA	NR	NR			

(Source: State Civil Supplies Dept)

## Disclaimer

The information contained in this document has been compiled by Agriwatch from sources believed to be reliable, such as NHB, Agmarknet, etc. and directly from traders in mandis. However, users of this data are requested to use the information with due caution and crosscheck with other sources. This document is not, and should not be construed as an offer to sell or buy any commodities. This document may not be reproduced, distributed or published without the express consent of SFAC



