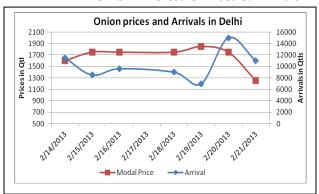
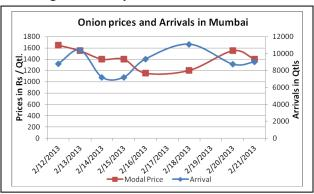
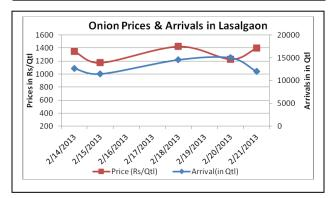
Onion Fundamentals:

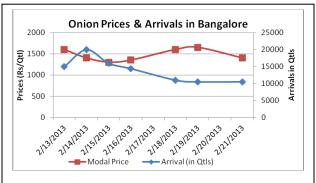
- Prices have fallen in last few days across the country because of increase in release from stockiest and higher supply from producing region like Maharashtra and Gujarat.
- According to trade sources in Bhavnagar (Gujarat) arrivals are expected to be high for next two weeks and prices may remain stable.
- In Northern part of India, maximum retail prices were in Dehradun and Kanpur at Rs 30/kg each and lowest prices were in Bhatinda, Hisar and Chandigarh at Rs 30/kg.
- In Delhi market, prices have fallen down to Rs 1250/ quintal from Rs 1850/ quintal in last 2 days as arrivals have increased by 60%, compared to previous 2 days arrivals.

Onion wholesale Prices & Arrivals in Producing & Consumption Centers









(Source: AGRIWATCH)

Onion Prices & Arrivals in Major Mandis as on 21/02/2013

Mandi	Lasalgaon	Pimpalgaon	Bhavnagar	Mumbai	Indore	Bangalore	Belgaum
Price (in Qtl)	1200-1600	1300-1400	800-1200	1200- 1600	Close	1200-1600	800-1800
Arrivals (in Qtl)	12000	10000	50000	9000	Close	10500	5800

Onion Prices & Arrivals in Major Mandis as on 20/02/2013

Mandi	Lasalgaon	Pimpalgaon	Bhavnagar	Mumbai	Indore	Bangalore	Belgaum
Price (in QtI)	1000-1460	1250-1450	800-1200	1400- 1700	Close	Close	800-1800
Arrivals (in Qtl)	15000	10000	42500	8750	Close	Close	5800

(Source: AGRIWATCH)





Market Intelligence System

Daily Onion Report 22 February, 2013

Onion Prices in major markets - Wholesale vs. Retail as on 21st Feb 2013

Centre	Wholesale Prices (Rs/ qtl)	Retail Price (Rs/ kg)	Centre	Wholesale Prices (Rs/ qtl)	Retail Price (Rs/ kg)
NORTH ZONE			EAST ZONE		
CHANDIGARH	700	20	PATNA	2300	25
DELHI	1250	24	BHAGALPUR	NR	NR
HISAR	1800	20	RANCHI	NR	25
KARNAL	2500	29	BHUBANESHWAR	2000	24
SHIMLA	2100	25	CUTTACK	1800	22
MANDI	2350	28	SAMBALPUR	1800	22
SRINAGAR	NR	NR	KOLKATA	1700	24
JAMMU	1900	22	SILIGURI	2500	30
AMRITSAR	1800	22	NORTH-EAST ZONE		
LUDHIANA	2000	25	ITANAGAR	NR	NR
BATHINDA	1200	20	GUWAHATI	NR	24
LUCKNOW	1600	22	SHILLONG	2400	26
KANPUR	2800	30	AIZWAL	NR	30
VARANASI	2200	24	DIMAPUR	3200	40
AGRA	1600	20	AGARTALA	NR	NR
DEHRADUN	2500	30	SOUTH ZONE		
WEST ZONE			PORT BLAIR	2950	36
RAIPUR	1500	17	HYDERABAD	2000	23
PANAJI	NR	NR	VIJAYWADA	1883	21
AHMEDABAD	1500	22	BENGALURU	2200	24
RAJKOT	1300	15	DHARWAD	2650	27
BHOPAL	2000	22	T.PURAM	NR	NR
INDORE	1650	23	ERNAKULAM	NR	NR
GWALIOR	2200	25	KOZHIKODE	NR	NR
JABALPUR	2600	28	PUDUCHERRY	2000	22
MUMBAI	1550	24	CHENNAI	1700	19
NAGPUR	1200	20	DINDIGUL	NR	NR
JAIPUR	1300	22	THIRUCHIRAPALLI	1800	20
JODHPUR	1200	15			
KOTA	1500	20		/C Clate	C' 'I C I' D I

(Source: State Civil Supplies Dept)

Disclaimer

The information contained in this document has been compiled by Agriwatch from sources believed to be reliable, such as NHB, Agmarknet, etc. and directly from traders in mandis. However, users of this data are requested to use the information with due caution and crosscheck with other sources. This document is not, and should not be construed as an offer to sell or buy any commodities. This document may not be reproduced, distributed or published without the express consent of SFAC



