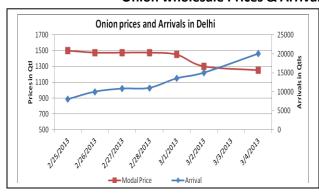
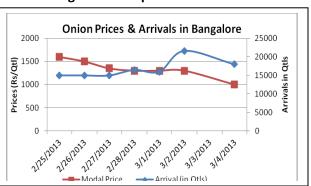
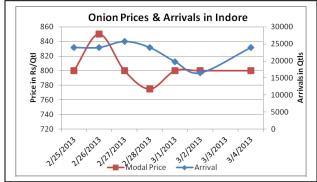
Onion Fundamentals:

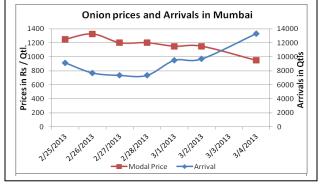
- Sluggish demand was reported from upcountry market and pressurizes the prices.
- In Rajasthan, onion is coming from local region (Sikar) and Gujarat region which are contributing approximately 15% and 85% respectively to the total arrival.
- According to trade sources in Bhavnagar (Gujarat), arrivals are expected to be high for next few days and prices may remain stable.
- In Bangalore, onion is arriving in market from Maharashtra and local region which are contributing approximately 70% and 30% to total arrival.
- In Solapur (Maharashtra), arrivals have declined by approximately 30%, compared to previous two days arrivals. Reason for low arrivals is low prices in market as farmer's expectations are high.

Onion wholesale Prices & Arrivals in Producing & Consumption Centers









(Source: AGRIWATCH)

Onion Prices & Arrivals in Major Mandis as on 4/3/2013

Mandi	Lasalgaon	Pimpalgaon	Bhavnagar	Mumbai	Indore	Bangalore	Belgaum
Price (in Qtl)	800-1000	800-1000	650-1400	800-1100	500-1100	800-1200	500-1200
Arrivals (in Qtl)	10230	15000	40000	13300	24000	18000	8000

Onion Prices & Arrivals in Major Mandis as on 02/03/2013

Mandi	Lasalgaon	Pimpalgaon	Bhavnagar	Mumbai	Indore	Bangalore	Belgaum
Price (in Qtl)	Closed	Closed	825-1300	1000-1300	500-1100	1200-1400	500-1200
Arrivals (in Qtl)	Closed	Closed	34500	9700	16500	21600	8000

(Source: AGRIWATCH)





Market Intelligence System

Daily Onion Report 05 March, 2013

Onion Prices in major markets – Wholesale vs. Retail as on 4th March 2013

	,,,,,,,,,,,,,,,,,,,,,,,,,,,,,,,,,,,,,,,	resale vs. Reta			
Centre	Wholesale Prices (Rs/ qtl)	Retail Price (Rs/ kg)	Centre	Wholesale Prices (Rs/ qtl)	Retail Price (Rs/ kg)
NORTH ZONE			EAST ZONE		
CHANDIGARH	800	20	PATNA	2300	25
DELHI	1100	24	BHAGALPUR	1800	20
HISAR	1800	20	RANCHI	NR	20
KARNAL	2200	25	BHUBANESHWAR	1650	20
SHIMLA	1600	20	CUTTACK	1700	20
MANDI	1700	20	SAMBALPUR	1600	20
SRINAGAR	NR	NR	KOLKATA	1600	24
JAMMU	1800	22	SILIGURI	1500	18
AMRITSAR	1300	17	NORTH-EAST ZONE		
LUDHIANA	1500	20	ITANAGAR	NR	NR
BATHINDA	900	15	GUWAHATI	NR	22
LUCKNOW	1600	22	SHILLONG	2400	26
KANPUR	1500	20	AIZWAL	NR	35
VARANASI	2200	24	DIMAPUR	3200	40
AGRA	2000	25	AGARTALA	2500	29
DEHRADUN	2200	27	SOUTH ZONE		
WEST ZONE			PORT BLAIR	NR	NR
RAIPUR	1500	17	HYDERABAD	1600	18
PANAJI	NR	NR	VIJAYWADA	1750	19
AHMEDABAD	1300	20	BENGALURU	NR	NR
RAJKOT	1000	12	DHARWAD	NR	NR
BHOPAL	1000	12	T.PURAM	4000	43
INDORE	1200	22	ERNAKULAM	3700	39
GWALIOR	2300	25	KOZHIKODE	3700	41
JABALPUR	2600	28	PUDUCHERRY	1600	18
MUMBAI	1150	20	CHENNAI	1700	19
NAGPUR	1200	17	DINDIGUL	NR	NR
JAIPUR	1200	20	THIRUCHIRAPALLI	1800	20
JODHPUR	1500	18		1	
КОТА	1500	20			
·					

(Source: State Civil Supplies Dept)

Disclaimer

The information contained in this document has been compiled by Agriwatch from sources believed to be reliable, such as NHB, Agmarknet, etc. and directly from traders in mandis. However, users of this data are requested to use the information with due caution and crosscheck with other sources. This document is not, and should not be construed as an offer to sell or buy any commodities. This document may not be reproduced, distributed or published without the express consent of SFAC



