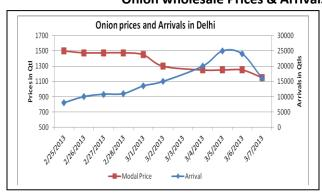
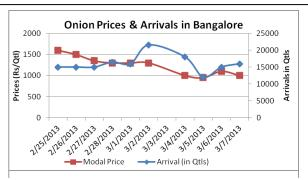
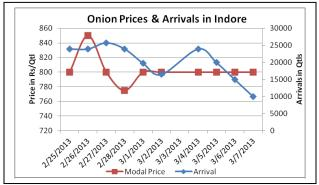
Onion Fundamentals:

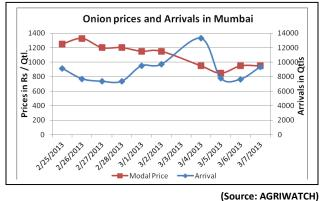
- Onion arrivals in Bhavnagar are good and maximum among all markets across india. Arrivals are expected to be high for next few days.
- In Bangalore, onion is arriving in market from Maharashtra and local region which are contributing approximately 70% and 30% to total arrival.
- In Delhi, onion is coming from Nashik, Pune, Bhavnagar and Haryana. Onion from Maharashtra region is able to fetch high prices Rs. 1500-1600/Qtl.
- Retail price in Delhi has come close to Rs. 20-25/Kg from Rs. 30-35/Kg, a month ago.

Onion wholesale Prices & Arrivals in Producing & Consumption Centers









Onion Prices & Arrivals in Major Mandis as on 7.3.2013

Mandi	Lasalgaon	Pimpalgaon	Bhavnagar	Mumbai	Indore	Bangalore	Belgaum
Price (in Qtl)	800-1125	900-1050	925-1375	800-1100	500-1100	800-1200	500-1000
Arrivals (in Qtl)	9500	10000	36000	9350	10000	16000	15000

Onion Prices & Arrivals in Major Mandis as on 6.3.2013

Mandi	Lasalgaon	Pimpalgaon	Bhavnagar	Mumbai	Indore	Bangalore	Belgaum
Price (in Qtl)	1050-1100	950-1150	900-1425	800-1100	500-1100	1000-1200	500-1000
Arrivals (in Qtl)	8000	15000	30000	7650	15000	15000	15000

(Source: AGRIWATCH)





Market Intelligence System

Daily Onion Report 08 March, 2013

Onion Prices in major markets – Wholesale vs. Retail as on 7th March 2013

Centre	Wholesale Prices (Rs/ qtl)	Retail Price (Rs/ kg)	Centre	Wholesale Prices (Rs/ qtl)	Retail Price (Rs/ kg)
NORTH ZONE			EAST ZONE		
CHANDIGARH	800	20	PATNA 2300		25
DELHI	1063	23	BHAGALPUR	NR	NR
HISAR	NR	NR	RANCHI	NR	20
KARNAL	NR	NR	BHUBANESHWAR	1450	18
SHIMLA	1600	20	CUTTACK	1550	18
MANDI	1700	20	SAMBALPUR	1400	18
SRINAGAR	NR	NR	KOLKATA	1600	24
JAMMU	1700	22	SILIGURI 1500		18
AMRITSAR	1350	17	NORTH-EAST ZONE		
LUDHIANA	NR	NR	ITANAGAR	NR	NR
BATHINDA	900	15	GUWAHATI	NR	20
LUCKNOW	1500	20	SHILLONG	3000	33
KANPUR	1500	20	AIZWAL	NR	35
VARANASI	2000	24	DIMAPUR	3200	40
AGRA	2000	25	AGARTALA	1900	23
DEHRADUN	1900	25	SOUTH ZONE		
WEST ZONE			PORT BLAIR	2400	28
RAIPUR	1500	17	HYDERABAD	1600	18
PANAJI	NR	NR	VIJAYWADA	1550	17
AHMEDABAD	1300	20	BENGALURU	1800	20
RAJKOT	1025	12	DHARWAD	2200	23
BHOPAL	NR	NR	T.PURAM	4000	43
INDORE	1000	20	ERNAKULAM	3700	39
GWALIOR	1800	20	KOZHIKODE	3700	41
JABALPUR	2600	28	PUDUCHERRY	1500	18
MUMBAI	950	20	CHENNAI	1000	13
NAGPUR	1200	17	DINDIGUL	NR	NR
JAIPUR	1200	20	THIRUCHIRAPALLI	1800	20
JODHPUR	NR	NR			
KOTA	NR	NR			

(Source: State Civil Supplies Dept)

Disclaimer

The information contained in this document has been compiled by Agriwatch from sources believed to be reliable, such as NHB, Agmarknet, etc. and directly from traders in mandis. However, users of this data are requested to use the information with due caution and crosscheck with other sources. This document is not, and should not be construed as an offer to sell or buy any commodities. This document may not be reproduced, distributed or published without the express consent of SFAC



