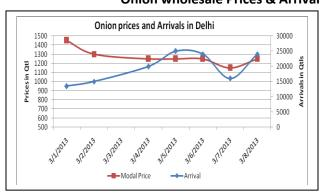
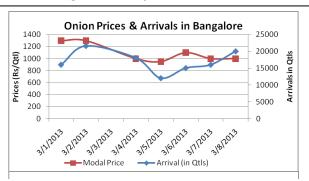
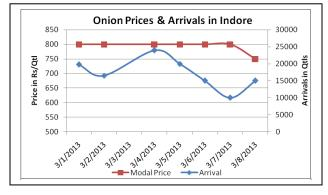
Onion Fundamentals:

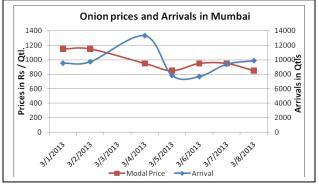
- Prices have softened yesterday in producing region following higher arrivals in the wholesale markets.
- Onion arrivals in Bhavnagar are good and maximum among all markets across india. Arrivals are expected to be high for next few days.
- In Bangalore, onion is arriving in market from Maharashtra and local region which are contributing approximately 70% and 30% to total arrival.
- In Delhi, onion is coming from Nashik, Pune, Bhavnagar and Haryana. Onion from Maharashtra region is able to fetch high prices Rs. 1500-1600/Qtl.
- Retail price in Delhi has come close to Rs. 20-25/Kg from Rs. 30-35/Kg, a month ago.

Onion wholesale Prices & Arrivals in Producing & Consumption Centers









(Source: AGRIWATCH)

Onion Prices & Arrivals in Major Mandis as on 8.3.2013

-								
	Mandi	Lasalgaon	Pimpalgaon	Bhavnagar	Mumbai	Indore	Bangalore	Belgaum
	Price (in Qtl)	1000-1050	950-1050	950-1350	700-1000	400-1100	800-1200	500-1000
	Arrivals (in Qtl)	12500	15000	40000	9850	15000	20000	15000

Onion Prices & Arrivals in Major Mandis as on 7.3.2013

Mandi	Lasalgaon	Pimpalgaon	Bhavnagar	Mumbai	Indore	Bangalore	Belgaum
Price (in Qtl)	800-1125	900-1050	925-1375	800-1100	500-1100	800-1200	500-1000
Arrivals (in Qtl)	9500	10000	36000	9350	10000	16000	15000

(Source: AGRIWATCH)





Market Intelligence System

Daily Onion Report 09 March, 2013

Onion Prices in major markets – Wholesale vs. Retail as on 8th March 2013

Omon Trees in major markets - vinoresure vs. recain as on o - March 2015								
Centre	Wholesale Prices (Rs/ qtl)	Retail Price (Rs/ kg)	Centre	Wholesale Prices (Rs/ qtl)	Retail Price (Rs/ kg)			
NORTH ZONE			EAST ZONE					
CHANDIGARH	800	20	PATNA	NR	NR			
DELHI	1025	23	BHAGALPUR	1600	18			
HISAR	1800	20	RANCHI	NR	20			
KARNAL	2000	22	BHUBANESHWAR	1450	18			
SHIMLA	1600	20	CUTTACK	1550	18			
MANDI	1700	20	SAMBALPUR	1500	18			
SRINAGAR	NR	NR	KOLKATA	1600	24			
JAMMU	NR	NR	SILIGURI	1500	18			
AMRITSAR	1350	17	NORTH-EAST ZONE					
LUDHIANA	NR	NR	ITANAGAR	NR	NR			
BATHINDA	NR	NR	GUWAHATI	NR	20			
LUCKNOW	1500	20	SHILLONG	3000	33			
KANPUR	1500	20	AIZWAL	NR	30			
VARANASI	2000	22	DIMAPUR	3200	40			
AGRA	2000	25	AGARTALA	1900	23			
DEHRADUN	1900	25	SOUTH ZONE					
WEST ZONE			PORT BLAIR	NR	NR			
RAIPUR	1500	17	HYDERABAD	1600	18			
PANAJI	NR	NR	VIJAYWADA	1550	17			
AHMEDABAD	1300	20	BENGALURU	1800	20			
RAJKOT	800	10	DHARWAD	2200	23			
BHOPAL	1000	12	T.PURAM	4000	43			
INDORE	975	18	ERNAKULAM	3700	39			
GWALIOR	1800	20	KOZHIKODE	3700	41			
JABALPUR	2600	28	PUDUCHERRY	1500	18			
MUMBAI	950	20	CHENNAI	1000	13			
NAGPUR	1200	17	DINDIGUL	NR	NR			
JAIPUR	1200	20	THIRUCHIRAPALLI	1800	20			
JODHPUR	1600	20						
KOTA	NR	NR						
KOTA	INIX	INIX						

(Source: State Civil Supplies Dept)

Disclaimer

The information contained in this document has been compiled by Agriwatch from sources believed to be reliable, such as NHB, Agmarknet, etc. and directly from traders in mandis. However, users of this data are requested to use the information with due caution and crosscheck with other sources. This document is not, and should not be construed as an offer to sell or buy any commodities. This document may not be reproduced, distributed or published without the express consent of SFAC



