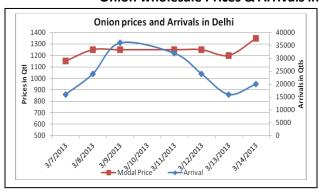
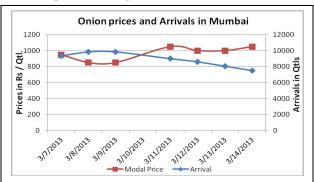
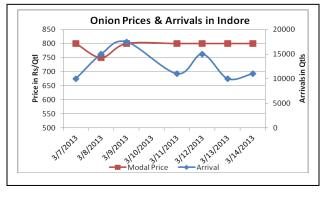
Onion Fundamentals:

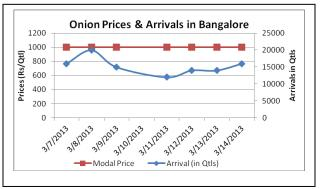
- According to trade sources, prices of onion in Maharashtra are expected to range bound until crop from 'Mahuva' and 'Sukhsagar' variety from West Bengal gets over. Once this crop gets over, prices in Maharashtra are expected to strengthen as Rabi crop is less due to lesser rainfalls.
- In Delhi, onion is arriving in market from Maharashtra region, Gujarat (Mahuva) region and M.P region which are contributing approximately 50%, 30% and 20% respectively. Prices are continuously stable from last 4-5 days and hovering in the range of Rs 1000 to Rs 1500/ quintal.
- In Bangalore, onion is arriving in market from Maharashtra region and local region (Bijapur and Gulbarga) which are contributing approximately 75% and 25% respectively.
- In Northern India, maximum wholesale prices were in Hisar at Rs 2500 followed by Varanasi and Mandi at Rs 2000 and Rs 1700/ quintal respectively.

Onion wholesale Prices & Arrivals in Producing & Consumption Centers









(Source: AGRIWATCH)

Onion Prices & Arrivals in Major Mandis as on 14.3.2013

Mandis	Lasalgaon	Pimpalgaon	Bhavnagar	Mumbai	Indore	Bangalore	Belgaum
Price (Rs/Qtl)	700-1115	850-950	1000-1200	900-1200	500-1100	800-1200	500-1250
Arrivals (QtI)	7000	1800	32500	7500	11000	16000	16000

Onion Prices & Arrivals in Major Mandis as on 13.3.2013

Mandis	Lasalgaon	Pimpalgaon	Bhavnagar	Mumbai	Indore	Bangalore	Belgaum
Price (Rs/Qtl)	1000	1050-1100	1000-1250	800-1200	500-1100	800-1200	500-1250
Arrivals (Qtl)	5000	3000	32500	8050	10000	14000	16000

(Source: AGRIWATCH)





Market Intelligence System

Daily Onion Report 15 March, 2013

Onion Prices in major markets – Wholesale vs. Retail as on 14th March 2013

Centre	Wholesale Prices (Rs/ qtl)	Retail Price (Rs/ kg)	Centre	Wholesale Prices (Rs/ qtl)	Retail Price (Rs/ kg)
NORTH ZONE			EAST ZONE		
CHANDIGARH	800	20	PATNA	1400	16
DELHI	1125	21	BHAGALPUR	1600	18
HISAR	2500	27	RANCHI	NR	18
KARNAL	1900	21	BHUBANESHWAR	1500	18
SHIMLA	1600	20	CUTTACK	1400	17
MANDI	1700	20	SAMBALPUR	1400	18
SRINAGAR	NR	NR	ROURKELA	1400	18
JAMMU	1700	20	KOLKATA	1100	18
AMRITSAR	1100	15	SILIGURI		
LUDHIANA	NR	NR	NORTH-EAST ZONE	0	0
BATHINDA	NR	NR	ITANAGAR	2900	35
LUCKNOW	1500	20	GUWAHATI	NR	18
KANPUR	1500	20	SHILLONG	3000	33
VARANASI	2000	22	AIZWAL	NR	35
AGRA	1600	20	DIMAPUR	3200	40
DEHRADUN	NR	NR	AGARTALA		
WEST ZONE			SOUTH ZONE	0	0
RAIPUR	1500	17	PORT BLAIR	NR	NR
PANAJI	NR	NR	HYDERABAD	1800	20
AHMEDABAD	1250	19	VIJAYWADA	1550	17
RAJKOT	900	11	VISAKHAPATNAM	1733	22
BHOPAL	1000	12	BENGALURU	1700	19
INDORE	975	16	DHARWAD	2200	23
GWALIOR	1800	20	T.PURAM	3900	41
JABALPUR	2600	28	ERNAKULAM	3700	39
MUMBAI	1000	20	KOZHIKODE	3600	40
NAGPUR	1200	17	PUDUCHERRY	1500	18
JAIPUR	1200	20	CHENNAI	1000	14
JODHPUR	NR	NR	DINDIGUL	NR	NR
КОТА	1500	20	THIRUCHIRAPALLI	1300	17

(Source: State Civil Supplies Dept)

Disclaimer

The information contained in this document has been compiled by Agriwatch from sources believed to be reliable, such as NHB, Agmarknet, etc. and directly from traders in mandis. However, users of this data are requested to use the information with due caution and crosscheck with other sources. This document is not, and should not be construed as an offer to sell or buy any commodities. This document may not be reproduced, distributed or published without the express consent of SFAC



