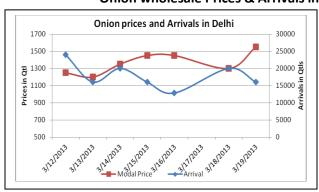
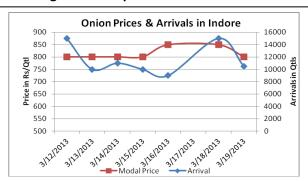
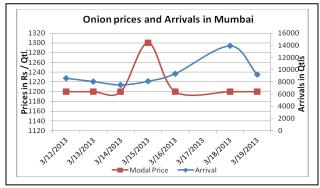
#### **Onion Fundamentals:**

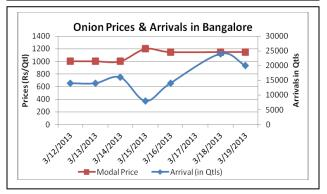
- In Delhi, Onion is arriving in market from Rajasthan, Indore, mahuva and Maharashtra. According to trade sources, maximum prices are being fetched by Maharashtra region onion.
- According to trade sources, harvesting of Rabi onion crop which was sown early has started arriving in the markets. The main harvesting of crop will take place in April.
- In Lasalgaon market average modal prices have fallen to Rs 877/ quintal from Rs 1025/ quintal in last 4-5 days.
- In North East part of India, maximum retail onion prices were seen in Dimapur at Rs 4000/ quintal followed by Itanagar and Shillong at Rs 35 and Rs 21/kg respectively.

## Onion wholesale Prices & Arrivals in Producing & Consumption Centers









(Source: AGRIWATCH)

### Onion Prices & Arrivals in Major Mandis as on 19.3.2013

Mandis	Lasalgaon	Pimpalgaon	Bhavnagar	Mumbai	Indore	Bangalore	Belgaum
Price (Rs/Qtl)	651-1175	1000-1100	1025-1110	900-1200	500-1100	1000-1300	Closed
Arrivals (QtI)	15000	25000	29500	9200	10500	20000	Closed

Onion Prices & Arrivals in Major Mandis as on 18.3.2013

Mandis	Lasalgaon	Pimpalgaon	Bhavnagar	Mumbai	Indore	Bangalore	Belgaum
Price (Rs/Qtl)	600-1165	600-1165	1000-1150	900-1200	500-1200	1000-1300	600-1200
Arrivals (Qtl)	16000	13000	29500	13900	15000	24000	15000

(Source: AGRIWATCH)





## **Market Intelligence System**

# **Daily Onion Report** 20 March, 2013

Onion Prices in major markets – Wholesale vs. Retail as on 19<sup>th</sup> March 2013

Centre	Wholesale Prices (Rs/ qtl)	Retail Price (Rs/ kg)	Centre	Wholesale Prices (Rs/ qtl)	Retail Price (Rs/ kg)
NORTH ZONE			EAST ZONE		
CHANDIGARH	800	20	PATNA	1400	16
DELHI	1150	20	BHAGALPUR	1300	16
HISAR	2500	27	RANCHI	NR	17
KARNAL	1700	20	BHUBANESHWAR	1500	18
SHIMLA	1600	20	CUTTACK	1500	18
MANDI	1700	20	SAMBALPUR	1450	18
SRINAGAR	NR	NR	ROURKELA	1500	19
JAMMU	1700	20	KOLKATA	1000	16
AMRITSAR	1300	17	SILIGURI		
LUDHIANA	1500	20	NORTH-EAST ZONE		
BATHINDA	NR	NR	ITANAGAR	2900	35
LUCKNOW	1500	20	GUWAHATI	NR	18
KANPUR	1500	20	SHILLONG	1800	21
VARANASI	2000	22	AIZWAL	NR	35
AGRA	1600	20	DIMAPUR	3200	40
DEHRADUN	1900	25	AGARTALA		
WEST ZONE			SOUTH ZONE		
RAIPUR	1500	17	PORT BLAIR	NR	NR
PANAJI	NR	NR	HYDERABAD	1600	18
AHMEDABAD	1250	19	VIJAYWADA	1533	17
RAJKOT	955	12	VISAKHAPATNAM	1733	22
BHOPAL	NR	NR	BENGALURU	1700	19
INDORE	975	16	DHARWAD	1950	21
GWALIOR	2500	28	T.PURAM	3900	41
JABALPUR	1600	18	ERNAKULAM	3600	37
MUMBAI	1050	20	KOZHIKODE	3600	40
NAGPUR	1200	17	PUDUCHERRY	1600	18
JAIPUR	1100	18	CHENNAI	1400	18
JODHPUR	1600	20	DINDIGUL	NR	NR
KOTA	NR	NR	THIRUCHIRAPALLI	1300	17
	<u> </u>			i	

(Source: State Civil Supplies Dept)

## Disclaimer

The information contained in this document has been compiled by Agriwatch from sources believed to be reliable, such as NHB, Agmarknet, etc. and directly from traders in mandis. However, users of this data are requested to use the information with due caution and crosscheck with other sources. This document is not, and should not be construed as an offer to sell or buy any commodities. This document may not be reproduced, distributed or published without the express consent of SFAC



