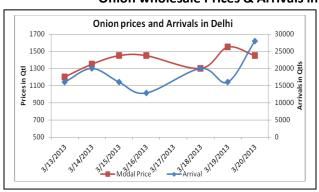
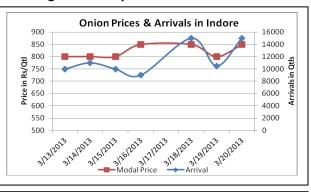
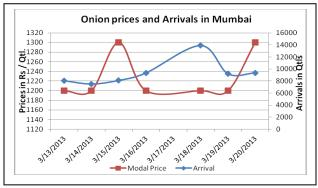
## **Onion Fundamentals:**

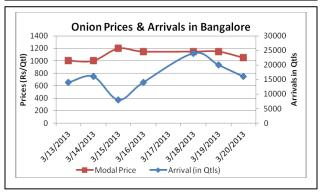
- In Bangalore, onion is arriving in market from local and Maharashtra region which are contributing approximately 25% and 75% respectively to the total arrival.
- According to trade sources in Bangalore onion from Maharashtra region is able to fetch maximum prices between Rs 1200-1300/ quintal.
- In Delhi, Onion is arriving in market from Rajasthan, Indore, mahuva and Maharashtra. According to trade sources, maximum prices are being fetched by Maharashtra region onion.
- In Eastern part of India, maximum prices were seen in Rourkela at Rs 1900/ quintal followed by Sambalpur and Ranchi at Rs 1800 and Rs 1700/ quintal.

## Onion wholesale Prices & Arrivals in Producing & Consumption Centers









(Source: AGRIWATCH)

## Onion Prices & Arrivals in Major Mandis as on 20.3.2013

Mandis	Lasalgaon	Pimpalgaon	Bhavnagar	Mumbai	Indore	Bangalore	Belgaum
Price (Rs/Qtl)	551-1126	850-1070	1000-1140	1000-1300	500-1200	800-1300	500-1300
Arrivals (QtI)	10000	9000	25500	9350	15000	16000	10500

Onion Prices & Arrivals in Major Mandis as on 19.3.2013

Mandis	Lasalgaon	Pimpalgaon	Bhavnagar	Mumbai	Indore	Bangalore	Belgaum
Price (Rs/Qtl)	651-1175	1000-1100	1025-1110	900-1200	500-1100	1000-1300	Closed
Arrivals (Qtl)	15000	25000	29500	9200	10500	20000	Closed

(Source: AGRIWATCH)





21 March, 2013

Onion Prices in major markets – Wholesale vs. Retail as on 20<sup>th</sup> March 2013

Centre	Wholesale Prices (Rs/ qtl)	Retail Price (Rs/ kg)	Centre	Wholesale Prices (Rs/ qtl)	Retail Price (Rs/ kg)
NORTH ZONE			EAST ZONE		
CHANDIGARH	800	20	PATNA	1400	16
DELHI	1150	21	BHAGALPUR	NR	NR
HISAR	2500	27	RANCHI	NR	17
KARNAL	1800	21	BHUBANESHWAR	1500	18
SHIMLA	1600	20	CUTTACK	NR	NR
MANDI	1700	20	SAMBALPUR	1450	18
SRINAGAR	NR	NR	ROURKELA	1500	19
JAMMU	1600	20	KOLKATA	1000	16
AMRITSAR	1300	17	SILIGURI		
LUDHIANA	1500	20	NORTH-EAST ZONE		
BATHINDA	1000	16	ITANAGAR	NR	NR
LUCKNOW	1500	20	GUWAHATI	NR	18
KANPUR	1500	20	SHILLONG	1800	21
VARANASI	2000	22	AIZWAL	NR	35
AGRA	1600	20	DIMAPUR	NR	NR
DEHRADUN	1900	25	AGARTALA		
WEST ZONE			SOUTH ZONE		
RAIPUR	1500	17	PORT BLAIR	2600	28
PANAJI	NR	NR	HYDERABAD	1600	18
AHMEDABAD	1250	19	VIJAYWADA	1533	17
RAJKOT	910	12	VISAKHAPATNAM	1733	22
BHOPAL	1000	12	BENGALURU	1700	19
INDORE	975	16	DHARWAD	1950	21
GWALIOR	2500	28	T.PURAM	3900	41
JABALPUR	1600	18	ERNAKULAM	3600	37
MUMBAI	1050	20	KOZHIKODE	3600	40
NAGPUR	1200	17	PUDUCHERRY	1600	18
JAIPUR	1100	18	CHENNAI	1300	16
JODHPUR	1400	17	DINDIGUL	NR	NR
KOTA	NR	NR	THIRUCHIRAPALLI	1300	17

(Source: State Civil Supplies Dept)

## Disclaimer

The information contained in this document has been compiled by Agriwatch from sources believed to be reliable, such as NHB, Agmarknet, etc. and directly from traders in mandis. However, users of this data are requested to use the information with due caution and crosscheck with other sources. This document is not, and should not be construed as an offer to sell or buy any commodities. This document may not be reproduced, distributed or published without the express consent of SFAC



