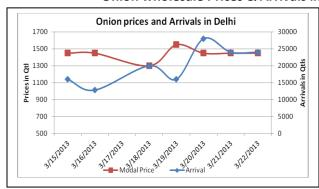
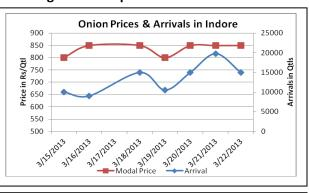
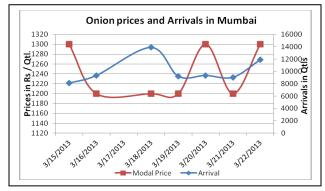
#### **Onion Fundamentals:**

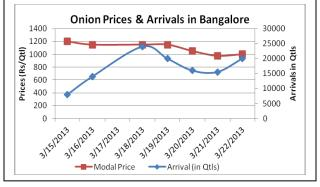
- In Indore onion are arriving in market from local region only which are trading in the range of Rs 500 to Rs 1200/ quintal from last 4-5 days.
- In Nashik (Maharashtra), Yeola, Malegaon, Nandgaon and Chandwad tehsil onion is not affected by pest and fungus due to clear Weather.
- In Nashik, productivity is more as compared to previous year because of proper fertilizer and water availability as area is expected to be less by 35-40% of total area.
- In Delhi, Onion is arriving in market from Rajasthan, Indore, mahuva and Maharashtra. According to trade sources, maximum prices are being fetched by Maharashtra region onion.

### Onion wholesale Prices & Arrivals in Producing & Consumption Centers









(Source: AGRIWATCH)

#### Onion Prices & Arrivals in Major Mandis as on 22.3.2013

Mandis	Lasalgaon	Pimpalgaon	Bhavnagar	Mumbai	Indore	Bangalore	Belgaum
Price (Rs/Qtl)	700-1076	900-1000	1050-1200	1100-1300	500-1200	800-1200	500-1300
Arrivals (Qtl)	11250	12500	18500	11900	15000	20000	10500

#### Onion Prices & Arrivals in Major Mandis as on 21.3.2013

Mandis	Lasalgaon	Pimpalgaon	Bhavnagar	Mumbai	Indore	Bangalore	Belgaum
Price (Rs/Qtl)	540-1125	900-1050	1125-1175	900-1200	500-1200	600-1350	500-1300
Arrivals (Qtl)	13000	17500	22000	9050	19800	15521	10500

(Source: AGRIWATCH)





## **Market Intelligence System**

# Daily Onion Report

23 March, 2013

Onion Prices in major markets – Wholesale vs. Retail as on 22<sup>nd</sup> March 2013

Centre	Wholesale Prices (Rs/ qtl)	Retail Price (Rs/ kg)	Centre	Wholesale Prices (Rs/ qtl)	Retail Price (Rs/ kg)
NORTH ZONE			EAST ZONE		
CHANDIGARH	800	20	PATNA	NA	NA
DELHI	1150	21	BHAGALPUR	NA	NA
HISAR	2500	27	RANCHI	NA	NA
KARNAL	1800	21	BHUBANESHWAR	1500	18
SHIMLA	1600	20	CUTTACK	1500	18
MANDI	1700	20	SAMBALPUR	1450	18
SRINAGAR	NA	NA	ROURKELA	1500	19
JAMMU	1600	22	KOLKATA	1000	16
AMRITSAR	1300	17	SILIGURI		
LUDHIANA	NA	NA	NORTH-EAST ZONE		
BATHINDA	NA	NA	ITANAGAR	NA	NA
LUCKNOW	1500	20	GUWAHATI	NA	18
KANPUR	1500	20	SHILLONG	1800	21
VARANASI	2000	22	AIZWAL	NR	30
AGRA	1600	20	DIMAPUR	NA	NA
DEHRADUN	1900	25	AGARTALA		
WEST ZONE			SOUTH ZONE		
RAIPUR	1500	17	PORT BLAIR	NA	NA
PANAJI	NA	NA	HYDERABAD	1600	18
AHMEDABAD	1250	19	VIJAYWADA	1633	18
RAJKOT	900	12	VISAKHAPATNAM	1733	22
BHOPAL	NA	NA	BENGALURU	1700	19
INDORE	975	16	DHARWAD	1950	21
GWALIOR	2500	28	T.PURAM	3900	41
JABALPUR	1600	18	ERNAKULAM	3600	37
MUMBAI	1050	20	KOZHIKODE	3600	40
NAGPUR	1200	17	PUDUCHERRY	1600	18
JAIPUR	NA	18	CHENNAI	1200	15
JODHPUR	1500	NA	DINDIGUL	NA	NA
KOTA	NA	NA	THIRUCHIRAPALLI	1300	17
	1	1		l .	l .

(Source: State Civil Supplies Dept)

#### Disclaimer

The information contained in this document has been compiled by Agriwatch from sources believed to be reliable, such as NHB, Agmarknet, etc. and directly from traders in mandis. However, users of this data are requested to use the information with due caution and crosscheck with other sources. This document is not, and should not be construed as an offer to sell or buy any commodities. This document may not be reproduced, distributed or published without the express consent of SFAC



