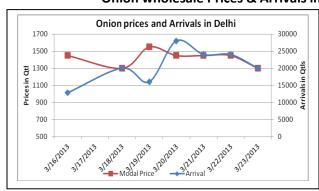
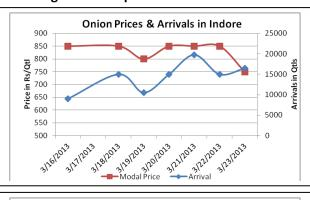
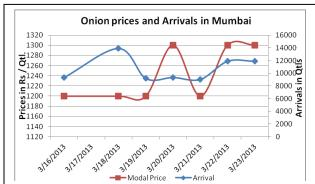
Onion Fundamentals:

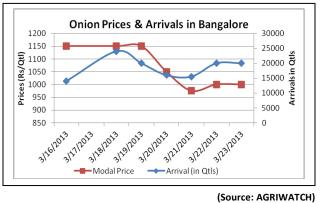
- According to trade sources in Nasik region, rabi onion area is lower by 35-40% compared to previous year but water and fertilizers were sufficient for sown area. So it is expected that productivity may increase.
- Production of onion in Bihar is also expected to rise marginally to 12.8 lakh tons in 2012-13 from 12.36 lakh tons in the previous year. Gujarat's onion production would remain flat at 15.62 lakh tones.
- In Indore onion are arriving in market from local region only which are trading in the range of Rs 500 to Rs 1200/ quintal from last 4-5 days.
- In Nashik (Maharashtra), Yeola, Malegaon, Nandgaon and Chandwad tehsil onion is not affected by pest and fungus due to clear Weather.

Onion wholesale Prices & Arrivals in Producing & Consumption Centers









Onion Prices & Arrivals in Major Mandis as on 23.3.2013

Mandis Lasalgaon Pimpalgaon Bhavnagar Mumbai Indore Bangalore Belgaum Price (Rs/Qtl) 1100-1300 400-1300 Closed Closed 1140-1190 500-1000 800-1200 Arrivals (QtI) 25500 11900 16500 20000 9000

Onion Prices & Arrivals in Major Mandis as on 22.3.2013

Mandis	Lasalgaon	Pimpalgaon	Bhavnagar	Mumbai	Indore	Bangalore	Belgaum
Price (Rs/Qtl)	700-1076	900-1000	1050-1200	1100-1300	500-1200	800-1200	500-1300
Arrivals (Qtl)	11250	12500	18500	11900	15000	20000	10500

(Source: AGRIWATCH)





Onion Prices in major markets – Wholesale vs. Retail as on 23rd March 2013

Onion Prices in major markets – wholesale vs. Retail as on 23rd Warch 2013										
Centre	Wholesale Prices (Rs/ qtl)	Retail Price (Rs/ kg)	Centre	Wholesale Prices (Rs/ qtl)	Retail Price (Rs/ kg)					
NORTH ZONE			EAST ZONE							
CHANDIGARH	800	20	PATNA	NA	NA					
DELHI	1150	21	BHAGALPUR	NA	NA					
HISAR	2500	27	RANCHI	NA	NA					
KARNAL	1800	21	BHUBANESHWAR	1500	18					
SHIMLA	1600	20	CUTTACK	1500	18					
MANDI	1700	20	SAMBALPUR	1450	18					
SRINAGAR	NA	NA	ROURKELA	1500	19					
JAMMU	1600	22	KOLKATA	1000	16					
AMRITSAR	1300	17	SILIGURI							
LUDHIANA	NA	NA	NORTH-EAST ZONE							
BATHINDA	NA	NA	ITANAGAR	NA	NA					
LUCKNOW	1500	20	GUWAHATI	NA	18					
KANPUR	1500	20	SHILLONG	1800	21					
VARANASI	2000	22	AIZWAL	NR	30					
AGRA	1600	20	DIMAPUR	NA	NA					
DEHRADUN	1900	25	AGARTALA							
WEST ZONE			SOUTH ZONE							
RAIPUR	1500	17	PORT BLAIR	NA	NA					
PANAJI	NA	NA	HYDERABAD	1600	18					
AHMEDABAD	1250	19	VIJAYWADA	1633	18					
RAJKOT	900	12	VISAKHAPATNAM	1733	22					
BHOPAL	NA	NA	BENGALURU	1700	19					
INDORE	975	16	DHARWAD	1950	21					
GWALIOR	2500	28	T.PURAM	3900	41					
JABALPUR	1600	18	ERNAKULAM	3600	37					
MUMBAI	1050	20	KOZHIKODE	3600	40					
NAGPUR	1200	17	PUDUCHERRY	1600	18					
JAIPUR	NA	18	CHENNAI	1200	15					
JODHPUR	1500	NA	DINDIGUL	NA	NA					
KOTA	NA	NA	THIRUCHIRAPALLI	1300	17					

(Source: State Civil Supplies Dept)

Disclaime

The information contained in this document has been compiled by Agriwatch from sources believed to be reliable, such as NHB, Agmarknet, etc. and directly from traders in mandis. However, users of this data are requested to use the information with due caution and crosscheck with other sources. This document is not, and should not be construed as an offer to sell or buy any commodities. This document may not be reproduced, distributed or published without the express consent of SFAC



