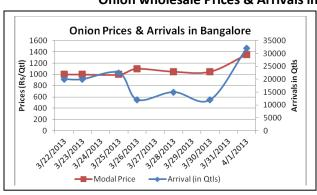
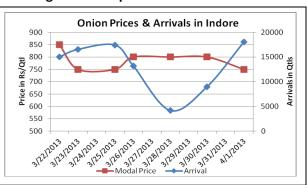
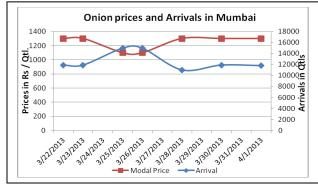
Onion Fundamentals:

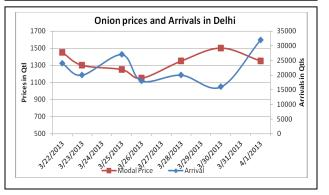
- According to news sources, government today ruled out banning export of onion saying the rise in domestic prices was "temporary" caused by unseasonable rains and mandi closures.
- In Bangalore, onion is arriving in market from Maharashtra region and local region which are contributing approximately 70% and 30% respectively.
- In Maharashtra, Lasalgaon and Pimpalgaon market which were closed from last few days are expected to start trade from today.
- According to news sources in Pune, State government is assisting NHRDF to start onion processing centers, which will also map the actual onion plantation, accurate production and processing.

Onion wholesale Prices & Arrivals in Producing & Consumption Centers









(Source: AGRIWATCH)

Onion Prices & Arrivals in Major Mandis as on 01.4.2013

Mandis	Lasalgaon	Pimpalgaon	Bhavnagar	Mumbai	Indore	Bangalore	Belgaum
Price (Rs/Qtl)	Close	Close	Close	1000-1300	500-1000	900-1300	750-1450
Arrivals (Qtl)	Close	Close	Close	11800	18000	16500	600

Onion Prices & Arrivals in Major Mandis as on 30.3.2013

Mandis	Lasalgaon	Pimpalgaon	Bhavnagar	Mumbai	Indore	Bangalore	Belgaum
Price (Rs/Qtl)	Close	Close	Close	1000-1300	500-1100	800-1300	700-1500
Arrivals (Qtl)	Close	Close	Close	11900	9000	12000	4000

(Source: AGRIWATCH)





Onion Prices in major markets – Wholesale vs. Retail as on 1st April 2013

Centre	Wholesale Prices (Rs/ qtl)	Retail Price (Rs/ kg)	Centre	Wholesale Prices (Rs/ qtl)	Retail Price (Rs/ kg)
NORTH ZONE			EAST ZONE		
CHANDIGARH	800	20	PATNA	1400	16
DELHI	1163	22	BHAGALPUR	1200	14
HISAR	2500	27	RANCHI	NR	16
KARNAL	1800	21	BHUBANESHWAR	NR	NR
SHIMLA	1600	20	CUTTACK	NR	NR
MANDI	1700	20	SAMBALPUR	NR	NR
SRINAGAR	NR	NR	ROURKELA	NR	NR
JAMMU	1500	20	KOLKATA	900	16
AMRITSAR	1200	16	SILIGURI		
LUDHIANA	2000	25	NORTH-EAST ZONE		
BATHINDA	1000	16	ITANAGAR	NR	NR
LUCKNOW	1500	20	GUWAHATI	NR	18
KANPUR	1500	20	SHILLONG	NR	NR
VARANASI	2000	22	AIZWAL	NR	NR
AGRA	1600	20	DIMAPUR	2800	30
DEHRADUN	1600	20	AGARTALA		
WEST ZONE			SOUTH ZONE		
RAIPUR	1500	17	PORT BLAIR	NR	NR
PANAJI	NR	NR	HYDERABAD	1400	16
AHMEDABAD	1250	19	VIJAYWADA	1633	18
RAJKOT	1050	13	VISAKHAPATNAM	1633	21
BHOPAL	NR	NR	BENGALURU	1600	18
INDORE	1000	16	DHARWAD	1900	20
GWALIOR	1800	20	T.PURAM	3900	41
JABALPUR	1500	17	ERNAKULAM	3600	37
MUMBAI	1150	22	KOZHIKODE	3600	40
NAGPUR	1100	17	PUDUCHERRY	1700	20
JAIPUR	1100	18	CHENNAI	1200	16
JODHPUR	1600	20	DINDIGUL	NR	NR
KOTA	NR	NR	THIRUCHIRAPALLI	1300	17

(Source: State Civil Supplies Dept)

Disclaimer

The information contained in this document has been compiled by Agriwatch from sources believed to be reliable, such as NHB, Agmarknet, etc. and directly from traders in mandis. However, users of this data are requested to use the information with due caution and crosscheck with other sources. This document is not, and should not be construed as an offer to sell or buy any commodities. This document may not be reproduced, distributed or published without the express consent of SFAC



