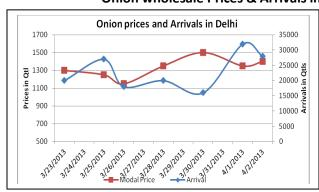
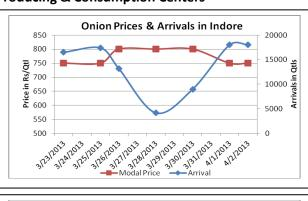
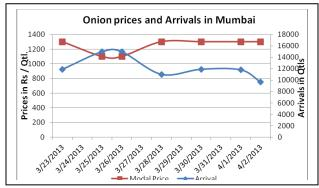
## **Onion Fundamentals:**

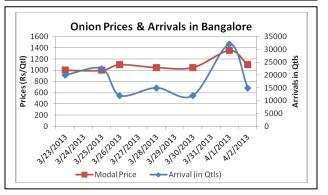
- In Lasalgaon market of Maharashtra, market was opened today with modal price of Rs 930/ quintal which showed a jump of 10% in prices.
- According to news sources, government has ruled out banning export of onion saying the rise in domestic prices was "temporary" caused by unseasonable rains and mandi closures.
- In Bangalore, onion is arriving in market from Maharashtra region and local region which are contributing approximately 70% and 30% respectively.
- In North East part of India maximum retail prices were in Itanagar and Aizwal at Rs 3500/ quintal followed by Dimapur and Shillong at Rs 3000 and Rs 2100/ quintal respectively.

## Onion wholesale Prices & Arrivals in Producing & Consumption Centers









(Source: AGRIWATCH)

## Onion Prices & Arrivals in Major Mandis as on 02.4.2013

Mandis	Lasalgaon	Pimpalgaon	Bhavnagar	Mumbai	Indore	Bangalore	Belgaum
Price (Rs/Qtl)	700-1170	600-1125	850-1270	1100-1300	500-1000	900-1300	Close
Arrivals (Qtl)	17500	23000	16500	9650	18000	15000	Close

Onion Prices & Arrivals in Major Mandis as on 01.4.2013

Mandis	Lasalgaon	Pimpalgaon	Bhavnagar	Mumbai	Indore	Bangalore	Belgaum
Price (Rs/Qtl)	Close	Close	Close	1000-1300	500-1000	900-1300	750-1450
Arrivals (Qtl)	Close	Close	Close	11800	18000	16500	600

(Source: AGRIWATCH)





Onion Prices in major markets – Wholesale vs. Retail as on 2<sup>nd</sup> April 2013

Centre	Wholesale Prices (Rs/ qtl)	Retail Price (Rs/ kg)	Centre	Wholesale Prices (Rs/ qtl)	Retail Price (Rs/ kg)
NORTH ZONE			EAST ZONE		
CHANDIGARH	800	20	PATNA	1400	16
DELHI	1163	22	BHAGALPUR	1200	14
HISAR	2500	27	RANCHI	NR	16
KARNAL	1800	21	BHUBANESHWAR	1500	18
SHIMLA	1600	20	CUTTACK	1500	18
MANDI	1700	20	SAMBALPUR	1500	18
SRINAGAR	NR	25	ROURKELA	1400	18
JAMMU	1500	22	KOLKATA	900	16
AMRITSAR	1200	16	SILIGURI		
LUDHIANA	NR	NR	NORTH-EAST ZONE		
BATHINDA	1000	16	ITANAGAR	2900	35
LUCKNOW	1500	20	GUWAHATI	NR	18
KANPUR	1500	20	SHILLONG	1800	21
VARANASI	2000	22	AIZWAL	NR	35
AGRA	1600	20	DIMAPUR	2800	30
DEHRADUN	1600	20	AGARTALA		
WEST ZONE			SOUTH ZONE		
RAIPUR	1500	17	PORT BLAIR	NR	NR
PANAJI	NR	NR	HYDERABAD	1400	16
AHMEDABAD	1250	19	VIJAYWADA	1633	18
RAJKOT	1050	13	VISAKHAPATNAM	1633	21
BHOPAL	1000	12	BENGALURU	1600	18
INDORE	1000	16	DHARWAD	1900	20
GWALIOR	1800	20	T.PURAM	3900	41
JABALPUR	1500	17	ERNAKULAM	3400	36
MUMBAI	1150	22	KOZHIKODE	3500	40
NAGPUR	1100	17	PUDUCHERRY	1700	20
JAIPUR	1100	18	CHENNAI	1200	15
JODHPUR	1600	20	DINDIGUL	NR	NR
KOTA	1500	20	THIRUCHIRAPALLI	1200	16

(Source: State Civil Supplies Dept)

## Disclaimer

The information contained in this document has been compiled by Agriwatch from sources believed to be reliable, such as NHB, Agmarknet, etc. and directly from traders in mandis. However, users of this data are requested to use the information with due caution and crosscheck with other sources. This document is not, and should not be construed as an offer to sell or buy any commodities. This document may not be reproduced, distributed or published without the express consent of SFAC



