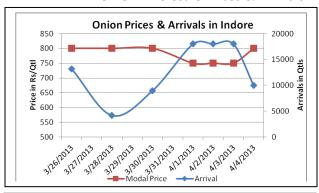
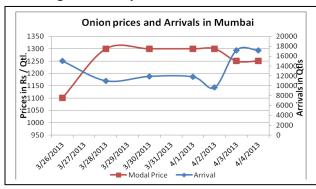
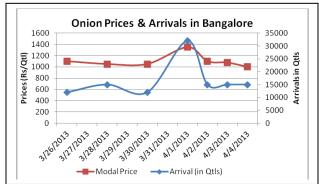
Onion Fundamentals:

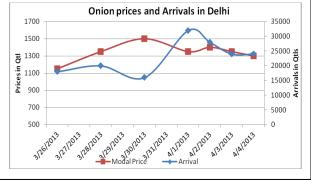
- In Delhi arrivals have increased from 21000 quintals to 17000 quintals whereas modal prices have increased to Rs 1450/ quintal from Rs 1250/ quintal.
- In Hyderabad, arrivals have increased by 2-3 times in last few days whereas prices have fallen down Rs 1000/ quintal from Rs 1300/ quintal in last few days.
- In Lasalgaon market of Maharashtra, market modal price of onion is Rs 930/ quintal as compared to Rs 850/ quintal in last 3-4 days. Prices have increased by approximately 10% with increase in arrivals as there is good demand for rabi onion for stocking purpose.
- In North India, maximum retail prices were in Hisar, Jammu and Srinagar at Rs 2700, Rs 2500 and Rs 2400/ quintal. Minimum prices were recorded in Bathinda and Amritsar at Rs 1600/ quintal in both markets.

Onion wholesale Prices & Arrivals in Producing & Consumption Centers









(Source: AGRIWATCH)

Onion Prices & Arrivals in Major Mandis as on 04.4.2013

omon i nees a fantais in major manais as on om messas							
Mandis	Lasalgaon	Pimpalgaon	Bhavnagar	Mumbai	Indore	Bangalore	Belgaum
Price (Rs/Qtl)	700-1123	700-1051	850-1250	1000-1250	500-1000	800-1200	600-1400
Arrivals (Qtl)	18750	21500	21500	17200	10000	15000	4000

Onion Prices & Arrivals in Major Mandis as on 03.4.2013

Mandis	Lasalgaon	Pimpalgaon	Bhavnagar	Mumbai	Indore	Bangalore	Belgaum
Price (Rs/Qtl)	700-1150	700-1070	800-1275	1000-1250	500-1000	900-1250	600-1300
Arrivals (QtI)	19375	18000	21000	17200	18000	15000	10500

(Source: AGRIWATCH)





Onion Prices in major markets - Wholesale vs. Retail as on 4th April 2013

Onion Frices in major markets – wholesale vs. Retail as on 4th April 2013						
Centre	Wholesale Prices (Rs/ qtl)	Retail Price (Rs/ kg)	Centre	Wholesale Prices (Rs/ qtl)	Retail Price (Rs/ kg)	
NORTH ZONE			EAST ZONE			
CHANDIGARH	800	20	PATNA	1400	16	
DELHI	1163	21	BHAGALPUR	1200	14	
HISAR	2500	27	RANCHI	NR	16	
KARNAL	1800	21	BHUBANESHWAR	1450	18	
SHIMLA	1800	20	CUTTACK	1500	18	
MANDI	1700	20	SAMBALPUR	1500	18	
SRINAGAR	NR	25	ROURKELA	1400	18	
JAMMU	1700	24	KOLKATA	900	16	
AMRITSAR	1200	16	SILIGURI			
LUDHIANA	NR	NR	NORTH-EAST ZONE			
BATHINDA	1000	16	ITANAGAR	2900	35	
LUCKNOW	1500	20	GUWAHATI	NR	16	
KANPUR	1500	20	SHILLONG	1800	21	
VARANASI	2000	22	AIZWAL	NR	35	
AGRA	1600	20	DIMAPUR	NR	NR	
DEHRADUN	1600	20	AGARTALA			
WEST ZONE			SOUTH ZONE			
RAIPUR	1500	17	PORT BLAIR	2600	28	
PANAJI	NR	NR	HYDERABAD	1400	16	
AHMEDABAD	1250	19	VIJAYWADA	1633	18	
RAJKOT	1050	12	VISAKHAPATNAM	1633	21	
BHOPAL	1000	12	BENGALURU	1600	18	
INDORE	1000	16	DHARWAD	1900	21	
GWALIOR	1800	20	T.PURAM	3900	41	
JABALPUR	1500	17	ERNAKULAM	3200	34	
MUMBAI	1125	20	KOZHIKODE	3425	39	
NAGPUR	1123	17	PUDUCHERRY	1600	18	
JAIPUR	1100	18	CHENNAI	1200	15	
JODHPUR	NR	NR	DINDIGUL	NR	NR	
KOTA	NR	NR	THIRUCHIRAPALLI	1200	16	

(Source: State Civil Supplies Dept)

Disclaimer

The information contained in this document has been compiled by Agriwatch from sources believed to be reliable, such as NHB, Agmarknet, etc. and directly from traders in mandis. However, users of this data are requested to use the information with due caution and crosscheck with other sources. This document is not, and should not be construed as an offer to sell or buy any commodities. This document may not be reproduced, distributed or published without the express consent of SFAC



