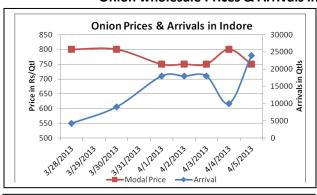
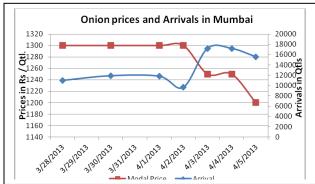
Onion Fundamentals:

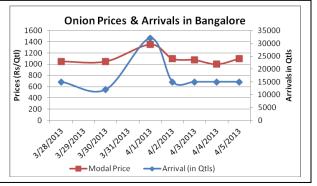
- In Bangalore, onion is arriving in market from Maharashtra region and local region which are contributing approximately 70% and 30% respectively.
- According to trade sources in Maharashtra export demand s coming from gulf countries, Indonesia,
 Bangladesh and Pakistan. This week demand is low as compared to previous week.
- In Lasalgaon market of Maharashtra, modal price of onion is trading near Rs 930/ quintal as compared to Rs 850/ quintal in last 3-4 days. Prices have increased by approximately 10% with increase in arrivals as there is good demand for rabi onion for stocking purpose.
- In Hyderabad, arrivals have increased by 2-3 times in last few days whereas prices have fallen down Rs 1000/ quintal from Rs 1300/ quintal in last few days.

Onion wholesale Prices & Arrivals in Producing & Consumption Centers









(Source: AGRIWATCH)

Onion Prices & Arrivals in Major Mandis as on 05.4.2013

Mandis	Lasalgaon	Pimpalgaon	Bhavnagar	Mumbai	Indore	Bangalore	Belgaum
Price (Rs/Qtl)	700-1056	611-970	850-1250	900-1200	500-1000	900-1300	600-1400
Arrivals (Qtl)	19870	19750	21500	15600	24000	15000	3200

Onion Prices & Arrivals in Major Mandis as on 04.4.2013

Mandis	Lasalgaon	Pimpalgaon	Bhavnagar	Mumbai	Indore	Bangalore	Belgaum
Price (Rs/Qtl)	700-1123	700-1051	850-1250	1000-1250	500-1000	800-1200	600-1400
Arrivals (Qtl)	18750	21500	21500	17200	10000	15000	4000

(Source: AGRIWATCH)





Market Intelligence System

Daily Onion Report 6 April, 2013

Onion Prices in major markets - Wholesale vs. Retail as on 5th April 2013

			Official Prices in major markets – wholesale vs. Retail as on 5th April 2015								
Centre	Wholesale Prices (Rs/ qtl)	Retail Price (Rs/ kg)	Centre	Wholesale Prices (Rs/ qtl)	Retail Price (Rs/ kg)						
NORTH ZONE			EAST ZONE								
CHANDIGARH	800	20	PATNA	1400	16						
DELHI	1150	21	BHAGALPUR	1200	14						
HISAR	2500	27	RANCHI	NR	16						
KARNAL	1800	21	BHUBANESHWAR	1450	18						
SHIMLA	1800	24	CUTTACK	1500	18						
MANDI	1700	20	SAMBALPUR	1500	18						
SRINAGAR	NR	25	ROURKELA	1400	18						
JAMMU	1700	22	KOLKATA	900	16						
AMRITSAR	1200	16	SILIGURI								
LUDHIANA	NR	NR	NORTH-EAST ZONE								
BATHINDA	1000	16	ITANAGAR	2900	35						
LUCKNOW	NR	NR	GUWAHATI	NR	16						
KANPUR	NR	NR	SHILLONG	1800	21						
VARANASI	NR	NR	AIZWAL	NR	30						
AGRA	NR	NR	DIMAPUR	2000	25						
DEHRADUN	NR	NR	AGARTALA								
WEST ZONE			SOUTH ZONE								
RAIPUR	1500	17	PORT BLAIR	2600	28						
PANAJI	NR	NR	HYDERABAD	NR	NR						
AHMEDABAD	1250	19	VIJAYWADA	NR	NR						
RAJKOT	1060	12	VISAKHAPATNAM	NR	NR						
BHOPAL	NR	NR	BENGALURU	NR	NR						
INDORE	1000	16	DHARWAD	NR	NR						
GWALIOR	1800	20	T.PURAM	3900	41						
JABALPUR	1500	17	ERNAKULAM	3200	34						
MUMBAI	1125	20	KOZHIKODE	3425	39						
NAGPUR	1123	17	PUDUCHERRY	1600	18						
JAIPUR	1100	18	CHENNAI	1000	14						
JODHPUR	1600	20	DINDIGUL	NR	NR						
KOTA	NR	NR	THIRUCHIRAPALLI	1200	16						

(Source: State Civil Supplies Dept)

Disclaime

The information contained in this document has been compiled by Agriwatch from sources believed to be reliable, such as NHB, Agmarknet, etc. and directly from traders in mandis. However, users of this data are requested to use the information with due caution and crosscheck with other sources. This document is not, and should not be construed as an offer to sell or buy any commodities. This document may not be reproduced, distributed or published without the express consent of SFAC



