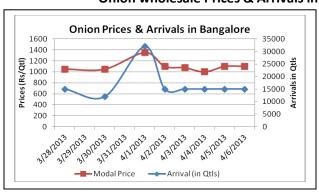
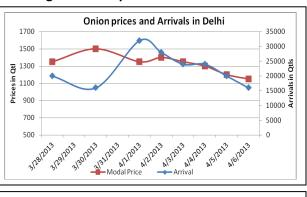
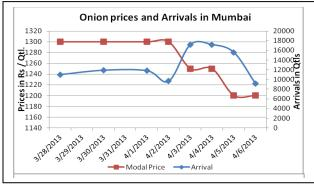
Onion Fundamentals:

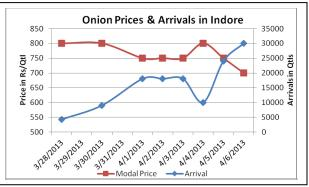
- In Lasalgaon market of Maharashtra, market modal price of onion is Rs 930/ quintal as compared to Rs 850/ quintal in last 3-4 days. Prices have increased by approximately 10% with increase in arrivals as there is good demand for rabi onion for stocking purpose.
- According to trade sources in Maharashtra export demand s coming from gulf countries, Indonesia,
 Bangladesh and Pakistan. This week demand is low as compared to previous week.
- In Delhi, prices have fallen to Rs 1216/ quintal from Rs 1366/ quintal in last 3-4 days whereas average arrivals have also declined to 20000 quintals from 22000 quintals per day.
- In North Eastern part of India, maximum prices were seen in Itanagar at Rs 3500/ quintal followed by Aizwal and Dimapur at Rs 3000/ quintal and Rs 2500/ quintal respectively.

Onion wholesale Prices & Arrivals in Producing & Consumption Centers









(Source: AGRIWATCH)

Onion Prices & Arrivals in Major Mandis as on 06.4.2013

Mandis	Lasalgaon	Pimpalgaon	Bhavnagar	Mumbai	Indore	Bangalore	Belgaum
Price (Rs/Qtl)	Close	Close	700-1250	1000-1200	500-900	900-1300	500-1200
Arrivals (QtI)	Close	Close	19000	9150	30000	15000	7500

Onion Prices & Arrivals in Major Mandis as on 05.4.2013

Mandis	Lasalgaon	Pimpalgaon	Bhavnagar	Mumbai	Indore	Bangalore	Belgaum
Price (Rs/Qtl)	700-1056	611-970	850-1250	900-1200	500-1000	900-1300	600-1400
Arrivals (QtI)	19870	19750	21500	15600	24000	15000	3200

(Source: AGRIWATCH)





Market Intelligence System

Daily Onion Report

8 April, 2013

Onion Prices in major markets - Wholesale vs. Retail as on 6th April 2013

2 2 11000 111111	.,				
Centre	Wholesale Prices (Rs/ qtl)	Retail Price (Rs/ kg)	Centre	Wholesale Prices (Rs/ qtl)	Retail Price (Rs/ kg)
NORTH ZONE			EAST ZONE		
CHANDIGARH	800	20	PATNA	1400	16
DELHI	1150	21	BHAGALPUR	1200	14
HISAR	2500	27	RANCHI	NR	16
KARNAL	1800	21	BHUBANESHWAR	1450	18
SHIMLA	1800	24	CUTTACK	1500	18
MANDI	1700	20	SAMBALPUR	1500	18
SRINAGAR	NR	25	ROURKELA	1400	18
JAMMU	1700	22	KOLKATA	900	16
AMRITSAR	1200	16	SILIGURI		
LUDHIANA	NR	NR	NORTH-EAST ZONE		
BATHINDA	1000	16	ITANAGAR	2900	35
LUCKNOW	NR	NR	GUWAHATI	NR	16
KANPUR	NR	NR	SHILLONG	1800	21
VARANASI	NR	NR	AIZWAL	NR	30
AGRA	NR	NR	DIMAPUR	2000	25
DEHRADUN	NR	NR	AGARTALA		
WEST ZONE			SOUTH ZONE		
RAIPUR	1500	17	PORT BLAIR	2600	28
PANAJI	NR	NR	HYDERABAD	NR	NR
AHMEDABAD	1250	19	VIJAYWADA	NR	NR
RAJKOT	1060	12	VISAKHAPATNAM	NR	NR
BHOPAL	NR	NR	BENGALURU	NR	NR
INDORE	1000	16	DHARWAD	NR	NR
GWALIOR	1800	20	T.PURAM	3900	41
JABALPUR	1500	17	ERNAKULAM	3200	34
MUMBAI	1125	20	KOZHIKODE	3425	39
NAGPUR	1123	17	PUDUCHERRY	1600	18
JAIPUR	1100	18	CHENNAI	1000	14
JODHPUR	1600	20	DINDIGUL	NR	NR
KOTA	NR	NR	THIRUCHIRAPALLI	1200	16

(Source: State Civil Supplies Dept)

Disclaimer

The information contained in this document has been compiled by Agriwatch from sources believed to be reliable, such as NHB, Agmarknet, etc. and directly from traders in mandis. However, users of this data are requested to use the information with due caution and crosscheck with other sources. This document is not, and should not be construed as an offer to sell or buy any commodities. This document may not be reproduced, distributed or published without the express consent of SFAC



