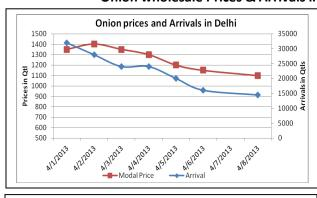
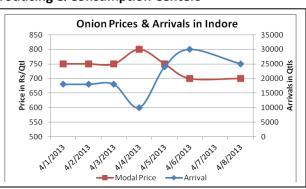
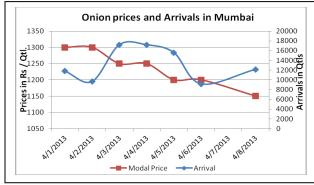
#### **Onion Fundamentals:**

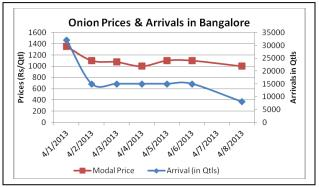
- In Lasalgaon market of Maharashtra, modal prices have fallen to Rs 800/ quintal from Rs 930/ quintal in last 3-4 days because of sluggish demand from consuming centers.
- In Delhi, prices have fallen to Rs 1216/ quintal from Rs 1366/ quintal in last 3-4 days whereas average arrivals have also declined to 20000 quintals from 22000 quintals per day.
- According to trade sources in Maharashtra export demand s coming from gulf countries, Indonesia,
  Bangladesh and Pakistan. This week demand is low as compared to previous week.
- In North Eastern part of India, maximum prices were seen in Itanagar at Rs 3500/ quintal followed by Aizwal and Dimapur at Rs 3000/ quintal and Rs 2500/ quintal respectively.

### Onion wholesale Prices & Arrivals in Producing & Consumption Centers









(Source: AGRIWATCH)

### Onion Prices & Arrivals in Major Mandis as on 08.4.2013

Mandis	Lasalgaon	Pimpalgaon	Bhavnagar	Mumbai	Indore	Bangalore	Belgaum
Price (Rs/Qtl)	500-928	580-909	600-1160	900-1150	500-900	800-1200	500-1200
Arrivals (QtI)	18640	19500	18500	12150	25000	8000	7500

Onion Prices & Arrivals in Major Mandis as on 06.4.2013

011101	Official Traces & Arrivals in Iviajor Ivianais as on 00.4.2015							
N	Mandis	Lasalgaon	Pimpalgaon	Bhavnagar	Mumbai	Indore	Bangalore	Belgaum
Pric	e (Rs/QtI)	Close	Close	700-1250	1000-1200	500-900	900-1300	500-1200
Arri	ivals (Qtl)	Close	Close	19000	9150	30000	15000	7500

(Source: AGRIWATCH)





# **Market Intelligence System**

## **Daily Onion Report** 8 April, 2013

Onion Prices in major markets - Wholesale vs. Retail as on 8th April 2013

Official Prices in major markets – wholesale vs. Retail as on oth April 2015							
Centre	Wholesale Prices (Rs/ qtl)	Retail Price (Rs/ kg)	Centre	Wholesale Prices (Rs/ qtl)	Retail Price (Rs/ kg)		
NORTH ZONE			EAST ZONE				
CHANDIGARH	800	20	PATNA	1400	16		
DELHI	1150	21	BHAGALPUR	1200	14		
HISAR	2500	27	RANCHI	NR	16		
KARNAL	1800	21	BHUBANESHWAR	1450	18		
SHIMLA	1800	24	CUTTACK	1500	18		
MANDI	1700	20	SAMBALPUR	1500	18		
SRINAGAR	NR	25	ROURKELA	1400	18		
JAMMU	1700	22	KOLKATA	900	16		
AMRITSAR	1200	16	SILIGURI				
LUDHIANA	NR	NR	NORTH-EAST ZONE				
BATHINDA	1000	16	ITANAGAR	2900	35		
LUCKNOW	NR	NR	GUWAHATI	NR	16		
KANPUR	NR	NR	SHILLONG	1800	21		
VARANASI	NR	NR	AIZWAL	NR	30		
AGRA	NR	NR	DIMAPUR	2000	25		
DEHRADUN	NR	NR	AGARTALA				
WEST ZONE			SOUTH ZONE				
RAIPUR	1500	17	PORT BLAIR	2600	28		
PANAJI	NR	NR	HYDERABAD	NR	NR		
AHMEDABAD	1250	19	VIJAYWADA	NR	NR		
RAJKOT	1060	12	VISAKHAPATNAM	NR	NR		
BHOPAL	NR	NR	BENGALURU	NR	NR		
INDORE	1000	16	DHARWAD	NR	NR		
GWALIOR	1800	20	T.PURAM	3900	41		
JABALPUR	1500	17	ERNAKULAM	3200	34		
MUMBAI	1125	20	KOZHIKODE	3425	39		
NAGPUR	1123	17	PUDUCHERRY	1600	18		
JAIPUR	1100	18	CHENNAI	1000	14		
JODHPUR	1600	20	DINDIGUL	NR	NR		
KOTA	NR	NR	THIRUCHIRAPALLI	1200	16		

(Source: State Civil Supplies Dept)

### Disclaimer

The information contained in this document has been compiled by Agriwatch from sources believed to be reliable, such as NHB, Agmarknet, etc. and directly from traders in mandis. However, users of this data are requested to use the information with due caution and crosscheck with other sources. This document is not, and should not be construed as an offer to sell or buy any commodities. This document may not be reproduced, distributed or published without the express consent of SFAC



