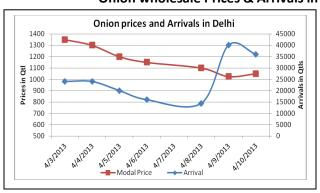
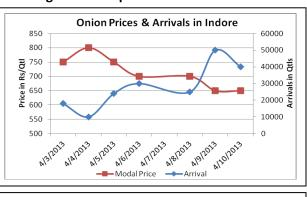
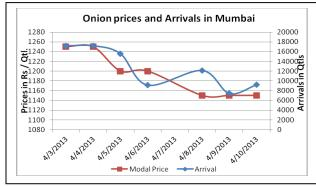
Onion Fundamentals:

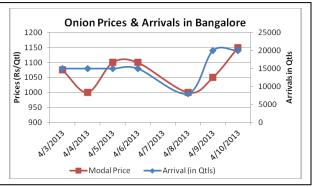
- In Indore, onion is arriving from local region only. According to trade sources, prices have fallen to Rs 650/ quintal from Rs 715/ quintal in last 3-4 days but ahead market is expected to remain firm.
- In Kanpur, onion is arriving in market from M.P (Sahazapur) area only. According to trade sources, onion is expected to store from April last.
- According to trade sources from Solapur, market is slow as demand from South India and Eastern part of the country is less.
- In Eastern Part of India, maximum prices are in Cuttack at Rs 1800/ quintal and lowest prices were seen in Bhagalpur at Rs 1000/ quintal.

Onion wholesale Prices & Arrivals in Producing & Consumption Centers









(Source: AGRIWATCH)

Onion Prices & Arrivals in Major Mandis as on 10.4.2013

Mandis	Lasalgaon	Pimpalgaon	Bhavnagar	Mumbai	Indore	Bangalore	Belgaum
Price (Rs/Qtl)	Closed	Closed	1000-1175	900-1150	500-800	1100-1200	1050-1100
Arrivals (QtI)	Closed	Closed	19500	9200	40000	20000	11500

Onion Prices & Arrivals in Major Mandis as on 9.4.2013

Mandis	Lasalgaon	Pimpalgaon	Bhavnagar	Mumbai	Indore	Bangalore	Belgaum
Price (Rs/Qtl)	1000-1100	900	1000-1160	900-1150	500-800	800-1300	Closed
Arrivals (Qtl)	25000	43250	15000	7450	50000	20000	Closed

(Source: AGRIWATCH)





Onion Prices in major markets - Wholesale vs. Retail as on 10th April 2013

Centre	Wholesale Prices (Rs/ qtl)	Retail Price (Rs/ kg)	Centre	Wholesale Prices (Rs/ qtl)	Retail Price (Rs/ kg)
NORTH ZONE			EAST ZONE		
CHANDIGARH	800	20	PATNA	1350	15
DELHI	975	20	BHAGALPUR	800	10
HISAR	2500	27	RANCHI	1200	16
KARNAL	1600	20	BHUBANESHWAR	1350	16
SHIMLA	NR	20	CUTTACK	1500	18
MANDI	1700	20	SAMBALPUR	1300	16
SRINAGAR	NR	NR	ROURKELA	1250	16
JAMMU	1500	22	KOLKATA	900	16
AMRITSAR	1200	16	SILIGURI		
LUDHIANA	2000	25	NORTH-EAST ZONE		
BATHINDA	NR	NR	ITANAGAR	NR	NR
LUCKNOW	1500	20	GUWAHATI	NR	16
KANPUR	1500	20	SHILLONG	1800	21
VARANASI	2000	22	AIZWAL	NR	NR
AGRA	1600	20	DIMAPUR	2000	25
DEHRADUN	1600	20	AGARTALA		
WEST ZONE			SOUTH ZONE		
RAIPUR	1500	17	PORT BLAIR	2600	28
PANAJI	NR	NR	HYDERABAD	1400	16
AHMEDABAD	1250	19	VIJAYWADA	1533	17
RAJKOT	925	11	VISAKHAPATNAM	1633	21
BHOPAL	1000	12	BENGALURU	1300	15
INDORE	900	15	DHARWAD	2050	22
GWALIOR	1800	20	T.PURAM	3900	41
JABALPUR	1500	17	ERNAKULAM	3400	36
MUMBAI	1025	18	KOZHIKODE	3300	37
NAGPUR	1130	18	PUDUCHERRY	1600	18
JAIPUR	1100	18	CHENNAI	1000	14
JODHPUR	1500	18	DINDIGUL	NR	NR
KOTA	NR	NR	THIRUCHIRAPALLI	1400	16

(Source: State Civil Supplies Dept)

Disclaimer

The information contained in this document has been compiled by Agriwatch from sources believed to be reliable, such as NHB, Agmarknet, etc. and directly from traders in mandis. However, users of this data are requested to use the information with due caution and crosscheck with other sources. This document is not, and should not be construed as an offer to sell or buy any commodities. This document may not be reproduced, distributed or published without the express consent of SFAC



