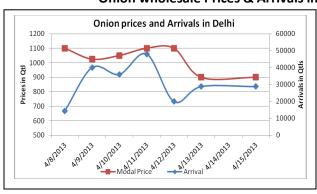
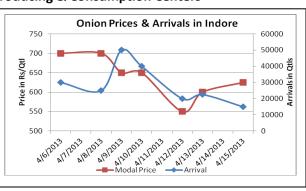
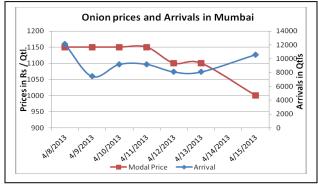
#### **Onion Fundamentals:**

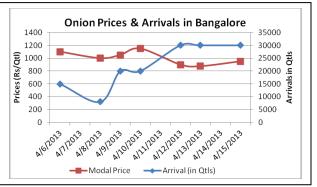
- In Bangalore, maximum onion is arriving from Maharashtra region which is contributing approximately 85% and rest 15% is arriving in market from local region.
- In Belgaum (Karnataka), arrivals have almost increased by 33% as local produced is also arriving in market. Prices have fallen by Rs 150-200/ quintal and presently hovering around Rs 900/ quintal.
- Prices of onion are stable or have fallen in almost all the markets as of arrival o Rabi crop and other reason is low demand of onion in market due to Navaratri festival.
- In Pimpalgaon market of Maharashtra, prices of onion have fallen down by Rs 50 to Rs 100 whereas arrival has almost fallen by 50% due to sluggish demand in market.

## Onion wholesale Prices & Arrivals in Producing & Consumption Centers









(Source: AGRIWATCH)

## Onion Prices & Arrivals in Major Mandis as on 15.4.2013

Mandis	Lasalgaon	Pimpalgaon	Bhavnagar	Mumbai	Indore	Bangalore	Belgaum
Price (Rs/Qtl)	800-1000	725-775	800-1100	700-1000	500-750	900-1000	900-1100
Arrivals (QtI)	15000	24000	17000	10600	15000	30000	12000

Onion Prices & Arrivals in Major Mandis as on 13.4.2013

Mandis	Lasalgaon	Pimpalgaon	Bhavnagar	Mumbai	Indore	Bangalore	Belgaum
Price (Rs/Qtl)	Closed	Closed	800-1150	800-1100	500-700	700-1050	1100-1200
Arrivals (Qtl)	Closed	Closed	20000	8100	22500	30000	10000

(Source: AGRIWATCH)





# Onion Prices in major markets - Wholesale vs. Retail as on 15th April 2013

Centre	Wholesale Prices (Rs/ qtl)	Retail Price (Rs/ kg)	Centre	Wholesale Prices (Rs/ qtl)	Retail Price (Rs/ kg)
NORTH ZONE			EAST ZONE		
CHANDIGARH	800	20	PATNA	1350	15
DELHI	800	19	BHAGALPUR	1200	14
HISAR	2500	27	RANCHI	NR	16
KARNAL	1450	18	BHUBANESHWAR	1300	16
SHIMLA	NR	NR	CUTTACK	NR	NR
MANDI	NR	NR	SAMBALPUR	1200	15
SRINAGAR	NR	NR	ROURKELA	1300	16
JAMMU	1300	20	KOLKATA	NR	NR
AMRITSAR	1200	16	SILIGURI		
LUDHIANA	NR	NR	NORTH-EAST ZONE		
BATHINDA	NR	NR	ITANAGAR	NR	NR
LUCKNOW	1500	20	GUWAHATI	NR	NR
KANPUR	1500	20	SHILLONG	NR	NR
VARANASI	2000	22	AIZWAL	NR	NR
AGRA	1600	20	DIMAPUR	2000	25
DEHRADUN	1600	20	AGARTALA		
WEST ZONE			SOUTH ZONE		
RAIPUR	1300	15	PORT BLAIR	NR	NR
PANAJI	NR	NR	HYDERABAD	1400	16
AHMEDABAD	1250	19	VIJAYWADA	1433	16
RAJKOT	855	10	VISAKHAPATNAM	1567	22
BHOPAL	1000	12	BENGALURU	1400	16
INDORE	775	15	DHARWAD	2050	22
GWALIOR	1800	20	T.PURAM	3900	41
JABALPUR	1500	17	ERNAKULAM	3400	36
MUMBAI	950	18	KOZHIKODE	3300	37
NAGPUR	1130	18	PUDUCHERRY	1600	18
JAIPUR	1100	18	CHENNAI	1000	14
JODHPUR	1600	20	DINDIGUL	NR	NR
KOTA	1700	20	THIRUCHIRAPALLI	1400	14

(Source: State Civil Supplies Dept)

### Disclaimer

The information contained in this document has been compiled by Agriwatch from sources believed to be reliable, such as NHB, Agmarknet, etc. and directly from traders in mandis. However, users of this data are requested to use the information with due caution and crosscheck with other sources. This document is not, and should not be construed as an offer to sell or buy any commodities. This document may not be reproduced, distributed or published without the express consent of SFAC



