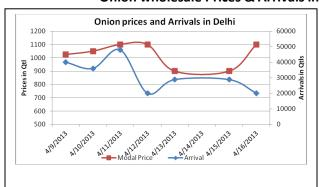
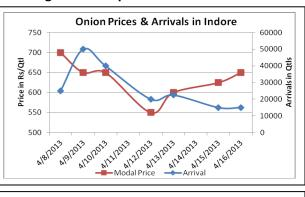
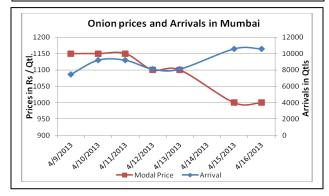
#### **Onion Fundamentals:**

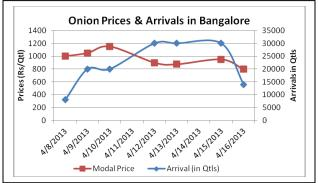
- In Yeola (Maharashtra), prices have fallen to Rs 700 from Rs 865/ quintal. According to trade sources demand has declined as of higher arrivals of Rabi crop.
- According to news reports in The Hindu, as much as 4734 hectares of onion area have been affected from a total area of 5964 area because of drought in Permabular district of Tamilnadu.
- In Eastern part of India, maximum retail prices were in Cuttack at Rs 1800/ quintal followed by Bhubaneswar Ranchi and Kolkata at Rs 1600/ quintal each.
- According to news sources in Lahore, Indian onion is selling at Rs 42 per kilogram and Pakistani onion was at Rs 32 to 38 per kg

### Onion wholesale Prices & Arrivals in Producing & Consumption Centers









(Source: AGRIWATCH)

# Onion Prices & Arrivals in Major Mandis as on 16.4.2013

Mandis	Lasalgaon	Pimpalgaon	Bhavnagar	Mumbai	Indore	Bangalore	Belgaum
Price (Rs/Qtl)	800-1100	821	875-1430	700-1000	600-700	800	Closed
Arrivals (QtI)	10000	45000	9500	10600	15000	14000	Closed

Onion Prices & Arrivals in Major Mandis as on 15.4.2013

Mandis	Lasalgaon	Pimpalgaon	Bhavnagar	Mumbai	Indore	Bangalore	Belgaum
Price (Rs/Qtl)	800-1000	725-775	800-1100	700-1000	500-750	900-1000	900-1100
Arrivals (QtI)	15000	24000	17000	10600	15000	30000	12000

(Source: AGRIWATCH)





# Onion Prices in major markets - Wholesale vs. Retail as on 16th April 2013

Centre	Wholesale Prices (Rs/ qtl)	Retail Price (Rs/ kg)	Centre	Wholesale Prices (Rs/ qtl)	Retail Price (Rs/ kg)
NORTH ZONE			EAST ZONE		
CHANDIGARH	800	20	PATNA	1350	15
DELHI	838	20	BHAGALPUR	1200	14
HISAR	2500	27	RANCHI	1200	16
KARNAL	1450	18	BHUBANESHWAR	1280	16
SHIMLA	NR	NR	CUTTACK	1450	18
MANDI	1700	20	SAMBALPUR	1200	15
SRINAGAR	NR	NR	ROURKELA	1200	15
JAMMU	1300	20	KOLKATA	900	16
AMRITSAR	1600	20	SILIGURI		
LUDHIANA	2000	25	NORTH-EAST ZONE		
BATHINDA	NR	NR	ITANAGAR	NR	NR
LUCKNOW	1500	20	GUWAHATI	NR	NR
KANPUR	1500	20	SHILLONG	1800	21
VARANASI	2000	22	AIZWAL	NR	35
AGRA	1600	20	DIMAPUR	2000	25
DEHRADUN	1600	20	AGARTALA		
WEST ZONE			SOUTH ZONE		
RAIPUR	1300	15	PORT BLAIR	2600	28
PANAJI	NR	NR	HYDERABAD	1400	16
AHMEDABAD	1250	19	VIJAYWADA	1333	15
RAJKOT	860	10	VISAKHAPATNAM	1567	22
BHOPAL	1000	12	BENGALURU	NR	NR
INDORE	775	13	DHARWAD	NR	NR
GWALIOR	1800	20	T.PURAM	3900	41
JABALPUR	NR	NR	ERNAKULAM	3400	36
MUMBAI	850	16	KOZHIKODE	3300	37
NAGPUR	1130	18	PUDUCHERRY	1500	18
JAIPUR	NR	NR	CHENNAI	1000	14
JODHPUR	1600	20	DINDIGUL	NR	NR
KOTA	1700	20	THIRUCHIRAPALLI	NR	NR

(Source: State Civil Supplies Dept)

# Disclaimer

The information contained in this document has been compiled by Agriwatch from sources believed to be reliable, such as NHB, Agmarknet, etc. and directly from traders in mandis. However, users of this data are requested to use the information with due caution and crosscheck with other sources. This document is not, and should not be construed as an offer to sell or buy any commodities. This document may not be reproduced, distributed or published without the express consent of SFAC



