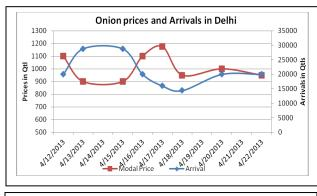
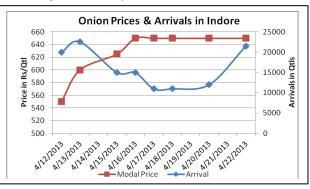
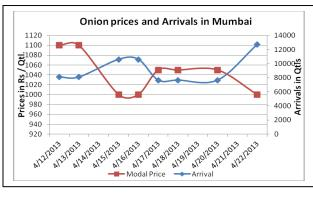
Onion Fundamentals:

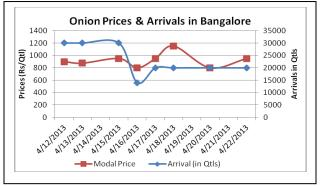
- In Indore market which is major producing region arrivals have almost increased by 75% in last two days whereas prices are stable.
- In major markets of Maharashtra, arrival has increased because of higher demand from producing regions. Prices have also increased which indicates strengthens in market.
- In Delhi, arrivals have increased by approximately 25% in last 4-5 days because of higher demand. Market is expected to be firm ahead.
- In Bangalore arrivals are stable but prices have increased slightly because of higher demand of crop in producing regions.

Onion wholesale Prices & Arrivals in Producing & Consumption Centers









(Source: AGRIWATCH)

Onion Prices & Arrivals in Major Mandis as on 22.4.2013

Mandis	Lasalgaon	Pimpalgaon	Bhavnagar	Mumbai	Indore	Bangalore	Belgaum
Price (Rs/Qtl)	512-916	721-953	900-1100	700-1000	500-800	800-1100	500-1000
Arrivals (QtI)	16325	25000	17000	12700	21500	20000	11250

Onion Prices & Arrivals in Major Mandis as on 20.4.2013

Omon mices a min	ivais iii iviajoi i	Manais 45 611 201-12015					
Mandis	Lasalgaon	Pimpalgaon	Bhavnagar	Mumbai	Indore	Bangalore	Belgaum
Price (Rs/Qtl)	Closed	Closed	Closed	800-1050	400-900	600-1000	Closed
Arrivals (Qtl)	Closed	Closed	Closed	7650	12000	20000	Closed

(Source: AGRIWATCH)





Onion Prices in major markets – Wholesale vs. Retail as on 22th April 2013

Centre	Wholesale Prices (Rs/ qtl)	Retail Price (Rs/ kg)	Centre	Wholesale Prices (Rs/ qtl)	Retail Price (Rs/ kg)
NORTH ZONE			EAST ZONE		
CHANDIGARH	800	20	PATNA	1350	15
DELHI	875	18	BHAGALPUR	1200	14
HISAR	2500	27	RANCHI	NR	15
KARNAL	1430	18	BHUBANESHWAR	1250	16
SHIMLA	1600	20	CUTTACK	1150	15
MANDI	1700	20	SAMBALPUR	1100	14
SRINAGAR	NR	25	ROURKELA	1150	15
JAMMU	1300	20	KOLKATA	900	16
AMRITSAR	1600	20	SILIGURI		
LUDHIANA	2000	25	NORTH-EAST ZONE		
BATHINDA	1000	16	ITANAGAR	NR	NR
LUCKNOW	1500	20	GUWAHATI	NR	17
KANPUR	1500	20	SHILLONG	1800	21
VARANASI	2000	22	AIZWAL	NR	35
AGRA	1600	20	DIMAPUR	1700	25
DEHRADUN	1600	20	AGARTALA		
WEST ZONE			SOUTH ZONE		
RAIPUR	1300	15	PORT BLAIR	2600	28
PANAJI	NR	NR	HYDERABAD	1400	16
AHMEDABAD	NR	NR	VIJAYWADA	1250	14
RAJKOT	NR	NR	VISAKHAPATNAM	1567	22
BHOPAL	1000	12	BENGALURU	1600	18
INDORE	775	15	DHARWAD	2050	22
GWALIOR	1800	20	T.PURAM	3900	41
JABALPUR	NR	NR	ERNAKULAM	4200	46
MUMBAI	850	16	KOZHIKODE	3300	37
NAGPUR	1137	18	PUDUCHERRY	1400	16
JAIPUR	1100	18	CHENNAI	900	14
JODHPUR	1200	15	DINDIGUL	NR	NR
KOTA	NR	NR	THIRUCHIRAPALLI	1400	16

(Source: State Civil Supplies Dept)

Disclaimer

The information contained in this document has been compiled by Agriwatch from sources believed to be reliable, such as NHB, Agmarknet, etc. and directly from traders in mandis. However, users of this data are requested to use the information with due caution and crosscheck with other sources. This document is not, and should not be construed as an offer to sell or buy any commodities. This document may not be reproduced, distributed or published without the express consent of SFAC



