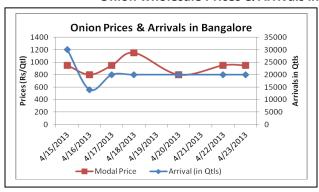
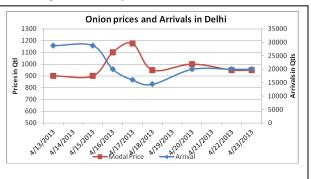
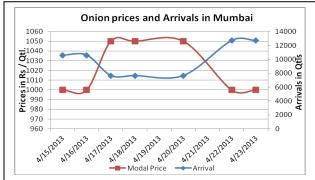
Onion Fundamentals:

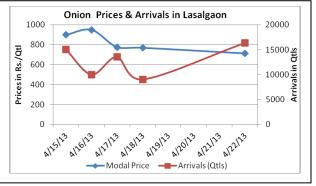
- In Yeola (Maharashtra), Rabi onion crop production is expected to be 10% more as compared to
 previous year production. According to trade sources, though the area was less but the productivity
 was higher.
- In Nashik region, arrivals have increased in last 2-3 days as of heavy rainfalls and farmers are bringing their stocks to the market in fear of crop damage.
- In Delhi, arrivals have increased by approximately 25% in last 4-5 days because of higher demand. Market is expected to be firm ahead.

Onion wholesale Prices & Arrivals in Producing & Consumption Centers









(Source: AGRIWATCH)

Onion Prices & Arrivals in Major Mandis as on 23.4.2013

Mandis	Lasalgaon	Pimpalgaon	Bhavnagar	Mumbai	Indore	Bangalore	Belgaum
Price (Rs/Qtl)	Closed	Closed	Closed	700-1000	Closed	800-1100	Closed
Arrivals (Qtl)	Closed	Closed	Closed	12700	Closed	20000	Closed

Onion Prices & Arrivals in Major Mandis as on 22.4.2013

Mandis	Lasalgaon	Pimpalgaon	Bhavnagar	Mumbai	Indore	Bangalore	Belgaum
Price (Rs/QtI)	512-916	721-953	900-1100	700-1000	500-800	800-1100	500-1000
Arrivals (QtI)	16325	25000	17000	12700	21500	20000	11250

(Source: AGRIWATCH)





Onion Prices in major markets – Wholesale vs. Retail as on 23rd April 2013

Centre	Wholesale Prices (Rs/ qtl)	Retail Price (Rs/ kg)	Centre	Wholesale Prices (Rs/ qtl)	Retail Price (Rs/ kg)
NORTH ZONE			EAST ZONE		
CHANDIGARH	800	20	PATNA	NR	NR
DELHI	875	18	BHAGALPUR	NR	NR
HISAR	2500	27	RANCHI	NR	NR
KARNAL	1430	18	BHUBANESHWAR	1250	16
SHIMLA	1600	20	CUTTACK	1150	15
MANDI	1700	20	SAMBALPUR	1100	14
SRINAGAR	NR	NR	ROURKELA	1150	15
JAMMU	1300	20	KOLKATA	900	16
AMRITSAR	1600	20	SILIGURI		
LUDHIANA	NR	NR	NORTH-EAST ZONE		
BATHINDA	1000	16	ITANAGAR	NR	NR
LUCKNOW	NR	NR	GUWAHATI	NR	17
KANPUR	NR	NR	SHILLONG	1800	21
VARANASI	NR	NR	AIZWAL	NR	35
AGRA	NR	NR	DIMAPUR	1700	25
DEHRADUN	1600	20	AGARTALA		
WEST ZONE			SOUTH ZONE		
RAIPUR	1300	15	PORT BLAIR	2100	24
PANAJI	NR	NR	HYDERABAD	1400	16
AHMEDABAD	NR	NR	VIJAYWADA	1250	14
RAJKOT	NR	NR	VISAKHAPATNAM	1500	22
BHOPAL	NR	NR	BENGALURU	NR	NR
INDORE	NR	NR	DHARWAD	NR	NR
GWALIOR	NR	NR	T.PURAM	3900	41
JABALPUR	NR	NR	ERNAKULAM	4300	47
MUMBAI	850	16	KOZHIKODE	3300	37
NAGPUR	1147	19	PUDUCHERRY	1400	16
JAIPUR	NR	NR	CHENNAI	1200	15
JODHPUR	NR	NR	DINDIGUL	NR	NR
КОТА	NR	NR	THIRUCHIRAPALLI	1400	16

(Source: State Civil Supplies Dept)

Disclaimer

The information contained in this document has been compiled by Agriwatch from sources believed to be reliable, such as NHB, Agmarknet, etc. and directly from traders in mandis. However, users of this data are requested to use the information with due caution and crosscheck with other sources. This document is not, and should not be construed as an offer to sell or buy any commodities. This document may not be reproduced, distributed or published without the express consent of SFAC



