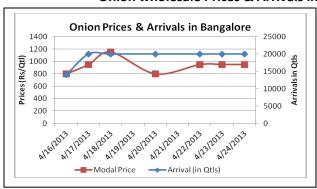
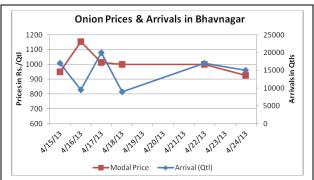
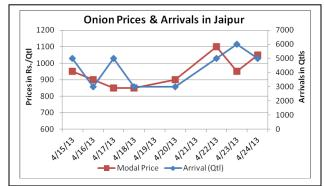
Onion Fundamentals:

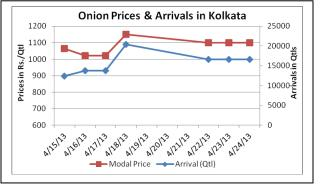
- In Bhavnagar (Gujarat), onion is arriving in market from local region and Maharashtra region which are contributing approximately 40% and 60% to the total arrival.
- In Bhavnagar (Gujarat), local onion is expected to be available in market by end of this month but it is expected that prices will remain range bound.
- According to news sources, Srilankan government is planning to produce a minimum of 150,000 Mt of
 onions by 2015 so that it could become self sufficient. Currently, the annual production is about
 80,000 metric tons.
- In Yeola (Maharashtra), Rabi onion crop production is expected to be 10% more as compared to previous year production. According to trade sources, though the area was less but the productivity was higher.

Onion wholesale Prices & Arrivals in Producing & Consumption Centers









(Source: AGRIWATCH)

Onion Prices & Arrivals in Major Mandis as on 23.4.2013

Mandis	Lasalgaon	Pimpalgaon	Bhavnagar	Mumbai	Indore	Bangalore	Belgaum
Price (Rs/Qtl)	508-925	750-940	850-1000	700-1000	500-900	800-1100	500-1150
Arrivals (QtI)	17500	20625	15000	12700	30000	20000	10000

Onion Prices & Arrivals in Major Mandis as on 23.4.2013

Mandis	Lasalgaon	Pimpalgaon	Bhavnagar	Mumbai	Indore	Bangalore	Belgaum
Price (Rs/Qtl)	Closed	Closed	Closed	700-1000	Closed	800-1100	Closed
Arrivals (Qtl)	Closed	Closed	Closed	12700	Closed	20000	Closed

(Source: AGRIWATCH)





Market Intelligence System

Daily Onion Report 24 April, 2013

Onion Prices in major markets – Wholesale vs. Retail as on 23rd April 2013

Centre	Wholesale Prices (Rs/ qtl)	Retail Price (Rs/ kg)	Centre	Wholesale Prices (Rs/ qtl)	Retail Price (Rs/ kg)
NORTH ZONE			EAST ZONE		
CHANDIGARH	NA	NA	PATNA	1350	15
DELHI	NA	NA	BHAGALPUR	1400	16
HISAR	NA	NA	RANCHI	NA	NA
KARNAL	NA	NA	BHUBANESHWAR	1250	16
SHIMLA	1600	20	CUTTACK	1200	15
MANDI	1700	20	SAMBALPUR	1100	14
SRINAGAR	NA	NA	ROURKELA	1150	15
JAMMU	NA	NA	KOLKATA	900	16
AMRITSAR	1600	20	SILIGURI		
LUDHIANA	NA	NA	NORTH-EAST ZONE		
BATHINDA	NA	NA	ITANAGAR	NA	NA
LUCKNOW	1500	20	GUWAHATI	NA	17
KANPUR	1500	20	SHILLONG	1800	21
VARANASI	2000	22	AIZWAL	NA	NA
AGRA	1600	20	DIMAPUR	NA	NA
DEHRADUN	NA	NA	AGARTALA		
WEST ZONE			SOUTH ZONE		
RAIPUR	NA	NA	PORT BLAIR	NA	NA
PANAJI	NA	NA	HYDERABAD	1400	16
AHMEDABAD	1250	19	VIJAYWADA	1250	14
RAJKOT	810	10	VISAKHAPATNAM	1000	18
BHOPAL	1000	12	BENGALURU	NA	NA
INDORE	850	NA	DHARWAD	NA	18
GWALIOR	1800	20	T.PURAM	3900	41
JABALPUR	NA	NA	ERNAKULAM	4300	47
MUMBAI	NA	NA	KOZHIKODE	3300	37
NAGPUR	NA	NA	PUDUCHERRY	1400	16
JAIPUR	NA	NA	CHENNAI	NA	NA
JODHPUR	NA	NA	DINDIGUL	NA	NA
KOTA	NA	NA	THIRUCHIRAPALLI	NA	NA

(Source: State Civil Supplies Dept)

Disclaimer

The information contained in this document has been compiled by Agriwatch from sources believed to be reliable, such as NHB, Agmarknet, etc. and directly from traders in mandis. However, users of this data are requested to use the information with due caution and crosscheck with other sources. This document is not, and should not be construed as an offer to sell or buy any commodities. This document may not be reproduced, distributed or published without the express consent of SFAC



