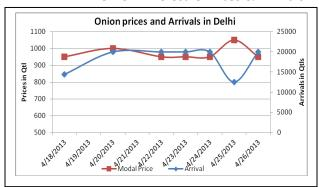
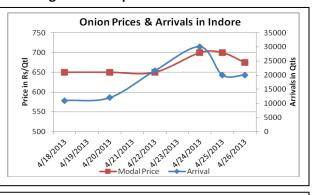
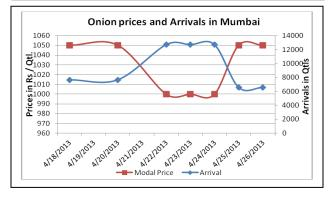
Onion Fundamentals:

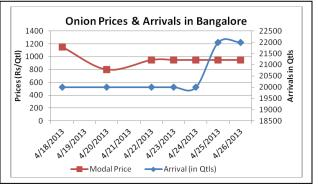
- In Bhavnagar (Gujarat), local onion is expected to be available in market by end of this month but it is expected that prices will remain range bound
- In Delhi onion is arriving in market from Maharashtra, Gujarat, Indore and Rajasthan which are contributing approximately 35%, 20%, 25% and 20% respectively.
- According to trade sources, onion prices are expected to firm ahead as there is high demand for onion from Pakistan. Traders are supplying approximately 20 trucks per day from 2-3 days to Pakistan through Wagha Border
- According to trade sources in Tamil Nadu, demand of small onion is high because of high demand from Malaysia, Singapore and West Asia. So traders are procuring heavily and prices are going up.

Onion wholesale Prices & Arrivals in Producing & Consumption Centers









(Source: AGRIWATCH)

Onion Prices & Arrivals in Major Mandis as on 26.4.2013

Mandis	Lasalgaon	Pimpalgaon	Bhavnagar	Mumbai	Indore	Bangalore	Belgaum
Price (Rs/Qtl)	525-921	750-915	800-1000	800-1050	500-850	800-1100	500-1150
Arrivals (Qtl)	12950	17500	15000	6550	20000	22000	10000

Onion Prices & Arrivals in Major Mandis as on 25.4.2013

Mandis	Lasalgaon	Pimpalgaon	Bhavnagar	Mumbai	Indore	Bangalore	Belgaum
Price (Rs/Qtl)	525-921	600-915	Closed	800-1050	500-900	800-1100	500-1150
Arrivals (Qtl)	12500	24375	Closed	6550	20000	22000	10000

(Source: AGRIWATCH)





Onion Prices in major markets – Wholesale vs. Retail as on 26th April 2013

Centre	Wholesale Prices (Rs/ qtl)	Retail Price (Rs/ kg)	Centre	Wholesale Prices (Rs/ qtl)	Retail Price (Rs/ kg)
NORTH ZONE			EAST ZONE		
CHANDIGARH	800	20	PATNA	1350	15
DELHI	863	18	BHAGALPUR	1400	16
HISAR	2500	27	RANCHI	NR	15
KARNAL	1350	18	BHUBANESHWAR	1250	16
SHIMLA	1600	20	CUTTACK	1200	15
MANDI	1700	20	SAMBALPUR	1100	14
SRINAGAR	NR	NR	ROURKELA	1150	15
JAMMU	1300	20	KOLKATA	900	16
AMRITSAR	1600	20	SILIGURI		
LUDHIANA	2000	25	NORTH-EAST ZONE		
BATHINDA	NR	NR	ITANAGAR	2900	35
LUCKNOW	1500	20	GUWAHATI	NR	17
KANPUR	1500	20	SHILLONG	1800	21
VARANASI	2000	22	AIZWAL	NR	30
AGRA	1600	20	DIMAPUR	1700	25
DEHRADUN	1600	20	AGARTALA		
WEST ZONE			SOUTH ZONE		
RAIPUR	1300	15	PORT BLAIR	2100	24
PANAJI	NR	NR	HYDERABAD	1600	18
AHMEDABAD	1250	19	VIJAYWADA	1333	15
RAJKOT	805	10	VISAKHAPATNAM	1400	20
BHOPAL	1000	12	BENGALURU	1600	18
INDORE	1150	18	DHARWAD	1600	18
GWALIOR	1800	20	T.PURAM	3900	41
JABALPUR	NR	NR	ERNAKULAM	4400	47
MUMBAI	925	18	KOZHIKODE	3300	37
NAGPUR	1147	19	PUDUCHERRY	1300	16
JAIPUR	NR	NR	CHENNAI	1000	14
JODHPUR	1000	13	DINDIGUL	NR	NR
KOTA	1700	20	THIRUCHIRAPALLI	1400	16

(Source: State Civil Supplies Dept)

Disclaimer

The information contained in this document has been compiled by Agriwatch from sources believed to be reliable, such as NHB, Agmarknet, etc. and directly from traders in mandis. However, users of this data are requested to use the information with due caution and crosscheck with other sources. This document is not, and should not be construed as an offer to sell or buy any commodities. This document may not be reproduced, distributed or published without the express consent of SFAC



