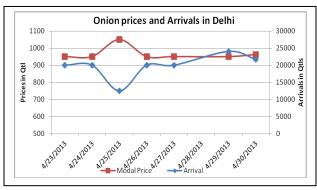
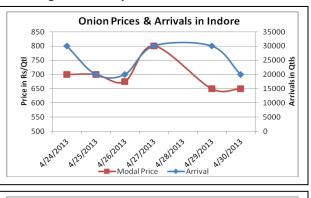
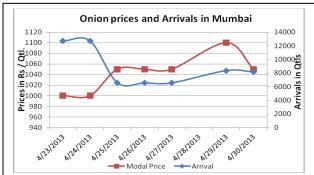
#### **Onion Fundamentals:**

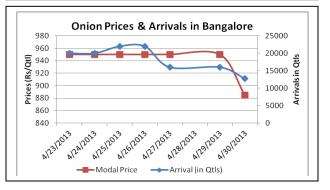
- In Pimpalgaon, prices have fallen as compared to previous week by approximately Rs 50 whereas as arrivals are almost same which suggest stability in market.
- According to trade sources in Tamil Nadu, demand of small onion is high because of high demand from Malaysia, Singapore and West Asia. So traders are procuring heavily and prices are going up.
- In Yeola (Maharashtra), Rabi onion crop production is expected to be 10% more as compared to previous year production. According to trade sources, though the area was less but the productivity was higher.
- In Bhavnagar (Gujarat), prices of onion have increased by Rs 130/ quintal in last few days as arrivals has decreased by almost 40%.

### **Onion wholesale Prices & Arrivals in Producing & Consumption Centers**









(Source: AGRIWATCH)

### Onion Prices & Arrivals in Major Mandis as on 30.4.2013

Mandis	Lasalgaon	Pimpalgaon	Bhavnagar	Mumbai	Indore	Bangalore	Belgaum
Price (Rs/Qtl)	501-911	615-964	950-1125	800-1050	500-800	570-1200	Closed
Arrivals (Qtl)	12540	25940	9500	8150	20000	12742	Closed

Onion Prices & Arrivals in Major Mandis as on 29.4.2013

Mandis	Lasalgaon	Pimpalgaon	Bhavnagar	Mumbai	Indore	Bangalore	Belgaum
Price (Rs/Qtl)	501-911	600-979	925-1050	800-1100	500-800	800-1100	500-1150
Arrivals (Qtl)	10000	21250	20000	8350	30000	16000	10000

(Source: AGRIWATCH)





## **Market Intelligence System**

# **Daily Onion Report**

01 May, 2013

Onion Prices in major markets – Wholesale vs. Retail as on 30<sup>th</sup> April 2013

Cincin rings in major markets windestate vs. Retain as on so 7,pm 2013							
Centre	Wholesale Prices (Rs/ qtl)	Retail Price (Rs/ kg)	Centre	Wholesale Prices (Rs/ qtl)	Retail Price (Rs/ kg)		
NORTH ZONE			EAST ZONE				
CHANDIGARH	800	20	PATNA	1350	15		
DELHI	875	18	BHAGALPUR	1300	15		
HISAR	2500	27	RANCHI	1200	15		
KARNAL	1350	18	BHUBANESHWAR	1250	16		
SHIMLA	1600	20	CUTTACK	1200	15		
MANDI	1700	20	SAMBALPUR	1100	14		
SRINAGAR	NR	25	ROURKELA	1150	15		
JAMMU	1300	20	KOLKATA	900	16		
AMRITSAR	1400	18	SILIGURI				
LUDHIANA	NR	NR	NORTH-EAST ZONE				
BATHINDA	NR	NR	ITANAGAR	NR	NR		
LUCKNOW	1500	20	GUWAHATI	NR	18		
KANPUR	1500	20	SHILLONG	1800	21		
VARANASI	2000	22	AIZWAL	NR	35		
AGRA	1600	20	DIMAPUR	1700	25		
DEHRADUN	1200	18	AGARTALA				
WEST ZONE			SOUTH ZONE				
RAIPUR	1300	15	PORT BLAIR	2600	28		
PANAJI	NR	NR	HYDERABAD	1600	18		
AHMEDABAD	1250	19	VIJAYWADA	1333	15		
RAJKOT	805	10	VISAKHAPATNAM	1400	20		
BHOPAL	1000	12	BENGALURU	1600	18		
INDORE	850	17	DHARWAD	1450	17		
GWALIOR	1800	20	T.PURAM	3900	41		
JABALPUR	1000	12	ERNAKULAM	4400	47		
MUMBAI	950	18	KOZHIKODE	3300	37		
NAGPUR	1147	19	PUDUCHERRY	1400	16		
JAIPUR	NR	NR	CHENNAI	1000	14		
JODHPUR	900	12	DINDIGUL	NR	NR		
КОТА	1700	20	THIRUCHIRAPALLI	1400	16		

(Source: State Civil Supplies Dept)

### Disclaimer

The information contained in this document has been compiled by Agriwatch from sources believed to be reliable, such as NHB, Agmarknet, etc. and directly from traders in mandis. However, users of this data are requested to use the information with due caution and crosscheck with other sources. This document is not, and should not be construed as an offer to sell or buy any commodities. This document may not be reproduced, distributed or published without the express consent of SFAC



