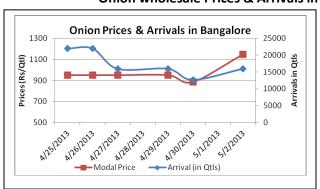
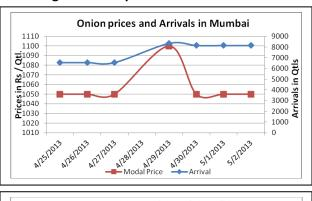
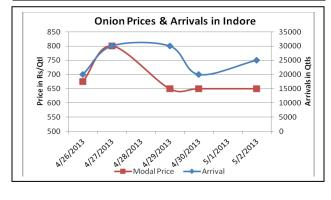
Onion Fundamentals:

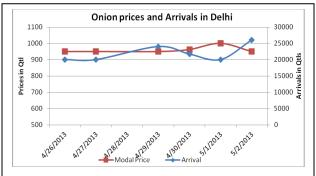
- In Delhi, onion is arriving in market from Rajasthan and Madhya Pradesh which are contributing approximately 50% each to the total arrival.
- In Solapur, prices are continuously increasing from last few days and are trading at Rs 1150/ quintal from Rs 920/ quintal. The reason is continuous decline of arrivals from last few days.
- In Bangalore, onion is arriving in market from local region and Maharashtra region which are contributing approximately 35% and 65% respectively.
- In Bhavnagar (Gujarat), prices of onion have increased by Rs 130/ quintal in last few days as arrivals has decreased by almost 40%.

Onion wholesale Prices & Arrivals in Producing & Consumption Centers









(Source: AGRIWATCH)

Onion Prices & Arrivals in Major Mandis as on 02.5.2013

Mandis	Lasalgaon	Pimpalgaon	Bhavnagar	Mumbai	Indore	Bangalore	Belgaum
Price (Rs/Qtl)	600-903	600-975	975-1100	800-1050	500-800	1200-1300	1000-1100
Arrivals (Qtl)	15000	6250	23000	8150	25000	16000	3200

Onion Prices & Arrivals in Major Mandis as on 01.5.2013

Mandis	Lasalgaon	Pimpalgaon	Bhavnagar	Mumbai	Indore	Bangalore	Belgaum
Price (Rs/Qtl)	Closed	Closed	950-1175	Closed	Closed	Closed	1000-1100
Arrivals (Qtl)	Closed	Closed	16000	Closed	Closed	Closed	3200

(Source: AGRIWATCH)





Onion Prices in major markets – Wholesale vs. Retail as on 2nd May 2013

Centre	Wholesale Prices (Rs/ qtl)	Retail Price (Rs/ kg)	Centre	Wholesale Prices (Rs/ qtl)	Retail Price (Rs/ kg)
NORTH ZONE			EAST ZONE		
CHANDIGARH	700	20	PATNA	1350	15
DELHI	850	18	BHAGALPUR	1300	15
HISAR	2500	27	RANCHI	NR	15
KARNAL	1360	18	BHUBANESHWAR	1250	16
SHIMLA	1600	20	CUTTACK	1200	15
MANDI	1450	16	SAMBALPUR	1100	14
SRINAGAR	NR	25	ROURKELA	1200	16
JAMMU	1280	20	KOLKATA	900	16
AMRITSAR	1100	15	SILIGURI		
LUDHIANA	2000	25	NORTH-EAST ZONE		
BATHINDA	NR	NR	ITANAGAR	2900	35
LUCKNOW	1500	20	GUWAHATI	NR	18
KANPUR	1500	20	SHILLONG	1800	21
VARANASI	2000	22	AIZWAL	NR	35
AGRA	1500	20	DIMAPUR	1700	22
DEHRADUN	1200	18	AGARTALA		
WEST ZONE			SOUTH ZONE		
RAIPUR	1300	15	PORT BLAIR	2600	28
PANAJI	NR	NR	HYDERABAD	1400	16
AHMEDABAD	1250	19	VIJAYWADA	1333	15
RAJKOT	900	11	VISAKHAPATNAM	1400	20
BHOPAL	1000	12	BENGALURU	1600	18
INDORE	825	18	DHARWAD	1450	17
GWALIOR	1800	20	T.PURAM	3900	41
JABALPUR	1000	12	ERNAKULAM	4400	47
MUMBAI	925	16	KOZHIKODE	3300	37
NAGPUR	1160	19	PUDUCHERRY	1400	16
JAIPUR	1100	18	CHENNAI	1200	15
JODHPUR	NR	NR	DINDIGUL	NR	NR
KOTA	1600	17	THIRUCHIRAPALLI	1400	16

(Source: State Civil Supplies Dept)

Disclaimer

The information contained in this document has been compiled by Agriwatch from sources believed to be reliable, such as NHB, Agmarknet, etc. and directly from traders in mandis. However, users of this data are requested to use the information with due caution and crosscheck with other sources. This document is not, and should not be construed as an offer to sell or buy any commodities. This document may not be reproduced, distributed or published without the express consent of SFAC



