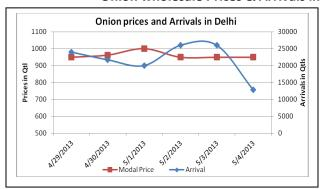
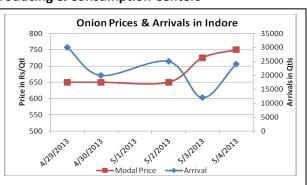
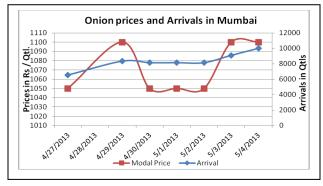
#### **Onion Fundamentals:**

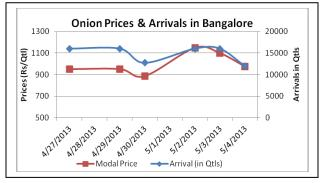
- In Maharashtra, onion prices are likely rule stable around current level of Rs 800/quintal for next couple of days as supply is likely to match demand.
- In Bhavnagar (Gujarat), prices of onion have increased by Rs 130/ quintal in last few days as arrivals has decreased by almost 40%.
- In Delhi, onion is arriving in market from Rajasthan and Madhya Pradesh which are contributing approximately 50% each to the total arrival.
- In Kanpur, onion is arriving in market from Madhya Pradesh only. Price are hovering in the range of Rs 800 to Rs 1000/quintal from last few days and expected to be range bound for next few days.

#### Onion wholesale Prices & Arrivals in Producing & Consumption Centers









(Source: AGRIWATCH)

#### Onion Prices & Arrivals in Major Mandis as on 04.5.2013

omon rices & Arrivals in Major Manais as on 04.5.2015							
Mandis	Lasalgaon	Pimpalgaon	Bhavnagar	Mumbai	Indore	Bangalore	Belgaum
Price (Rs/Qtl)	Closed	Closed	550-1100	800-1100	700-800	700-1250	500-1100
Arrivals (Qtl)	Closed	Closed	21500	10000	24000	11982	5000

### Onion Prices & Arrivals in Major Mandis as on 03.5.2013

Mandis	Lasalgaon	Pimpalgaon	Bhavnagar	Mumbai	Indore	Bangalore	Belgaum
Price (Rs/QtI)	550-990	630-965	950-1100	800-1100	700-750	900-1300	1000-1100
Arrivals (Qtl)	15000	9025	11500	9100	12000	16000	3200

(Source: AGRIWATCH)





# **Market Intelligence System**

# Daily Onion Report 06 May, 2013

Onion Prices in major markets – Wholesale vs. Retail as on 4<sup>th</sup> May 2013

		Retail	III as 011 4 Way 2013			
Centre	Centre Wholesale Prices (Rs/ qtl)		Centre	Wholesale Prices (Rs/ qtl)	Retail Price (Rs/ kg)	
NORTH ZONE			EAST ZONE			
CHANDIGARH	700	20	PATNA	1350	15	
DELHI	850	18	BHAGALPUR	1300	15	
HISAR	2500	27	RANCHI	NR	14	
KARNAL	1360	18	BHUBANESHWAR	1250	16	
SHIMLA	1600	20	CUTTACK	1300	15	
MANDI	NR	NR	SAMBALPUR	1100	14	
SRINAGAR	NR	25	ROURKELA	1200	16	
JAMMU	NR	NR	KOLKATA	900	16	
AMRITSAR	1100	15	SILIGURI			
LUDHIANA	2000	25	NORTH-EAST ZONE			
BATHINDA	NR	NR	ITANAGAR	NR	NR	
LUCKNOW	1600	20	GUWAHATI	NR	18	
KANPUR	1500	20	SHILLONG	1800	21	
VARANASI	2000	22	AIZWAL	NR	NR	
AGRA	1500	20	DIMAPUR	1700	22	
DEHRADUN	1200	18	AGARTALA			
WEST ZONE			SOUTH ZONE			
RAIPUR	1300	15	PORT BLAIR	2600	28	
PANAJI	NR	NR	HYDERABAD	1400	16	
AHMEDABAD	1250	19	VIJAYWADA	1333	15	
RAJKOT	925	11	VISAKHAPATNAM	1467	21	
BHOPAL	1000	12	BENGALURU	1400	16	
INDORE	825	18	DHARWAD	1450	17	
GWALIOR	NR	NR	T.PURAM	3900	41	
JABALPUR	1000	12	ERNAKULAM	4400	47	
MUMBAI	950	18	KOZHIKODE	3300	37	
NAGPUR	1160	19	PUDUCHERRY	1400	16	
JAIPUR	1100	18	CHENNAI	1200	15	
JODHPUR	NR	NR	DINDIGUL	NR	NR	
KOTA	1600	17	THIRUCHIRAPALLI	1400	16	

(Source: State Civil Supplies Dept)

## Disclaimer

The information contained in this document has been compiled by Agriwatch from sources believed to be reliable, such as NHB, Agmarknet, etc. and directly from traders in mandis. However, users of this data are requested to use the information with due caution and crosscheck with other sources. This document is not, and should not be construed as an offer to sell or buy any commodities. This document may not be reproduced, distributed or published without the express consent of SFAC



