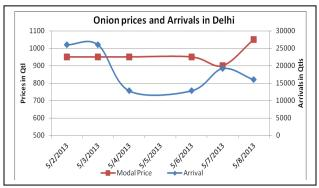
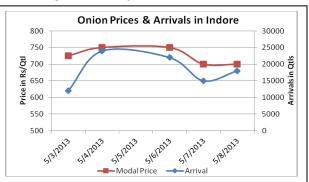
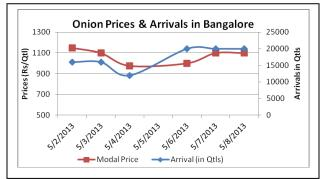
Onion Fundamentals:

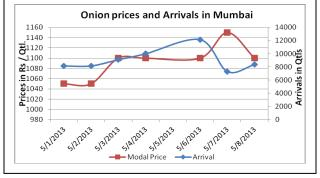
- According to news sources Maharashtra State government has decided to extensively use Satellite
 images for agricultural planning in order to improve farm productivity by giving accurate advisory to the
 farmers.
- In Bangalore, onion is arriving in market from local region and Maharashtra region which are contributing approximately 40% and 60% respectively. Local region onion is mainly arriving in market from Bijapur districts and nearby areas.
- In Kanpur, onion is arriving in market from Madhya Pradesh only. Price are hovering in the range of Rs 800 to Rs 1000/quintal from last few days and expected to be range bound for next few days.
- In Hubli (Karnataka), onion is arriving in market from Maharashtra and Gujarat region and it is expected that prices may increase ahead which are currently trading at Rs 800 to Rs 1250/ quintal.

Onion wholesale Prices & Arrivals in Producing & Consumption Centers









(Source: AGRIWATCH)

Onion Prices & Arrivals in Major Mandis as on 08.5.2013

Mandis	Lasalgaon	Pimpalgaon	Bhavnagar	Mumbai	Indore	Bangalore	Belgaum
Price (Rs/Qtl)	530-1017	600-1062	850-1075	800-1100	600-800	900-1300	600-1200
Arrivals (Qtl)	16250	25000	8500	8350	18000	20000	5000

Onion Prices & Arrivals in Major Mandis as on 07.5.2013

Mandis	Lasalgaon	Pimpalgaon	Bhavnagar	Mumbai	Indore	Bangalore	Belgaum
Price (Rs/Qtl)	541-1019	651-1017	875-1035	800-1150	600-800	900-1300	Closed
Arrivals (Qtl)	7940	13000	9000	7300	15000	20000	Closed

(Source: AGRIWATCH)





Market Intelligence System

Daily Onion Report

09 May, 2013

Onion Prices in major markets – Wholesale vs. Retail as on 8th May 2013

Occusion	Wholesale	Retail		Wholesale	Retail Price (Rs/ kg)	
Centre	Prices (Rs/ qtl)	Price (Rs/ kg)	Centre	Prices (Rs/ qtl)		
NORTH ZONE			EAST ZONE			
CHANDIGARH	700	20	PATNA	NR	NR	
DELHI	813	17	BHAGALPUR	NR	12	
HISAR	2500	27	RANCHI	NR	14	
KARNAL	1320	18	BHUBANESHWAR	1250	16	
SHIMLA	1600	20	CUTTACK	1150	14	
MANDI	1400	16	SAMBALPUR	1100	14	
SRINAGAR	NR	25	ROURKELA	1150	15	
JAMMU	1240	20	KOLKATA	900	16	
AMRITSAR	1100	15	SILIGURI			
LUDHIANA	NR	NR	NORTH-EAST ZONE			
BATHINDA	NR	NR	ITANAGAR	NR	NR	
LUCKNOW	1600	20	GUWAHATI	NR	18	
KANPUR	1500	20	SHILLONG	1800	21	
VARANASI	2000	22	AIZWAL	NR	NR	
AGRA	1600	20	DIMAPUR	NR	NR	
DEHRADUN	1200	18	AGARTALA			
WEST ZONE			SOUTH ZONE			
RAIPUR	1300	15	PORT BLAIR	NR	NR	
PANAJI	NR	NR	HYDERABAD	1600	18	
AHMEDABAD	1250	19	VIJAYWADA	1467	17	
RAJKOT	855	10	VISAKHAPATNAM	1433	21	
BHOPAL	1000	11	BENGALURU	NR	NR	
INDORE	775	15	DHARWAD	NR	NR	
GWALIOR	1800	20	T.PURAM	3900	41	
JABALPUR	1000	12	ERNAKULAM	4400	47	
MUMBAI	975	18	KOZHIKODE	3300	37	
NAGPUR	1187	19	PUDUCHERRY	1300	15	
JAIPUR	1100	18	CHENNAI	1000	15	
JODHPUR	NR	NR	DINDIGUL	NR	NR	
КОТА	1600	18	THIRUCHIRAPALLI	1400	16	

(Source: State Civil Supplies Dept)

Disclaimer

The information contained in this document has been compiled by Agriwatch from sources believed to be reliable, such as NHB, Agmarknet, etc. and directly from traders in mandis. However, users of this data are requested to use the information with due caution and crosscheck with other sources. This document is not, and should not be construed as an offer to sell or buy any commodities. This document may not be reproduced, distributed or published without the express consent of SFAC



