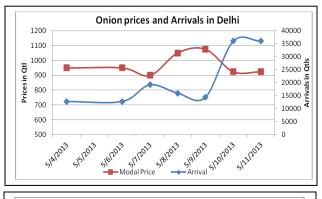
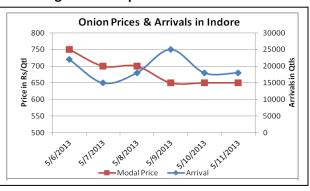
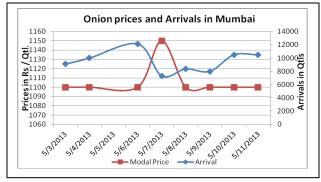
Onion Fundamentals:

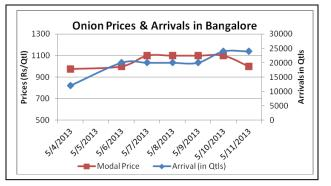
- No major movement was reported on Saturday due to weekend period.
- Lower arrivals were reported in Bhavnagar (Gujarat) region.
- According to news sources Maharashtra State government has decided to extensively use Satellite
 images for agricultural planning in order to improve farm productivity by giving accurate advisory to the
 farmers.
- In Hubli (Karnataka), onion is arriving in market from Maharashtra and Gujarat region and it is expected that prices may increase ahead which are currently trading at Rs 800 to Rs 1250/ quintal.
- In Kanpur, onion is arriving in market from Madhya Pradesh only. Price are hovering in the range of Rs 800 to Rs 900/quintal from last few days and expected to be range bound for next few days.

Onion wholesale Prices & Arrivals in Producing & Consumption Centers









(Source: AGRIWATCH)

Onion Prices & Arrivals in Major Mandis as on 11.05.2013

Mandis	Lasalgaon	Pimpalgaon	Bhavnagar	Mumbai	Indore	Bangalore	Belgaum
Price (Rs/Qtl)	Closed	Closed	825-1000	800-1100	500-800	800-1200	600-1300
Arrivals (Qtl)	Closed	Closed	8500	10500	18000	24000	5000

Onion Prices & Arrivals in Major Mandis as on 10.5.2013

Omon Frices & 741	on thees a fundas in major manais as on 101512013						
Mandis	Lasalgaon	Pimpalgaon	Bhavnagar	Mumbai	Indore	Bangalore	Belgaum
Price (Rs/Qtl)	551-1010	600-1064	900-1040	800-1100	500-800	900-1300	600-1200
Arrivals (Qtl)	20000	32500	7500	10500	18000	24000	25000

(Source: AGRIWATCH)





Onion Prices in major markets – Wholesale vs. Retail as on 10th May 2013

Centre	Wholesale Prices (Rs/ qtl)	Retail Price (Rs/ kg)	Centre	Wholesale Prices (Rs/ qtl)	Retail Price (Rs/ kg)
NORTH ZONE			EAST ZONE		
CHANDIGARH	1000	15	PATNA	1150	13
DELHI	813	16	BHAGALPUR	1000	12
HISAR	2500	27	RANCHI	NR	14
KARNAL	1320	18	BHUBANESHWAR	1250	16
SHIMLA	1600	20	CUTTACK	1150	14
MANDI	1400	16	SAMBALPUR	1100	14
SRINAGAR	NR	NR	ROURKELA	1150	14
JAMMU	1300	20	KOLKATA	900	16
AMRITSAR	1100	15	SILIGURI		
LUDHIANA	1500	20	NORTH-EAST ZONE		
BATHINDA	NR	NR	ITANAGAR	2900	35
LUCKNOW	1600	20	GUWAHATI	NR	NR
KANPUR	1200	15	SHILLONG	NR	NR
VARANASI	2000	22	AIZWAL	NR	30
AGRA	1000	15	DIMAPUR	NR	NR
DEHRADUN	1300	20	AGARTALA		
WEST ZONE			SOUTH ZONE		
RAIPUR	1300	15	PORT BLAIR	2100	24
PANAJI	NR	NR	HYDERABAD	1600	18
AHMEDABAD	1250	19	VIJAYWADA	1333	15
RAJKOT	875	10	VISAKHAPATNAM	1433	21
BHOPAL	1000	11	BENGALURU	1300	15
INDORE	775	15	DHARWAD	1450	17
GWALIOR	1800	20	T.PURAM	3900	41
JABALPUR	1000	12	ERNAKULAM	4700	49
MUMBAI	975	18	KOZHIKODE	3300	37
NAGPUR	1187	19	PUDUCHERRY	1500	17
JAIPUR	1100	18	CHENNAI	1000	15
JODHPUR	1000	12	DINDIGUL	NR	NR
КОТА	NR	NR	THIRUCHIRAPALLI	1400	16

(Source: State Civil Supplies Dept)

Disclaimer

The information contained in this document has been compiled by Agriwatch from sources believed to be reliable, such as NHB, Agmarknet, etc. and directly from traders in mandis. However, users of this data are requested to use the information with due caution and crosscheck with other sources. This document is not, and should not be construed as an offer to sell or buy any commodities. This document may not be reproduced, distributed or published without the express consent of SFAC



