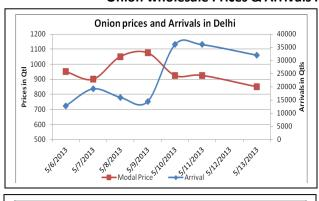
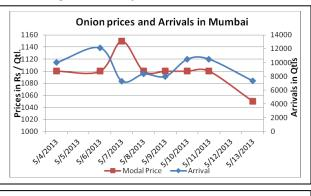
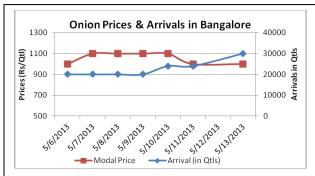
Onion Fundamentals:

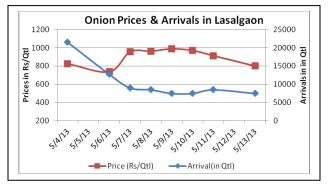
- In Bhavnagar (Gujarat), arrivals have declined by approximately 40% compared to previous week whereas prices are hovering in the range of Rs 850 to Rs 1000/ quintal.
- In Kanpur, onion is arriving in market from Madhya Pradesh only. Price are hovering in the range of Rs 800 to Rs 900/quintal from last few days and expected to be range bound for next few days.
- In Hubli (Karnataka), onion is arriving in market from Maharashtra and Gujarat region and it is expected that prices may increase ahead which are currently trading at Rs 800 to Rs 1250/ quintal.
- In Northern India, maximum retail prices were hovering in Hisar at Rs 2700/ quintal followed by Rs Jammu at Rs 2000/ quintal. Lowest prices were seen in Agra, Kanpur and Chandigarh at Rs 1500/ quintal.

Onion wholesale Prices & Arrivals in Producing & Consumption Centers









(Source: AGRIWATCH)

Onion Prices & Arrivals in Major Mandis as on 13.05.2013

Mandis	Lasalgaon	Pimpalgaon	Bhavnagar	Mumbai	Indore	Bangalore	Belgaum
Price (Rs/Qtl)	470-990	651-977	700-900	800-1050	Closed	800-1200	600-1300
Arrivals (Qtl)	5000	13750	7500	7350	Closed	30000	8000

Onion Prices & Arrivals in Major Mandis as on 11.05.2013

Mandis	Lasalgaon	Pimpalgaon	Bhavnagar	Mumbai	Indore	Bangalore	Belgaum
Price (Rs/QtI)	Closed	Closed	825-1000	800-1100	500-800	800-1200	600-1300
Arrivals (Qtl)	Closed	Closed	8500	10500	18000	24000	5000

(Source: AGRIWATCH)





Market Intelligence System

Daily Onion Report 14 May, 2013

Onion Prices in major markets – Wholesale vs. Retail as on 13th May 2013

Centre	Centre Wholesale Prices (Rs/ qtl)		Centre	Wholesale Prices (Rs/ qtl)	Retail Price (Rs/ kg)
NORTH ZONE			EAST ZONE		
CHANDIGARH	1000	15	PATNA	1150	13
DELHI	813	16	BHAGALPUR	NR	NR
HISAR	2500	27	RANCHI	NR	14
KARNAL	1320	18	BHUBANESHWAR	NR	NR
SHIMLA	1600	20	CUTTACK	NR	NR
MANDI	NR	NR	SAMBALPUR	NR	NR
SRINAGAR	NR	NR	ROURKELA	NR	NR
JAMMU	1300	20	KOLKATA	1000	18
AMRITSAR	1100	15	SILIGURI		
LUDHIANA	NR	NR	NORTH-EAST ZONE		
BATHINDA	NR	NR	ITANAGAR	NR	NR
LUCKNOW	1600	20	GUWAHATI	NR	16
KANPUR	1200	15	SHILLONG	NR	NR
VARANASI	2000	22	AIZWAL	NR	35
AGRA	1000	15	DIMAPUR	1700	22
DEHRADUN	NR	NR	AGARTALA		
WEST ZONE			SOUTH ZONE		
RAIPUR	1300	15	PORT BLAIR	NR	NR
PANAJI	NR	NR	HYDERABAD	1600	18
AHMEDABAD	1250	19	VIJAYWADA	1333	15
RAJKOT	875	10	VISAKHAPATNAM	1433	21
BHOPAL	NR	NR	BENGALURU	NR	NR
INDORE	NR	NR	DHARWAD	NR	NR
GWALIOR	NR	NR	T.PURAM	3900	41
JABALPUR	NR	NR	ERNAKULAM	4700	49
MUMBAI	975	18	KOZHIKODE	3300	37
NAGPUR	1187	19	PUDUCHERRY	1500	18
JAIPUR	1100	18	CHENNAI	1300	16
JODHPUR	1200	15	DINDIGUL	NR	NR
KOTA	1600	18	THIRUCHIRAPALLI	1400	16

(Source: State Civil Supplies Dept)

Disclaimer

The information contained in this document has been compiled by Agriwatch from sources believed to be reliable, such as NHB, Agmarknet, etc. and directly from traders in mandis. However, users of this data are requested to use the information with due caution and crosscheck with other sources. This document is not, and should not be construed as an offer to sell or buy any commodities. This document may not be reproduced, distributed or published without the express consent of SFAC



