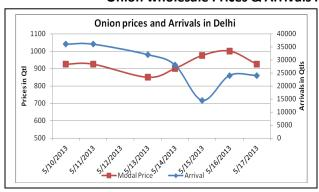
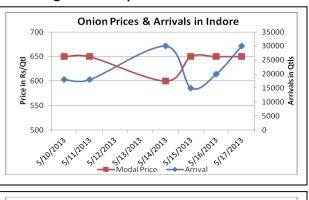
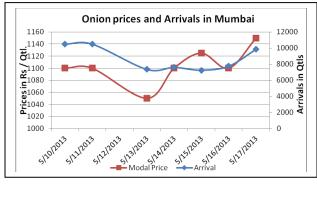
Onion Fundamentals:

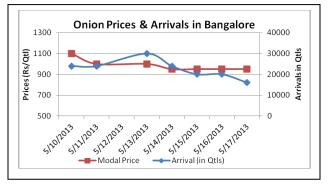
- In Bhavnagar (Gujarat), arrivals have declined by approximately 40% compared to previous week whereas prices are hovering in the range of Rs 850 to Rs 1000/ quintal.
- In Kanpur, onion is arriving in market from Madhya Pradesh only. Price are hovering in the range of Rs 800 to Rs 900/quintal from last few days and expected to be range bound for next few days.
- In Delhi, onion is arriving in market from Rajasthan, M.P., Maharashtra region and Gujarat. Gujarat contribution is very less and expected that it will be available in market for next couple of days.
- In Eastern part of India, maximum retail prices were seen in Bhagalpur and Kolkata at Rs1800/ quintal whereas lowest prices were in Patna at Rs 1300/ quintal.

Onion wholesale Prices & Arrivals in Producing & Consumption Centers









(Source: AGRIWATCH)

Onion Prices & Arrivals in Major Mandis as on 17.05.2013

Mandis	Lasalgaon	Pimpalgaon	Bhavnagar	Mumbai	Indore	Bangalore	Belgaum
Price (Rs/Qtl)	550-981	700-1019	400-1125	800-1150	500-800	800-1100	500-1200
Arrivals (QtI)	17605	10600	7500	9850	30000	16000	4500

Onion Prices & Arrivals in Major Mandis as on 16.05.2013

Mandis	Lasalgaon	Pimpalgaon	Bhavnagar	Mumbai	Indore	Bangalore	Belgaum
Price (Rs/QtI)	504-958	550-926	450-1100	800-1100	500-800	800-1100	500-1200
Arrivals (Qtl)	13750	19375	9000	7750	20000	20000	4500

(Source: AGRIWATCH)





18 May, 2013

Onion Prices in major markets – Wholesale vs. Retail as on 17th May 2013

Centre	Min. Price	Max. Price	Modal Price(Wholesale Price)	Retail Price
AGRA	800	1000	900	1400
AMRITSAR	1000	1250	1150	1500
BANGALORE	1550	1650	1600	1800
BHOPAL	550	650	600	800
CHANDIGARH	875	1125	1000	1500
CHENNAI	1400	1600	1500	2000
DELHI	650	1000	825	1600
DEHRADUN	1250	1300	1258	1800
GANGATOK	1500	2000	1800	1900
HYDERABAD	1000	1500	1300	1800
INDORE	600	850	725	1200
JAIPUR	900	1000	955	1600
JAMMU	1300	1400	1350	1800
KOLKATA	1125	1238	1182	1800
LUCKNOW	900	1100	1000	1500
MUMBAI	800	1150	975	1500
NASIK	850	950	910	1150
PIMPALGAON	875	925	910	1125
RAIPUR	850	950	900	1600
RANCHI	715	805	775	1000
SHIMLA	1300	1500	1400	2000
SRINAGAR	1400	1600	1500	2000
SURAT	800	1000	900	1800
TRIVANDRUM	1600	1800	1700	2300

(Source: NHB, : State Civil Supplies Dept)

Disclaimer

The information contained in this document has been compiled by Agriwatch from sources believed to be reliable, such as NHB, Agmarknet, etc. and directly from traders in mandis. However, users of this data are requested to use the information with due caution and crosscheck with other sources. This document is not, and should not be construed as an offer to sell or buy any commodities. This document may not be reproduced, distributed or published without the express consent of SFAC



