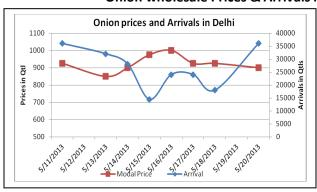
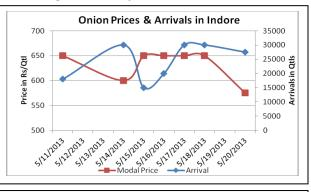
21 May, 2013

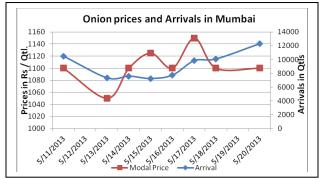
## **Onion Fundamentals:**

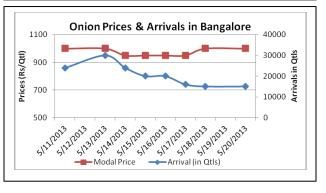
- In Kanpur, onion is arriving in market from Madhya Pradesh only. Price are hovering in the range of Rs 800 to Rs 900/quintal from last few days and expected to be range bound for next few days.
- According to news sources, the State government of West Bengal is planning to supply onion seed at subsidized rates to the farmers so that they can produce onion crop during Kharif season as State currently produces onion during Rabi season only.
- According to International Business Information Services (IBIS) data, in month of April maximum onion was being transferred to Malaysia which is approximately 26,979 MT.
- According to IBIS data approximately 114894 MT is exported through sea and air route. Out of this, approximately 99424 MT of onion was exported from JNPT port and 1613.21 MT from Mundra port to different countries.

# Onion wholesale Prices & Arrivals in Producing & Consumption Centers









(Source: AGRIWATCH)

## Onion Prices & Arrivals in Major Mandis as on 20.05.2013

Mandis	Lasalgaon	Pimpalgaon	Bhavnagar	Mumbai	Indore	Bangalore	Belgaum
Price (Rs/Qtl)	500-990	700-1023	450-1100	800-1100	400-750	800-1200	600-1400
Arrivals (QtI)	9000	15300	16500	12300	27500	15000	10500

#### Onion Prices & Arrivals in Major Mandis as on 18.05.2013

Mandis	Lasalgaon	Pimpalgaon	Bhavnagar	Mumbai	Indore	Bangalore	Belgaum
Price (Rs/Qtl)	Closed	Closed	400-1125	850-1100	500-800	800-1200	600-1400
Arrivals (Qtl)	-	-	7500	10100	30000	15000	10500

(Source: AGRIWATCH)





Onion Prices in major markets – Wholesale vs. Retail as on 20<sup>th</sup> May 2013

Centre	Min. Price	Max. Price	Modal Price (Wholesale Price)	Retail Price
ABOHAR	550	700	625	2000
BHOPAL	600	700	650	800
CHANDIGARH	750	950	850	1500
CHENNAI	1400	1600	1500	2000
DELHI	700	900	800	1600
GANGATOK	1200	1400	1300	1500
GUWAHATI	1380	1460	1420	2000
HYDERABAD	1000	1500	1300	1800
INDORE	600	850	725	1200
JAIPUR	800	900	860	1500
JAMMU	1300	1400	1350	1800
MUMBAI	800	1100	950	1500
NASIK	800	900	860	1100
PATNA	1000	1100	1050	1800
PIMPALGAON	825	875	855	1100
RANCHI	710	800	784	1000
SHIMLA	1500	1700	1600	2000
SRINAGAR	1400	1600	1500	2000
SURAT	800	1000	900	1800

(Source: NHB)

#### Disclaime

The information contained in this document has been compiled by Agriwatch from sources believed to be reliable, such as NHB, Agmarknet, etc. and directly from traders in mandis. However, users of this data are requested to use the information with due caution and crosscheck with other sources. This document is not, and should not be construed as an offer to sell or buy any commodities. This document may not be reproduced, distributed or published without the express consent of SFAC



