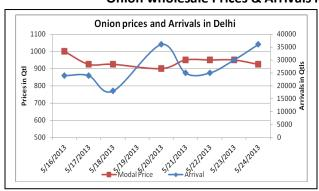
Market Intelligence System

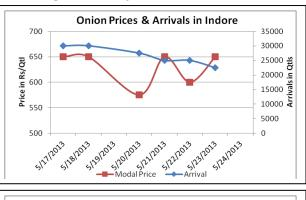
Daily Onion Report 25 May, 2013

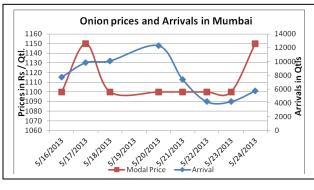
Onion Fundamentals:

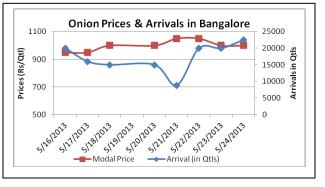
- In Indore, local produced onion is arriving in market and its prices are stable and hovering in the range of Rs 500 to 800/ quintal.
- Across the country maximum retail prices were seen in Shimla and Srinagar at Rs 2000/ quintal followed by Surat and Bangalore at Rs 1800 and Rs 1700/ quintal respectively.
- In Bangalore, onion is arriving in market from local region and Maharashtra region which are contributing approximately 30% and 70% respectively.
- In Delhi prices are hovering in the range of Rs 650 to Rs100/ quintal from last few days. Prices are high this year as compared to previous year and may increase ahead after one month.

Onion wholesale Prices & Arrivals in Producing & Consumption Centers









(Source: AGRIWATCH)

Onion Prices & Arrivals in Major Mandis as on 24.05.2013

Mandis	Lasalgaon	Pimpalgaon	Bhavnagar	Mumbai	Indore	Bangalore	Belgaum
Price (Rs/Qtl)	651-1052	601-1121	450-1010	850-1150	500-800	800-1200	600-1400
Arrivals (Qtl)	5975	20000	14000	5750	20000	22500	6000

Onion Prices & Arrivals in Major Mandis as on 23.05.2013

Mandis	Lasalgaon	Pimpalgaon	Bhavnagar	Mumbai	Indore	Bangalore	Belgaum
Price (Rs/QtI)	600-1010	600-1058	400-1200	800-1100	500-800	800-1200	600-1400
Arrivals (Qtl)	5775	12175	11000	4200	22500	20000	6000

(Source: AGRIWATCH)





25 May, 2013

Onion Prices in major markets - Wholesale vs. Retail as on 24th May 2013

Centre Name	Min Price	Max Price	Modal Price	Retail Price
BANGALORE	1100	1300	1200	1700
CHANDIGARH	850	950	900	1300
CHENNAI	1300	1500	1400	2000
DELHI	650	1200	900	1600
DEHRADUN	1040	1200	1150	1500
GUWAHATI	1400	1500	1450	2200
HYDERABAD	1200	1500	1300	1800
INDORE	500	800	725	1200
JAIPUR	900	1000	960	1600
JAMMU	1200	1400	1300	1600
LUCKNOW	900	1000	950	1400
NASIK	800	900	860	1100
PATNA	1000	1100	1050	1600
PIMPALGAON	850	900	880	1050
PUNE	1200	1400	1300	1600
RAIPUR	800	900	855	1500
RANCHI	700	800	750	1200
SHIMLA	1600	1800	1700	2000
SRINAGAR	1550	1650	1600	2000
TRIVANDRUM	1450	1650	1550	2400

(Source: NHB)

Disclaimer

The information contained in this document has been compiled by Agriwatch from sources believed to be reliable, such as NHB, Agmarknet, etc. and directly from traders in mandis. However, users of this data are requested to use the information with due caution and crosscheck with other sources. This document is not, and should not be construed as an offer to sell or buy any commodities. This document may not be reproduced, distributed or published without the express consent of SFAC



