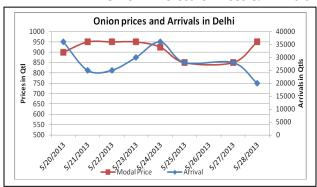
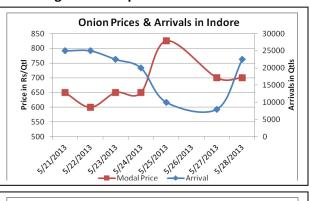
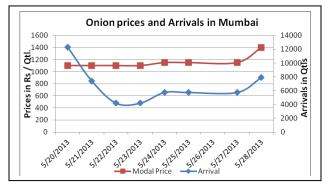
Onion Fundamentals:

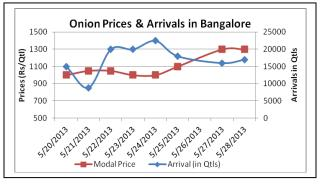
- According to trade sources in Nashik, arrivals are low and prices are high but ahead they are expecting as
 a glut may occur due to release of stored onion in market which may lead to lower prices.
- In Bhavnagar (Gujarat), prices are hovering in the range of Rs 450 to 1050/ quintal and arrivals have declined from last few days.
- In Lasalgaon, modal prices have increased to Rs 964/ quintal from Rs 750/ quintal in last 4-5 days. Reason for increase in prices is due to decline in crop supply.
- Across the country in most of the markets, prices of onion has increased amid lower arrivals as prices in benchmark market like Lasalgaon and Solapur markets. Prices have increased in a range of 10-15% in last few days.

Onion wholesale Prices & Arrivals in Producing & Consumption Centers









(Source: AGRIWATCH)

Onion Prices & Arrivals in Major Mandis as on 28.05.2013

Mandis	Lasalgaon	Pimpalgaon	Bhavnagar	Mumbai	Indore	Bangalore	Belgaum
Price (Rs/Qtl)	700-1251	670-1260	450-1025	1000- 1400	500-900	1000-1600	Closed
Arrivals (QtI)	6250	11125	5750	7900	22500	17000	Closed

Onion Prices & Arrivals in Major Mandis as on 27.05.2013

Mandis	Lasalgaon	Pimpalgaon	Bhavnagar	Mumbai	Indore	Bangalore	Belgaum
Price (Rs/Qtl)	701-1227	651-1344	450-1050	850-1150	500-900	1000-1600	750-1500
Arrivals (Qtl)	10100	22600	8500	5750	8000	16000	4000

(Source: AGRIWATCH)





29 May, 2013

Onion Prices in major markets - Wholesale vs. Retail as on 28th May 2013

Centre Name	Min. Price	Max. Price	Modal Price	Retail Price
BANGALORE	1400	1600	1500	2000
BARAUT	1300	1400	1350	1700
BHUBANESHWAR	1100	1300	1200	1700
CHENNAI	1400	1600	1500	2000
DELHI	700	1200	800	1600
GANGATOK	1200	1400	1300	1500
GUWAHATI	1450	1550	1500	2200
HYDERABAD	1200	1500	1300	1800
INDORE	500	900	725	1200
JAMMU	1200	1300	1250	1600
LUCKNOW	800	900	850	1250
NAGPUR	800	900	850	1500
NASIK	1100	1200	1160	1400
PATNA	1000	1100	1050	1600
PIMPALGAON	1100	1300	1210	1500
RAIPUR	800	1000	900	1600
RANCHI	750	900	800	1200
SHIMLA	1600	1800	1700	2000
SRINAGAR	1450	1550	1500	2000
SURAT	800	1000	900	1500

(Source: NHB)

Disclaimer

The information contained in this document has been compiled by Agriwatch from sources believed to be reliable, such as NHB, Agmarknet, etc. and directly from traders in mandis. However, users of this data are requested to use the information with due caution and crosscheck with other sources. This document is not, and should not be construed as an offer to sell or buy any commodities. This document may not be reproduced, distributed or published without the express consent of SFAC



