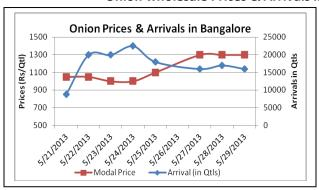
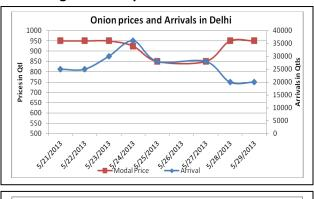
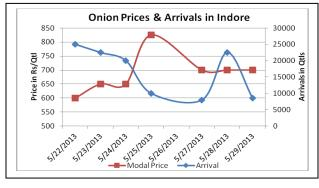
## **Onion Fundamentals:**

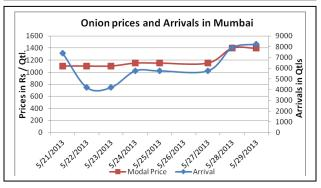
- In Indore, prices are irrespective of the arrivals which are currently hovering in the range of Rs 500 to Rs 900/ quintal. The reason is locally produced onion is arriving in market so prices are low and range bounded as compared to other markets.
- In Lasalgaon, modal prices have increased to Rs 975/ quintal from Rs 781/ quintal in last few days amid lower arrivals as farmers have stocked onion in expectation of high prices in coming days.
- In Bhavnagar (Gujarat), prices are hovering in the range of Rs 450 to 1050/ quintal and arrivals have declined from last few days.
- In Delhi, onion is arriving in market from M.P and Rajasthan. Prices are hovering in the range of Rs 700 to Rs 1200/ quintal and maximum prices are being fetched by M.P region onion.

## Onion wholesale Prices & Arrivals in Producing & Consumption Centers









(Source: AGRIWATCH)

# Onion Prices & Arrivals in Major Mandis as on 29.05.2013

Mandis	Lasalgaon	Pimpalgaon	Bhavnagar	Mumbai	Indore	Bangalore	Belgaum
Price (Rs/Qtl)	651-1247	750-1299	550-1125	1000-1400	500-900	1000-1600	800-1600
Arrivals (Qtl)	7525	17250	2400	8250	8500	16000	3500

# Onion Prices & Arrivals in Major Mandis as on 28.05.2013

Mandis	Lasalgaon	Pimpalgaon	Bhavnagar	Mumbai	Indore	Bangalore	Belgaum
Price (Rs/Qtl)	700-1251	670-1260	450-1025	1000- 1400	500-900	1000-1600	Closed
Arrivals (QtI)	6250	11125	5750	7900	22500	17000	Closed

(Source: AGRIWATCH)





30 May, 2013

# Onion Prices in major markets - Wholesale vs. Retail as on 29th May 2013

Centre Name	Min. Price	Max. Price	Modal Price	Retail Price
AGRA	600	800	700	1400
CHENNAI	1400	1600	1500	2000
DEHRADUN	1150	1270	1250	1600
DELHI	800	1000	900	1800
GANGATOK	1200	1400	1300	1500
GUWAHATI	1450	1550	1500	2200
HYDERABAD	800	1300	1000	1800
INDORE	500	900	725	1200
JAIPUR	900	1000	960	1600
JAMMU	1200	1300	1250	1600
LUCKNOW	800	950	875	1200
NASIK	1000	1200	1110	1400
PATNA	1000	1100	1050	1600
PIMPALGAON	1150	1250	1210	1450
RANCHI	770	950	850	1000
SHIMLA	1700	1800	1750	2000
SRINAGAR	1400	1600	1500	2000

(Source: NHB)

#### Disclaimer

The information contained in this document has been compiled by Agriwatch from sources believed to be reliable, such as NHB, Agmarknet, etc. and directly from traders in mandis. However, users of this data are requested to use the information with due caution and crosscheck with other sources. This document is not, and should not be construed as an offer to sell or buy any commodities. This document may not be reproduced, distributed or published without the express consent of SFAC



