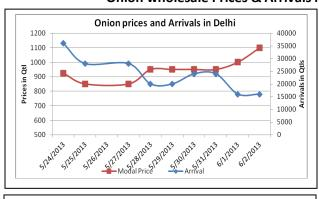
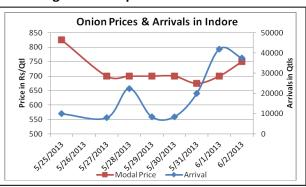
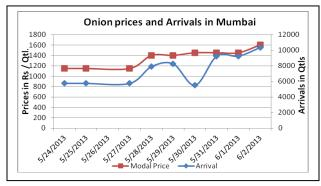
Onion Fundamentals:

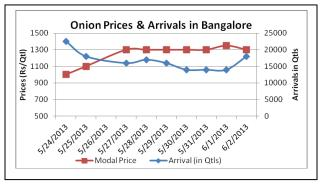
- All India onion cumulative arrivals in month of May were down by approximately 17% as compared to previous year at the same time.
- In Nashik, modal prices have increased to Rs 1100/ quintal from Rs 950/ quintal because of lower arrivals from nearby regions as farmers/traders are stocking onion to fetch high prices in future.
- In Lasalgaon, modal prices have increased to Rs 975/ quintal from Rs 781/ quintal in last few days amid lower arrivals as farmers have stocked onion in expectation of high prices in coming days.
- In Bhavnagar (Gujarat), prices are hovering in the range of Rs 450 to 1050/ quintal and arrivals have declined from last few days.

Onion wholesale Prices & Arrivals in Producing & Consumption Centers









(Source: AGRIWATCH)

Onion Prices & Arrivals in Major Mandis as on 3.06.2013

Mandis	Lasalgaon	Pimpalgaon	Bhavnagar	Mumbai	Indore	Bangalore	Belgaum
Price (Rs/Qtl)	750-1390	805-1485	550-1175	1100-1600	500-1000	1000-1600	800-1700
Arrivals (Qtl)	8750	10000	9500	10350	37500	18000	4500

Onion Prices & Arrivals in Major Mandis as on 1.06.2013

Mandis	Lasalgaon	Pimpalgaon	Bhavnagar	Mumbai	Indore	Bangalore	Belgaum
Price (Rs/QtI)	Closed	Closed	700-1180	1050-1450	500-900	1000-1700	800-1700
Arrivals (Qtl)	-	-	3500	9250	42000	14000	4500

(Source: AGRIWATCH)

Onion Prices in major markets – Wholesale vs. Retail as on 3rd June 2013



Small Farmers' Agribusiness Consortium



4 June, 2013

Centre Name	Min. Price (Rs/Qtl)	Max. Price (Rs/Qtl)	Modal Price (Rs/Qtl)	Retail Price (Rs/Qtl)
AGRA	700	900	800	2000
AHMEDABAD	500	1000	750	1400
BANGALORE	1000	1600	1300	1500
BARAUT	1200	1300	1250	1700
CHENNAI	1400	1600	1500	2200
DELHI	800	1062	935	1800
GANGATOK	1200	1400	1300	1600
GUWAHATI	1300	1400	1350	2000
HYDERABAD	900	1300	1000	1800
INDORE	500	1000	725	1200
JAIPUR	900	1000	960	1600
JAMMU	1200	1300	1250	1600
LUCKNOW	850	1000	930	1200
NASIK	1050	1150	1110	1350
PATNA	1000	1200	1100	1600
PIMPALGAON	1075	1125	1110	1325
PUNE	1000	1400	1200	1600
RANCHI	900	1150	1050	1400
SHIMLA	1500	1700	1600	2000
SRINAGAR	1400	1540	1460	2000
SURAT	1000	1200	1100	2000

(Source: State Civil Supplies Dept)

Disclaimer

The information contained in this document has been compiled by Agriwatch from sources believed to be reliable, such as NHB, Agmarknet, etc. and directly from traders in mandis. However, users of this data are requested to use the information with due caution and crosscheck with other sources. This document is not, and should not be construed as an offer to sell or buy any commodities. This document may not be reproduced, distributed or published without the express consent of SFAC



