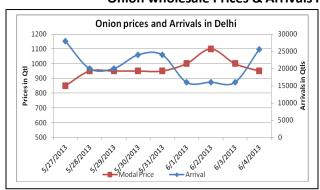
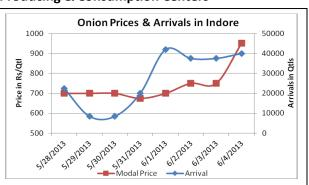
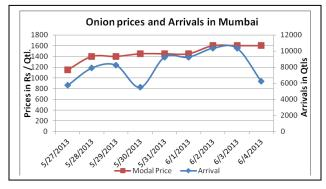
Onion Fundamentals:

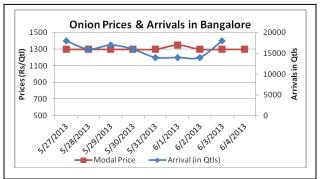
- In Nashik, modal prices have increased to Rs 1100/ quintal from Rs 950/ quintal because of lower arrivals from nearby regions as farmers/traders are stocking onion to fetch high prices in future.
- In Lasalgaon, prices have Increased to a level of Rs 1118/ quintal from a level of Rs 990 in last few days as of higher demand as arrival are low in market and demand is high.
- In Nashik, Prices have reached to Rs 1400/ quintal from a level of Rs 1100/ quintal in last 2-3 days. Prices are continuously increasing because of higher demand.
- **In Bhavnagar**, onion arrivals have decreased by approximately 75-80% compared to previous week. According to trade sources, onion may be available in market for next couple of days.

Onion wholesale Prices & Arrivals in Producing & Consumption Centers









(Source: AGRIWATCH)

Onion Prices & Arrivals in Major Mandis as on 4.06.2013

Mandis	Lasalgaon	Pimpalgaon	Bhavnagar	Mumbai	Indore	Bangalore	Belgaum
Price (Rs/Qtl)	800-1437	700-1450	600-1230	1200-1600	900-1000	1000-1600	Closed
Arrivals (QtI)	8825	14900	1750	6250	40000	20000	Closed

Onion Prices & Arrivals in Major Mandis as on 3.06.2013

Mandis		Lasalgaon	Pimpalgaon	Bhavnagar	Mumbai	Indore	Bangalore	Belgaum
Price (Rs/C	Qtl)	750-1390	805-1485	550-1175	1100-1600	500-1000	1000-1600	800-1700
Arrivals (C	(tl)	8750	10000	9500	10350	37500	18000	4500

(Source: AGRIWATCH)





Market Intelligence System

Daily Onion Report

5 June, 2013

Onion Prices in major markets – Wholesale vs. Retail as on 4th June 2013

Centre Name	Min Price	Max Price	Modal Price	Retail Price
AGRA	600	800	700	2000
AHMEDABAD	600	900	750	1400
AMRITSAR	775	950	825	1500
BANGALORE	1500	1700	1600	2200
BARAUT	1300	1400	1350	1700
BHUBANESHWAR	1500	1700	1600	2200
CHANDIGARH	750	900	825	1200
CHENNAI	1500	1700	1600	2200
DELHI	700	1200	813	1700
GANGATOK	1200	1400	1300	1600
GUWAHATI	1200	1400	1300	2000
INDORE	900	1000	NA	NA
JAIPUR	850	950	905	1500
JAMMU	1200	1300	1250	1600
LUCKNOW	800	1000	900	1100
PATNA	1000	1200	1100	1600
PUNE	1100	1400	1300	1600
RAIPUR	1000	1200	1100	1600
RANCHI	1000	1200	1175	1400
SHIMLA	1600	1700	1650	2000
SRINAGAR	1400	1500	1450	2000
SURAT	1000	1200	1100	2000
TRIVANDRUM	1800	2000	1900	2700

(Source: State Civil Supplies Dept)

Disclaimer

The information contained in this document has been compiled by Agriwatch from sources believed to be reliable, such as NHB, Agmarknet, etc. and directly from traders in mandis. However, users of this data are requested to use the information with due caution and crosscheck with other sources. This document is not, and should not be construed as an offer to sell or buy any commodities. This document may not be reproduced, distributed or published without the express consent of SFAC



