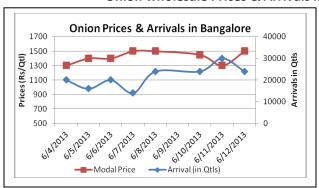
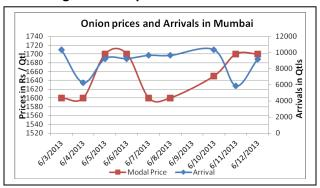
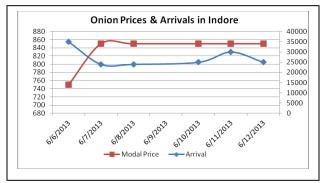
Onion Fundamentals:

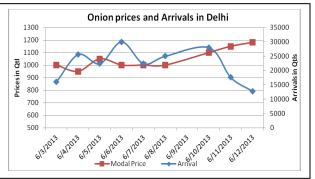
- All India onion cumulative arrivals in 1st week of June were down by approximately 25% as compared to previous year at the same time.
- In Delhi, onion is arriving in market from Rajasthan (Ajmer and Sikar), M.P (Sagar, Khandwa) and few parts of Haryana. Indore region onion is able to fetch Rs 1100 to Rs 1500/ quintal.
- In Yeola, arrivals have declined as of monsoon rains because of which prices of good quality o f onion has increased to a level of Rs 1100/ quintal from Rs 1000/ quintal in last few days.
- In Pimpalgaon, arrivals have decreased by approximately 30% in last one week which has resulted increase in onion prices by 10% and hovering in the range of Rs 800 to Rs 1500/ quintal.

Onion wholesale Prices & Arrivals in Producing & Consumption Centers









(Source: AGRIWATCH)

Onion Prices & Arrivals in Major Mandis as on 12.06.2013

ement interes a familiar in major manais as en 2200222							
Mandis	Lasalgaon	Pimpalgaon	Bhavnagar	Mumbai	Indore	Bangalore	Belgaum
Price (Rs/Qtl)	701-1470	811-1504	850-1350	1200-1700	500-1200	1200-1800	1200-1800
Arrivals (Qtl)	6000	10000	200	9200	25000	24000	3000

Onion Prices & Arrivals in Major Mandis as on 11.06.2013

Mandis	Lasalgaon	Pimpalgaon	Bhavnagar	Mumbai	Indore	Bangalore	Belgaum
Price (Rs/Qtl)	751-1414	706-1460	650-1300	1200-1700	500-1200	1000-1600	Closed
Arrivals (Qtl)	8450	7625	250	5850	30000	30000	Closed

(Source: AGRIWATCH)





Market Intelligence System

Daily Onion Report

13 June, 2013

Onion Prices in major markets – Wholesale vs. Retail as on 12th June 2013

Centre	Min. Price	Max. Price	Modal Price	Retail Price
ABOHAR	725	900	810	2000
AGRA	700	900	800	2000
BANGALORE	1200	1800	1600	2200
BHUBANESHWAR	1650	1750	1700	2000
CHANDIGARH	1000	1250	1125	1500
CHENNAI	1800	2000	1900	2400
DEHRADUN	1200	1270	1250	2000
DELHI	800	1450	1125	1800
GANGATOK	1200	1600	1400	1500
GUWAHATI	1200	1500	1350	2000
HYDERABAD	1000	1400	1200	1800
INDORE	500	1200	750	1200
JAIPUR	800	900	860	1400
JAMMU	1000	1200	1100	1600
KOLKATA	1350	1550	1450	2100
LASALGAON	1300	1400	1360	1600
LUCKNOW	1100	1300	1200	1600
MUMBAI	1200	1700	1500	2000
NASIK	1250	1450	1350	1650
PATNA	1100	1300	1200	1700
PIMPALGAON	1200	1400	1310	1600
PUNE	1300	1500	1400	2000
RANCHI	1100	1200	1150	1500
SHIMLA	1600	1700	1650	2000
SRINAGAR	1500	1600	1550	2000
SURAT	1500	1600	1550	2500

(Source: State Civil Supplies Dept)

Disclaimer

The information contained in this document has been compiled by Agriwatch from sources believed to be reliable, such as NHB, Agmarknet, etc. and directly from traders in mandis. However, users of this data are requested to use the information with due caution and crosscheck with other sources. This document is not, and should not be construed as an offer to sell or buy any commodities. This document may not be reproduced, distributed or published without the express consent of SFAC



